Eastern Cape: Buffalo City(BUF) - Investment Monitoring for 3rd Quarter ended 31 March 2021

Muni Investment Investment No Ref No	Date	Planned End Date	Investment Term Term Number Unit	Commission Commission Paid Recipient	Committed	Capital Guarantee Investment Type	Investment Group	Investment Institution	Type of Interest	Timing of Interest Payment	Interest Rate per Annum	Interest Accrued this Qrt	Balance at Begin of Qrt	Partial/Premature Withdrawal this Qrt	Investment Top Up this Qrt	Balance at End of Qrt
03/781532939	9/															
1 000141	12/8/2020	3/1/2021	3 Months	.00 N/A	Not Committed	Y Deposits - Bank	Banks	NEDBANK	Fixed	Quarterly	4.00	413 790	62 312 190	-62 725 980		
2 2079539795	12/8/2020	3/1/2021	3 Months	.00 N/A	Not Committed	Y Deposits - Bank	Banks	ABSA	Fixed	Quarterly	4.00	307 842	51 040 229	-51 348 071		
3 GBS0XU0011	10/27/2020	1/7/2021	2 Months	.00 N/A	Not Committed	Y Deposits - Bank	Banks	RMB	Fixed	Quarterly	3.00	51 656	97 530 114	-97 581 770		
4 GBS1NM000	1/22/202	4/20/2021	3 Months	.00 N/A	Not Committed	Y Deposits - Bank	Banks	RMB	Fixed	Quarterly	4.00	654 867			97 581 770	98 236 637
03/781532939	9/															
5 000142	3/23/202	6/15/2021	3 Months	.00 N/A	Not Committed	Y Deposits - Bank	Banks	NEDBANK	Fixed	Quarterly	4.00	52 164			51 348 071	51 400 235
6 2079708964	3/23/202	6/15/2021	3 Months	.00 N/A	Not Committed	Y Deposits - Bank	Banks	ABSA	Fixed	Quarterly	4.00	149 511			62 725 980	62 875 491

Eastern Cape: Nelson Mandela Bay(NMA) - Investment Monitoring for 3rd Quarter ended 31 March 2021

										-			2.1	D. (110)	in the second	
Muni Investment Investment	Start	Planned	Investment Term Term	Commission Commission	Capital			Investment	Type of	Timing of Interest	Interest Rate	Interest Accrued	Balance at Begin	Partial/Premature Withdrawal	Investment Top Up	Balance at End
No Ref No	Date	End Date	Number Unit	Paid Recipient		e Investment Type	Investment Group	Institution	Interest	Payment	per Annum	this Qrt	of Qrt	this Qrt	this Qrt	of Qrt
1 133126635		3/16/2021	3 Months	0 00.	Legally Committed Y	Deposits - Bank	Banks	ABSA	Fixed	Annually	3.51	685 171	95 000 000			95 685 171
2 133371503 3 123514645	12/18/2020 4/3/2020		3 Months 12 Months	0 00.	Legally Committed Y Legally Committed Y	Deposits - Bank Deposits - Bank	Banks Banks	ABSA ABSA	Fixed	Annually	3.60 6.30	566 137 1 941 781	70 000 000 125 000 000			70 566 137 126 941 781
4 133371705	4/3/2020	4/1/2021	4 Months	.00 0	Legally Committed Y	Deposits - Bank	Banks	ABSA	Fixed	Annually Annually	3.63	716 055	80 000 000			80 716 055
5 133372146	12/18/2020		4 Months	0 00.	Legally Committed Y	Deposits - Bank	Banks	ABSA	Fixed	Annually	3.65	315 000	35 000 000			35 315 000
6 133548471	12/23/2020	4/21/2021	4 Months	.00 0	Legally Committed Y	Deposits - Bank	Banks	ABSA	Fixed	Annually	3.65	315 000	35 000 000			35 315 000
7 133548677	12/23/2020		5 Months	0 00.	Legally Committed Y	Deposits - Bank	Banks	ABSA	Fixed	Annually	3.70	593 014	65 000 000			65 593 014
8 134104185	1/12/2021	5/21/2021	4 Months	0 00.	Legally Committed Y	Deposits - Bank	Banks	ABSA	Fixed	Annually	3.71	594 616	75 000 000			75 594 616
9 134104340 10 134761052	1/12/2021	6/17/2021	5 Months 5 Months	0 00.0	Legally Committee Y	Deposits - Bank	Banks	ABSA	Fixed Fixed	Annually	3.81 3.80	162 838 381 041	20 000 000 60 000 000			20 162 838 60 381 041
11 135873758	2/26/2021	6/23/2021	4 Months	.00 0	Legally Committed Y Legally Committed Y	Deposits - Bank Deposits - Bank	Banks	ABSA	Fixed	Annually Annually	3.80	234 164	70 000 000			70 234 164
12 135874097	2/26/2021		5 Months	0 00.	Legally Committed Y	Deposits - Bank	Banks	ABSA	Fixed	Annually	3.85	382 890	110 000 000			110 382 890
13 136479306	3/12/2021		4 Months	.00 0	Legally Committed Y	Deposits - Bank	Banks	ABSA	Fixed	Annually	3.78	29 515	15 000 000			15 029 515
14 136479554	3/12/2021	7/21/2021	4 Months	0 00.	Legally Committed Y	Deposits - Bank	Banks	ABSA	Fixed	Annually	3.80	178 027	90 000 000			90 178 027
15 136480123 16 137147120	3/12/2021 3/30/2021	8/18/2021 8/18/2021	5 Months 5 Months	.00 0	Legally Committed Y	Deposits - Bank Deposits - Bank	Banks Banks	ABSA ABSA	Fixed	Annually Annually	3.90 3.88	71 055 10 630	35 000 000			35 071 055 100 010 630
16 13/14/120	3/30/2021 12/11/2020		3 Months	.00 0	Legally Committed Y Legally Committed Y	Deposits - Bank Deposits - Bank	Banks	RMB	Fixed	Annually Annually	3.88	681 267	95 000 000			95 681 267
18 285004/0	12/18/2020		3 Months	.00 0	Legally Committed Y	Deposits - Bank	Banks	RMB	Fixed	Annually	3.56	559 847	70 000 000			70 559 847
19 280519/0	4/3/2020	4/6/2021	1 Years	.00 0	Legally Committed Y	Deposits - Bank	Banks	RMB	Fixed	Annually	6.35	1 957 192	125 000 000			126 957 192
20 285006/0	12/18/2020	4/16/2021	4 Months	0 00.	Legally Committed Y	Deposits - Bank	Banks	RMB	Fixed	Annually	3.76	741 699	80 000 000			80 741 699
21 285008/0	12/18/2020	4/21/2021	4 Months	0 00.	Legally Committed Y	Deposits - Bank	Banks	RMB	Fixed	Annually	3.80	327 945	35 000 000			35 327 945
22 285066/1 23 285068/1	12/23/2020 12/23/2020	4/21/2021 5/17/2021	4 Months 5 Months	.00 0	Legally Committed Y Legally Committed Y	Deposits - Bank Deposits - Bank	Banks Banks	RMB RMB	Fixed	Annually Annually	3.72 3.77	321 041 604 233	35 000 000 65 000 000			35 321 041 65 604 233
24 285304/1	1/12/2020	5/21/2021	4 Months	.00 0	Legally Committed Y	Deposits - Bank	Banks	RMB	Fixed	Annually	3.74	599 425	75 000 000			75 599 425
25 285306/1	1/12/2021	6/17/2021	5 Months	0 00.	Legally Committed Y	Deposits - Bank	Banks	RMB	Fixed	Annually	3.78	161 556	20 000 000			20 161 556
26 285588/0	1/29/2021	6/17/2021	5 Months	.00 0	Legally Committed Y	Deposits - Bank	Banks	RMB	Fixed	Annually	3.84	384 551	60 000 000			60 384 551
27 286100/0	2/26/2021		4 Months	0 00.	Legally Committed Y	Deposits - Bank	Banks	RMB	Fixed	Annually	3.87	244 923	70 000 000			70 244 923
28 286102/0 29 286440/0	2/26/2021 3/12/2021	7/19/2021 7/19/2021	5 Months 4 Months	0 00.	Legally Committed Y	Deposits - Bank	Banks Banks	RMB RMB	Fixed Fixed	Annually Annually	3.90 3.89	387 863 30 374	110 000 000			110 387 863
30 286442/0	3/12/2021	7/21/2021	4 Months	.00 0	Legally Committed Y Legally Committed Y	Deposits - Bank Deposits - Bank	Banks	RMB	Fixed	Annually	3.90	182 712	90 000 000			15 030 374 90 182 712
31 286444/0	3/12/2021		5 Months	.00 0	Legally Committed Y	Deposits - Bank	Banks	RMB	Fixed	Annually	3.94	71 784	35 000 000			35 071 784
32 286716/0	3/30/2021	8/18/2021	5 Months	.00 0	Legally Committed Y	Deposits - Bank	Banks	RMB	Fixed	Annually	3.92	10 740	100 000 000			100 010 740
03/78817093 33 9/000580	12/11/2020	3/16/2021	3 Months	.00 0	Longitu Committed V	Deposits - Bank	Banks	NEDBANK	Fixed	Annually	3.60	147 945	20 000 000			20 147 945
03/78817093		3/16/2021	3 Months	0.00	Legally Committed Y	Deposits - Barik	Danks	NEUDAINK	Pixed	Annually	3.00	147 945	20 000 000			20 147 945
34 9/000582	12/18/2020	3/23/2021	3 Months	.00 0	Legally Committed Y	Deposits - Bank	Banks	NEDBANK	Fixed	Annually	3.65	574 000	70 000 000			70 574 000
03/78817093 35 9/000560	4/3/2020	4/1/2021	12 Months	.00 0	Longitu Committed V	Deposits - Bank	Banks	NEDBANK	Fixed	Annually	6.30	1 941 781	125 000 000			126 941 781
03/78817093		4/1/2021	12 Months	0.00	Legally Committed Y	Deposits - Barik	Danks	NEUDAINK	Pixed	Annually	0.30	1941701	125 000 000			120 941 701
36 9/000583	12/18/2020	4/16/2021	4 Months	0 00.	Legally Committed Y	Deposits - Bank	Banks	NEDBANK	Fixed	Annually	3.75	739 726	80 000 000			80 739 726
03/78817093 37 9/000584		4/21/2021	4 Months	.00 0	Legally Committed Y	Deposits - Bank	Banks	NEDBANK	Fixed	Annually	3.78	326 219	35 000 000			35 326 219
03/78817093		4/21/2021	4 Monais	.00 0	Legally committee 1	Deposits - Darik	Daliks	NEDDMIN	Fixed	Printidality	3.70	320 218	33 000 000			35 320 2 18
38 9/000585		4/21/2021	4 Months	0 00.	Legally Committed Y	Deposits - Bank	Banks	NEDBANK	Fixed	Annually	3.77	325 356	35 000 000			35 325 356
03/78817093 39 9/000586		5/17/2021	5 Months	.00 0	Legally Committed Y	Deposits - Bank	Banks	NEDBANK	Fixed	Annually	3.85	617 055	65 000 000			65 617 055
03/78817093		0/11/2021	0 months		Logary communes 1	Deposito - Darie	Dumb	The Department	T MOS	/ undury	0.00	017 000	00 000 000			00 011 000
40 9/000587		5/21/2021	4 Months	0 00.	Legally Committed Y	Deposits - Bank	Banks	NEDBANK	Fixed	Annually	3.75	601 027	75 000 000			75 601 027
03/78817093 41 9/000588		6/17/2021	5 Months	00.0	Legally Committed Y	Deposits - Bank	Banks	NEDBANK	Fixed	Annually	3.80	162 411	20,000,000			20 162 411
03/78817093	15									<i>.</i>						
42 9/000589	1/29/2021	6/17/2021	5 Months	0 00.	Legally Committed Y	Deposits - Bank	Banks	NEDBANK	Fixed	Annually	3.85	386 055	60 000 000			60 386 055
03/78817093 43 9/000590		6/23/2021	4 Months	.00 0	Legally Committed Y	Deposits - Bank	Banks	NEDBANK	Fixed	Annually	3.75	237 329	70 000 000			70 237 329
03/78817093	15					a spoons - bunk				, and any						
44 9/000591		7/19/2021	5 Months	0 00.	Legally Committed Y	Deposits - Bank	Banks	NEDBANK	Fixed	Annually	3.85	382 890	110 000 000			110 382 890
03/78817093 45 9/000593		7/19/2021	4 Months	.00 0	Legally Committed Y	Deposits - Bank	Banks	NEDBANK	Fixed	Annually	3.85	30 062	15 000 000			15 030 062
03/78817093	15															
46 9/000592 03/78817093		7/21/2021	4 Months	0 00.	Legally Committed Y	Deposits - Bank	Banks	NEDBANK	Fixed	Annually	3.86	70 326	35 000 000			35 070 326
47 9/000594	3/30/2021	8/18/2021	5 Months	.00 0	Legally Committed Y	Deposits - Bank	Banks	NEDBANK	Fixed	Annually	3.98	10 904	100 000 000			100 010 904
48 546838	12/11/2020	3/16/2021	3 Months	.00 0	Legally Committed Y	Deposits - Bank	Banks	Standard Bank	Fixed	Annually	3.67	527 877	70 000 000			70 527 877
49 546845	12/18/2020		3 Months	.00 0	Legally Committed Y	Deposits - Bank	Banks	Standard Bank	Fixed	Annually	3.74	588 153	70 000 000			70 588 153
50 540561	4/3/2020	4/1/2021	12 Months	.00 0	Legally Committed Y	Deposits - Bank	Banks	Standard Bank	Fixed	Annually	6.85	2 111 301	125 000 000			127 111 301
51 546846 52 546851	12/18/2020	4/16/2021	4 Months 4 Months	.00 0	Legally Committed Y Legally Committed Y	Deposits - Bank Deposits - Bank	Banks Banks	Standard Bank Standard Bank	Fixed Fixed	Annually Annually	3.84 3.85	756 493 332 260	80 000 000 35 000 000			80 756 493 35 332 260
53 546934	12/18/2020		4 Months	0 00.	Legally Committed Y	Deposits - Bank	Banks	Standard Bank	Fixed	Annually	3.92	337 870	35 000 000			35 332 260
54 546935	12/23/2020		5 Months	.00 0	Legally Committed Y	Deposits - Bank	Banks	Standard Bank	Fixed	Annually	4.00	641 096	65 000 000			65 641 096
55 547236	1/12/2021	5/21/2021	4 Months	.00 0	Legally Committed Y	Deposits - Bank	Banks	Standard Bank	Fixed	Annually	3.95	633 082	75 000 000			75 633 082
56 547238	1/12/2021		5 Months	0 00.	Legally Committed Y	Deposits - Bank	Banks	Standard Bank	Fixed	Annually	4.08	174 164	20 000 000			20 174 164
57 547557	1/29/2021	6/17/2021	5 Months	0 00.	Legally Committed Y	Deposits - Bank	Banks	Standard Bank	Fixed	Annually	4.00	401 096	60 000 000			60 401 096
58 548175 59 548176	2/26/2021 2/26/2021		4 Months 5 Months	.00 0	Legally Committed Y Legally Committed Y	Deposits - Bank Deposits - Bank	Banks Banks	Standard Bank Standard Bank	Fixed	Annually Annually	4.35 4.48	275 301 445 048	70 000 000 110 000 000			70 275 301 110 445 048
60 548532	3/12/2021		4 Months	.00 0	Legally Committed Y	Deposits - Bank	Banks	Standard Bank	Fixed	Annually	4.04	31 506	15 000 000			15 031 506
61 548533	3/12/2021	7/21/2021	4 Months	0 00.	Legally Committed Y	Deposits - Bank	Banks	Standard Bank	Fixed	Annually	4.05	157 921	75 000 000			75 157 921
62 548906	3/30/2021	8/18/2021	5 Months	.00 00.	Legally Committed Y	Deposits - Bank	Banks	Standard Bank	Fixed	Annually	4.65	12 740	100 000 000			100 012 740
63 545172 64 548697	10/8/2020		12 Months	.00 0	Legally Committed Y	Deposits - Bank	Banks	Standard Bank Standard Bank	Fixed	Annually Annually	4.10	580 290	57 400 000 3 212 600			57 980 290 3 217 142
64 548697 Figures	3/19/2021	10/1/2021	6 Months	.00 0	Legally Committed Y	Deposits - Bank	Banks	Slandard Bank	Fixed	Annually	4.30	4 542	3 212 600			3 217 142

Eastern Cape: Ndlambe(EC105) - Investment Monitoring for 3rd Quarter ended 31 March 2021

Muni			Investment							Timing of	Interest	Interest	Balance	Partial/Premature	Investment
Investment Investment		Planned	Term Term	Commission Commission	Ca			Investment	Type of	Interest	Rate	Accrued	at Begin	Withdrawal	Top Up
No Ref No 088814416-	Date	End Date	Number Unit	Paid Recipient	Committed Gu	arantee Investment Type	Investment Group	Institution	Interest	Payment	per Annum	this Qrt	of Qrt	this Qrt	this Qrt
1 017	7/17/2020	7/17/2020	Days	.00 0	Self Imposed Committed N	Deposits - Bank	Banks	Standard Bank	Variable	Monthly	5.20	9 745	2 037 789	-2 047 533	
2 9359029340	7/20/2020	7/20/2020	Days	00.0	Self Imposed Committed N	Deposits - Bank	Banks	ABSA	Variable	Monthly	5.20	139 086	18 083 786	-20 839 086	25 950 000
			/-												
3 088814416026 088814416-	3/29/2021	3/29/2021	Days	.00 0	Not Committed N	Deposits - Bank	Banks	Standard Bank	Fixed	Monthly	3.50	192			2 000 000
4 003	8/1/2020	8/28/2020	27 Days	.00 0	Self Imposed Committed N	Deposits - Bank	Banks	Standard Bank	Variable	Monthly	3.50	23 168	2 767 925	-75 822	
5 88814416-025		11/30/2020	28 Days	.00 0	Not Committed N	Deposits - Bank	Banks	Standard Bank	Variable	Monthly	3.50	26 154	2 452 634	-580 032	
6 50007410687	7/1/2020	6/30/2021	12 Months	.00 0	Self Imposed Committed N	Deposits - Bank	Banks	Other	Variable	Monthly	6.60				
7 50007410711	7/1/2020	6/30/2021	12 Months	.00.0	Self Imposed Committed N	Deposits - Bank	Banks	Other	Variable	Monthly	5.50		1 916	-1 916	
8 50007410743	7/1/2020	6/30/2021	12 Months	.00 0	Self Imposed Committed N	Deposits - Bank	Banks	Other	Variable	Monthly	6.60	579	129 136	-129 715	
9 50007410782	7/1/2020	6/30/2021	12 Months	.00 0	Self Imposed Committed N	Deposits - Bank	Banks	Other	Variable	Monthly	4.75				
10 50007410817	7/1/2020	6/30/2021	12 Months	.00 0	Self Imposed Committed N	Deposits - Bank	Banks	Other	Variable	Monthly	6.60	2 133	243 291	-2 003	88 169
11 50007410888	7/1/2020	6/30/2021	12 Months	.00 0	Self Imposed Committed N	Deposits - Bank	Banks	Other	Variable	Monthly	3.60	1 728	385 177	-386 905	
12 50008682644	7/1/2020	6/30/2021	12 Months	.00 0	Self Imposed Committed N	Deposits - Bank	Banks	Other	Variable	Monthly	3.60	16 053	1 946 779	-16 036	89 625
13 50009519658	7/1/2020	6/30/2021	12 Months	.00 0	Self Imposed Committed N	Deposits - Bank	Banks	Other	Variable	Monthly	3.60	857	104 128	-857	
14 50009519658	7/1/2020	6/30/2021	12 Months	.00 0	Self Imposed Committed N	Deposits - Bank	Banks	Other	Variable	Monthly	3.60	160	35 7 19	-35 879	
15 50013518248	7/1/2020	6/30/2021	12 Months	.00 0	Self Imposed Committed N	Deposits - Bank	Banks	Other	Variable	Monthly	3.60	157	35 018	-35 175	
16 88814416 010	7/1/2020	6/30/2021	12 Months	.00 1	Self Imposed Committed N	Deposits - Bank	Banks	Standard Bank	Variable	Monthly	3.50	18 994	1 156 465	-3 497 122	11 033 320
17 10777056461	7/1/2020	6/30/2021	12 Months	.00 0	Self Imposed Committed N	Listed Corporate Bonds	Banks	Other	Variable	Monthly	3.50	10 002	42 4 10	-6 395	
18 88814416 012	7/1/2020	6/30/2021	12 Months	.00 0	Self Imposed Committed N	Deposits - Bank	Banks	Standard Bank	Variable	Monthly	3.50	3 563	693 436	-507 283	
19 88814416 015	7/1/2020	6/30/2021	12 Months	.00 0	Self Imposed Committed N	Deposits - Bank	Banks	Standard Bank	Variable	Monthly	6.95	619	129 394	-130 013	
20 88814416 011		6/30/2021	12 Months	.00 0	Self Imposed Committed N	Deposits - Bank	Banks	Standard Bank	Variable	Monthly	3.50				
21 88814416 022	7/1/2020	6/30/2021	12 Months	.00 0	Self Imposed Committed N	Deposits - Bank	Banks	Standard Bank	Variable	Monthly	3.50	8 987	2 381	-1 339 325	2 817 659
088814416- 22 008 088814416 -	7/1/2020	7/30/2020	29 Days	.00 0	Self Imposed Committee N	Deposits - Bank	Banks	Standard Bank	Variable	Monthly	6.60	1 033	484 180	-1 531	
23 010	7/28/2020	7/30/2020	2 Days	.00 0	Self Imposed Committed N	Deposits - Bank	Banks	Standard Bank	Variable	Monthly	3.50				
24 50007410849	7/1/2020	7/1/2020	Days	.00 0	Self Imposed Committed N	Deposits - Bank	Banks	Other	Variable	Monthly	4.75				
25 40-9697-0651	5/1/2020	6/9/2020	1 Months	.00 0	Self Imposed Committed N	Deposits - Bank	Banks	ABSA	Variable	Monthly	6.35	681	91 393	-92 074	
26 40-9697-0075	7/1/2020	7/1/2020	Days	.00 0	Self Imposed Committed N	Deposits - Bank	Banks	ABSA	Variable	Monthly	6.35	3	383	-386	
27 40-9697-1801	7/1/2020	8/4/2020	1 Months	.00 0	Self Imposed Committed N	Deposits - Bank	Banks	ABSA	Variable	Monthly	6.35	637	115 887	-116 524	
28 40-9697-2132	7/1/2020	8/4/2020	1 Months	.00 0	Self Imposed Committed N	Deposits - Bank	Banks	ABSA	Variable	Monthly	6.35	8	1 015	-1 023	
29 40-9697-2417	7/1/2020	8/4/2020	1 Months	.00 0	Self Imposed Committed N	Deposits - Bank	Banks	ABSA	Variable	Monthly	6.35	857	114 845	-115 402	
30 40-9897-3669	7/1/2020	8/4/2020	1 Months	.00 0	Self Imposed Committed N	Deposits - Bank	Banks	ABSA	Variable	Monthly	6.35	25 383	3 174 083	-821 971	
31 045539766	7/1/2020	7/31/2020	30 Days	.00 0	Self Imposed Committed N	Deposits - Bank	Banks	Standard Bank	Variable	Monthly	3.50				
32 9361749798	12/10/2020	6/30/2021	7 Months	.00 0	Not Committed N	Deposits - Bank	Banks	ABSA	Fixed	Monthly	4.30	154 832	16 419 000	-154 832	
33 71078484865	5/23/2015	5/23/2015	Days	.00 2	Legally Committed N	Securities - National Government	Banks	FNB	Fixed	Quarterly	6.80	93 716	3 156 333	-61 821	
34 71538341886	5/23/2015	5/23/2015	Days	.00 0	Legally Committed N	Securities - National Government		FNB	Fixed	Quarterly	6.80	30 071	3 139 594	-30 071	
35 6240239744	10/18/2013	10/18/2013	Days	.00 0	Self Imposed Committed N	Securities - National Government		FNB	Variable	Monthly	5.60	119 025	8 560 937		3 376 889
36 88429083001	9/3/2018	9/3/2018	Days	.00 0	Legally Committed N	Securities - National Government		Standard Bank	Variable	Monthly	6.20	2 970	194 877		
88 814 416 37 009	7/29/2016	7/29/2016		.00 0	Self Imposed Committed N	Securities - National Government		Standard Bank	Variable	Monthly	6.80	9 784	1 138 558	-14 690	
88 814 416			Days												
38 011	7/29/2016	7/29/2016	Days	.00 0	Self Imposed Committed N	Deposits - Bank	Banks	Standard Bank	Variable	Monthly	6.80	11 805	262 268	-3 139 597	6 458 828
39 50007138921 088814416-	7/1/2020	7/31/2020	30 Days	00.	Self Imposed Committed N	Deposits - Bank	Banks	Other	Variable	Monthly	6.60				
40 019 088814416-	7/1/2020	7/31/2020	30 Days	.00 0	Self Imposed Committed N	Deposits - Bank	Banks	Standard Bank	Variable	Monthly	3.50	1 375	851	-255 673	360 000
41 023 088814416-	9/3/2020	9/30/2020	27 Days	.00 1	Self Imposed Committed N	Deposits - Bank	Banks	Standard Bank	Variable	Monthly	3.50	15 347	1 963 121	-399 476	
42 024	9/3/2020	9/30/2020	27 Days	.00 0	Self Imposed Committed N	Deposits - Bank	Banks	Standard Bank	Variable	Monthly	3.50	65 918	7 661 665	-67 907	
Figures															

Eastern Cape: Sarah Baartman(DC10) - Investment Monitoring for 3rd Quarter ended 31 March 2021

Muni Investment Investment	Start	Planned	investment Term Term	Commission Commission		Capital			Investment	Type of	Timing of Interest	Interest Rate	Interest Accrued	Balance at Begin	Partial/Premature Withdrawal	Investment Top Up	Balance at End
					0												
No Ref No		End Date	Number Unit	Paid Recipient	Committed	Guarante	 Investment Type 	Investment Group	Institution	Interest	Payment	per Annum	this Qrt	of Qrt	this Qrt	this Qrt	of Qrt
7881501480																	
5 0156	6/3/2020	6/2/2021	12 Months	.00 0	Not Committed	Y	Deposits - Bank	Banks	NEDBANK	Fixed	Monthly	5.15	279 369	22 000 000			22 279 369
10 2079465201	10/16/2020	5/14/2021	7 Months	.00 0	Self Imposed Committe	ed Y	Deposits - Bank	Banks	ABSA	Fixed	Monthly	3.75	99 452	8 000 000			8 099 452
11 2079551117	12/17/2020	9/13/2021	9 Months	.00 0	Not Committed	Y	Deposits - Bank	Banks	ABSA	Fixed	Monthly	4.13	397 158	39 000 000			39 397 158
12 0884305372	12/18/2020	12/17/2021	12 Months	.00 0	Not Committed	Y	Deposits - Bank	Banks	Standard Bank	Fixed	Monthly	4.89		43 000 000			43 000 000
7881501480	0																
13 0157	10/16/2020	10/15/2021	12 Months	00.0	Not Committed	Y	Deposits - Bank	Banks	NEDBANK	Fixed	Monthly	3.85	123 410	13 000 000			13 123 410
14 7487163561	10/16/2020	4/16/2021	6 Months	.00 0	Not Committed	Y	Deposits - Bank	Banks	FNB	Fixed	Monthly	3.74	111 590	9 000 000			9 111 590
15 7488003106	12/17/2020	5/17/2021	5 Months	.00 0	Not Committed	Y	Deposits - Bank	Banks	FNB	Fixed	Monthly	4.36	409 987	33 000 000			33 409 987
16 JA10463107	10/16/2020	5/17/2021	7 Months	00.0	Not Committed	Y	Deposits - Bank	Banks	Other	Fixed	Monthly	3.53	86 917	10 000 000			10 086 917
17 JA10511128	12/17/2020	11/17/2021	11 Months	.00 0	Not Committed	Y	Deposits - Bank	Banks	Other	Fixed	Monthly	4.08	41 358	5 000 000			5 041 358
iqures																	

Finalised as at

at 2021/05/05

Eastern Cape: Amahlathi(EC124) - Investment Monitoring for 3rd Quarter ended 31 March 2021

Muni Investment Investmen No Ref No		Planned End Date	Investment Term Term Number Unit	Commission Commission Paid Recipient	Committed	Capital Guarantee Investment Type	Investment Group	Investment Institution	Type of Interest	Timing of Interest Payment	Interest Rate per Annum	Interest Accrued this Qrt	Balance at Begin of Qrt	Partial/Premature Withdrawal this Qrt	Investment Top Up this Qrt	Balance at End of Qrt
1 FNB 1351	1/1/2021	3/31/2021	3 Months	.00 0	Not Committed	Y Deposits - Bank	Banks	FNB	Fixed	Monthly	.00		-2 012	-40	2 100	48
2 FNB3770	1/1/2021	3/31/2021	3 Months	.00 0	Not Committed	Y Deposits - Bank	Banks	FNB	Fixed	Monthly	.00	385 851	32 419 404	-34 650 533	27 629 000	25 783 722
3 FNB 9619	1/1/2021	3/31/2021	3 Months	.00 0	Not Committed	Y Deposits - Bank	Banks	FNB	Fixed	Monthly	.00	7 198	1 076 697	-1 000 000		83 895
4 FNB 9858	1/1/2021	3/31/2021	3 Months	.00 0	Not Committed	Y Deposits - Bank	Banks	FNB	Fixed	Monthly	.00	217 218	5 503 314	-404 806		5 315 726
5 FNB 1942	1/1/2021	3/31/2021	3 Months	.00 0	Not Committed	Y Deposits - Bank	Banks	FNB	Fixed	Monthly	.00	3 523	684 741	-904 900	250 000	33 364
6 FNB 1009	1/1/2021	3/31/2021	3 Months	.00 0	Not Committed	Y Deposits - Bank	Banks	FNB	Fixed	Monthly	.00	6 412	2 352	-2 119 409	2 200 000	89 355
7 FNB 1413	1/1/2021	3/31/2021	3 Months	.00 0	Not Committed	Y Deposits - Bank	Banks	FNB	Fixed	Monthly	.00	319	16 705	-6		17 018
8 FNB 2445	1/1/2021	3/31/2021	3 Months	.00 0	Not Committed	Y Deposits - Bank	Banks	FNB	Fixed	Monthly	.00	21	1 102	-18		1 105
9 FNB 3592	1/1/2021	3/31/2021	3 Months	.00 0	Not Committed	Y Deposits - Bank	Banks	FNB	Fixed	Monthly	.00	61 995	1 476	-48 493 703	48 500 000	69 768
10 FNB 2966	1/1/2021	3/31/2021	3 Months	.00 0	Not Committed	Y Deposits - Bank	Banks	FNB	Fixed	Monthly	.00	116 146	6 642 267	-3 349 668		3 408 745
Figures																

Eastern Cape: Great Kei(EC123) - Investment Monitoring for 3rd Quarter ended 31 March 2021

Muni			Investment							Timing of	Interest	Interest	Balance	Partial/Premature	Investment	Balance
Investment Invest	ment Start	Planned	Term Term	Commission Commission		Capital		Investment	Type of	Interest	Rate	Accrued	at Begin	Withdrawal	Top Up	at End
No Ref N	Date	End Date	Number Unit	Paid Recipient	Committed	Guarantee Investment Type	Investment Group	Institution	Interest	Payment	per Annum	this Qrt	of Qrt	this Qrt	this Qrt	of Qrt
1 13	2/1/2	2020 1/31/2021	365 Days	.00 0	Self Imposed Committe	ed Y Deposits - Bank	Banks	FNB	Variable	Annually	6.15	28 445	5 054 438	-2 568 840		2 514 043
Figures																

Eastern Cape: Ngqushwa(EC126) - Investment Monitoring for 3rd Quarter ended 31 March 2021

Muni			Investment							Timing of	Interest	Interest	Balance	Partial/Premature	Investment	Balance
Investment Investment	Start	Planned	Term Term	Commission Commission		Capital		Investment	Type of	Interest	Rate	Accrued	at Begin	Withdrawal	Top Up	at End
No Ref No	Date	End Date	Number Unit	Paid Recipient	Committed	Guarantee Investment Type	Investment Group	Institution	Interest	Payment	per Annum	this Qrt	of Qrt	this Qrt	this Qrt	of Qrt
1 74848177719	3/1/2	021 5/24/2021	3 Months	.00 1	Self Imposed Committe	ed Y Deposits - Bank	Banks	FNB	Variable	Quarterly	3.90	1 108 996	8 148 104	-55 448 379	103 000 000	56 808 721
Figures																

Finalised as at 2021/05/05

Eastern Cape: Amathole(DC12) - Investment Monitoring for 3rd Quarter ended 31 March 2021

	No Ref No		I Planned End Date	nvestment Term Term Number Unit	Commission Commission Paid Recipient	Cap Committed Gua	ital rantee Investment Type	Investment Group	Investment Institution	Type of Interest	Timing of Interest Payment	Interest Rate per Annum	Interest Accrued this Qrt	Balance at Begin of Qrt	Partial/Premature Withdrawal this Qrt	Investment Top Up this Qrt	Balance at End of Qrt
	1400176303- 1 501 1400176303-	2/11/2021	5/11/2021	3 Months	.00 1	Self Imposed Committee Y	Deposits - Bank	Banks	Other	Fixed	Quarterly	3.75	35 240	7 000 000			7 035 240
	2 500 1400176303-	2/11/2021	5/11/2021	3 Months	.00 0	Self Imposed Committee Y	Deposits - Bank	Banks	Other	Fixed	Quarterly	3.75	50 342	10 000 000			10 050 342
	3 453	9/14/2018	9/13/2022	4 Years	.00 1	Self Imposed Committed Y	Deposits - Bank	Banks	Other	Fixed	Annually	8.60	42 411	2 000 000			2 042 411
	4 2065-585-419 1400176303-	2/16/2021	5/15/2021	3 Months	.00 0	Self Imposed Committed Y	Deposits - Bank	Banks	ABSA	Fixed	Quarterly	4.01	48 340	10 000 000			10 048 340
	5 500	2/11/2021	5/11/2021	3 Months	00.0	Self Imposed Committed Y	Deposits - Bank	Banks	Other	Fixed	Quarterly	3.33	4 694	932 398			937 092
	1400176303-																
	6 501	2/11/2021		3 Months	.00.0	Self Imposed Committed Y	Deposits - Bank	Banks	Other	Fixed	Quarterly	3.75	3 286	652 669			655 955
	7 543283	7/16/2020	7/16/2021	1 Years	.00 0	Self Imposed Committed Y	Deposits - Bank	Banks	Standard Bank	Fixed	Annually	4.40	32 548	3 000 000			3 032 548
Figures																	

Finalised as at 2021/05/05

Eastern Cape: Emalahleni (EC)(EC136) - Investment Monitoring for 3rd Quarter ended 31 March 2021

Investment Balance Top Up at End this Qrt of Qrt 1 021 470
this Qrt of Qrt
1 021 470
202 057
11 366
31 846
1
30 000 000 30 000 000
5 291 650
29 000 000 44 249 193

Eastern Cape: Engcobo(EC137) - Investment Monitoring for 3rd Quarter ended 31 March 2021

Muni Investment Investment No Ref No		Planned End Date	Investment Term Term Number Unit	Commission Commission Paid Recipient	Committed	Capital Guarantee Investment Type	Investment Group	Investment Institution	Type of Interest	Timing of Interest Payment	Interest Rate per Annum	Interest Accrued this Qrt	Balance at Begin of Qrt	Partial/Premature Withdrawal this Qrt	Investment Top Up this Qrt	Balance at End of Qrt
Investment 50 Savings	7/1/202	20 6/30/2021	11 Months	.00 0	Not Committed	Y Deposits - Bank	Banks	FNB	Fixed	Annually	7.77	526 278	45 191 590			45 717 868

Eastern Cape: Enoch Mgijima(EC139) - Investment Monitoring for 3rd Quarter ended 31 March 2021

Muni Investment Investm No Ref No			lanned Ind Date	Investment Term Term Number Unit	Commission Commission Paid Recipient	Committed	Capital Guarantee	a Investment Type	Investment Group	Investment Institution	Type of Interest	Timing of Interest Payment	Interest Rate per Annum	Interest Accrued this Qrt	Balance at Begin of Ort	Partial/Premature Withdrawal this Ort	Investment Top Up this Ort
1 206-068-	1802	7/1/2020	6/30/2021	12 Months	.00 ABSA	Not Committed	N	Guaranteed Endowment Policies (sinking)	Banks	ABSA	Variable	Annually	7.36		64 069		
2 206-068-	1577	7/1/2020	6/30/2021	12 Months	.00 ABSA	Not Committed	N	Guaranteed Endowment Policies (sinking)	Banks	ABSA	Variable	Semi-annually	7.00		75 729		
3 206-066-	7315	7/1/2020	6/30/2021	12 Months	.00 ABSA	Not Committed	N	Deposits - Bank	Banks	ABSA	Variable	Semi-annually	7.36		9 556		
4 20-5423-	8637	7/1/2020	6/30/2021	12 Months	.00 ABSA	Not Committed	N	Guaranteed Endowment Policies (sinking)	Banks	ABSA	Variable	Semi-annually	7.36		24 250		
6 20-5487-	1867	7/1/2020	6/30/2021	12 Months	.00 ABSA	Not Committed	N	Guaranteed Endowment Policies (sinking)	Banks	ABSA	Variable	Annually	7.36		7 940		
7 20-5488-	0953	7/1/2020	6/30/2021	12 Months	.00 ABSA	Not Committed	N	Guaranteed Endowment Policies (sinking)	Banks	ABSA	Variable	Annually	7.34		7 940		
8 20-5533-	9377	7/1/2020	6/30/2021	12 Months	.00 ABSA	Not Committed	N	Guaranteed Endowment Policies (sinking)	Banks	ABSA	Variable	Annually	6.56		13 665		
9 20-5759-			6/30/2021	12 Months	.00 ABSA	Not Committed		Guaranteed Endowment Policies (sinking)	Banks	ABSA	Variable	Annually	7.36		15 642		
10 20-5775-	0882	7/1/2020	6/30/2021	12 Months	.00 ABSA	Not Committed	N	Listed Corporate Bonds	Banks	ABSA	Variable	Annually	7.36		30 583		
11 20-5868-		7/1/2020		12 Months	.00 ABSA	Not Committed	N	Guaranteed Endowment Policies (sinking)		ABSA	Variable	Annually	7.36		21 226		
12 20-5874-		7/1/2020		12 Months	.00 ABSA	Not Committed		Guaranteed Endowment Policies (sinking)		ABSA	Variable	Annually	7.22		15 715		
13 20-5874-			6/30/2021	12 Months	.00 ABSA	Not Committed		Guaranteed Endowment Policies (sinking)		ABSA	Variable	Annually	7.22		12 122		
14 20-5874-			6/30/2021	12 Months	.00 ABSA	Not Committed		Guaranteed Endowment Policies (sinking)		ABSA	Variable	Annually	7.22		9 163		
15 20-5923-		7/1/2020		12 Months	.00 ABSA	Not Committed		Guaranteed Endowment Policies (sinking)		ABSA	Variable	Annually	7.36		16 499		
16 20-5923-		7/1/2020		12 Months	.00 ABSA	Not Committed		Guaranteed Endowment Policies (sinking)		ABSA	Variable	Annually	7.36		36 904		
17 20-6432-	5597	7/1/2020	6/30/2021	12 Months	.00 ABSA	Not Committed	N	Guaranteed Endowment Policies (sinking)	Banks	ABSA	Variable	Annually	7.36		45 844		
18 624-5904	44-162	7/1/2020	6/30/2021	12 Months	.00 FNB	Not Committed	N	Listed Corporate Bonds	Banks	FNB	Variable	Monthly	6.96	82 120	24 798 105		15 781 000
19 628-522	53-261	7/1/2020	6/30/2021	12 Months	.00 FNB	Not Committed	N	Listed Corporate Bonds	Banks	FNB	Variable	Monthly	4.94	5 968	363 479		23 980 517
20 628-5225	54-300	7/1/2020	6/30/2021	12 Months	.00 FNB	Not Committed	N	Listed Corporate Bonds	Banks	FNB	Variable	Monthly	4.94	3	1 020		
21 624-9642	27-967	7/1/2020	6/30/2021	12 Months	.00 FNB	Not Committed	N	Listed Corporate Bonds	Banks	FNB	Variable	Monthly	4.94		1 200 000		
22 624-9643	36-265	7/1/2020	6/30/2021	12 Months	.00 FNB	Not Committed	Ν	Listed Corporate Bonds	Banks	FNB	Variable	Monthly	4.94		1 000		
23 624-9643	39-607	7/1/2020	6/30/2021	12 Months	.00 FNB	Not Committed	N	Listed Corporate Bonds	Banks	FNB	Variable	Monthly	4.94		1 115 673	-506 250	
24 624-9644	41-842	7/1/2020	6/30/2021	12 Months	.00 FNB	Not Committed	N	Listed Corporate Bonds	Banks	FNB	Variable	Monthly	4.94		42 503 213		17 600 000
25 625-9930 Figures	05-763	7/1/2020	6/30/2021	12 Months	.00 FNB	Not Committed	N	Listed Corporate Bonds	Banks	FNB	Variable	Monthly	4.94	17 167	6 737 497		

Eastern Cape: Sakhisizwe(EC138) - Investment Monitoring for 3rd Quarter ended 31 March 2021

Muni Investment Investment No Ref No 1 1	Start Date 2/25/20	Planned End Date 20 6/29/2026	Investment Term Term Number Unit 6 Years	Commission Commission Paid Recipient .00 I	Committed Self Imposed Commi	Capital Guarantee Investment Ty Itted Y Deposits - Bani		Investment Institution Other	Type of Interest Variable	Timing of Interest Payment Monthly	Interest Rate per Annum 10.00	Interest Accrued this Qrt 6 881	Balance at Begin of Qrt 499 622	Partial/Premature Withdrawal this Qrt -747 390	Investment Top Up this Qrt 747 390	Balance at End of Qrt 506 503
2 2	2/25/20		6 Years	00.	Self Imposed Commi			Other	Variable	Monthly	10.00		2 238			2 238
3 3	2/25/20		6 Years	.00 0	Self Imposed Commi			Other	Variable	Monthly	10.00	795	290 078	-1 816 097	13 457 000	11 931 776
4 4	2/25/20		6 Years	.00 1	Self Imposed Commi		Banks	Other	Variable	Monthly	10.00	5 715	27 250			32 965
5 5	2/25/20	20 6/29/2026	6 Years	.00 1	Self Imposed Commi	tted Y Deposits - Bani	Banks	Other	Variable	Monthly	10.00	198	33 483		17 997 000	18 030 681
6 6	2/25/20	20 6/29/2026	6 Years	.00 0	Self Imposed Commi	tted Y Deposits - Bank	Banks	Other	Variable	Monthly	10.00	7 534	2 319 909	-605 627		1 721 816
7 15	2/25/20	20 6/29/2026	6 Years	.00 0	Self Imposed Commi	tted Y Deposits - Bank	Banks	Other	Variable	Monthly	10.00	1 993	616 963	-1 545 102	1 000 000	73 854
8 25	2/7/20	21 6/29/2026	5 Years	.00.0	Self Imposed Commi	tted Y Deposits - Bank	Banks	Other	Variable	Monthly	.10	1 108	1 015		2 384 317	2 386 440

Eastern Cape: Chris Hani(DC13) - Investment Monitoring for 3rd Quarter ended 31 March 2021

Inves	No Ref No	Start Date	Planned End Date	Investment Term Term Number Unit	Commission Commission Paid Recipient	Committed	Capital Guarante	e Investment Type	Investment Group	Investment Institution	Type of Interest	Timing of Interest Payment	Interest Rate per Annum	Interest Accrued this Qrt	Balance at Begin of Qrt	Partial/Premature Withdrawal this Ort	Investment Top Up this Qrt
	620-044-994- 1 81 621-879-397-	7/1/2020	6/30/2021	12 Months	.00 FNB	Not Committed	N	Deposits - Bank	Banks	FNB	Fixed	Monthly	6.00	65 168	32 194	-71 895 235	145 606 726
	2 84 621-879-365-	7/1/2020	6/30/2021	12 Months	.00 FNB	Not Committed	N	Deposits - Bank	Banks	FNB	Fixed	Monthly	6.00	28 825	28 978 574	-57 302 185	101 680 732
	3 32 621-879-385-	7/1/2020	6/30/2021	12 Months	.00 FNB	Not Committed	N	Deposits - Bank	Banks	FNB	Fixed	Monthly	6.00	18 285	17 695 449	-19 683 763	32 268 736
	4 38 621-906-525-	7/1/2020	6/30/2021	12 Months	.00 FNB	Not Committed	N	Deposits - Bank	Banks	FNB	Fixed	Monthly	6.00	1 633	1 345 606	-1 000 000	3 000 000
	5 21 628-684-674-	7/1/2020	6/30/2021	12 Months	.00 FNB	Not Committed	N	Deposits - Bank	Banks	FNB	Fixed	Monthly	6.00	5 744	6 151 526	-6 000 000	56 179 727
	6 18 622-684-603-	7/1/2020	6/30/2021	12 Months	.00 FNB	Not Committed	N	Deposits - Bank	Banks	FNB	Fixed	Monthly	6.00	38 426	12 646 770	-43 987 215	79 268 736
	7 63	7/1/2020	6/30/2021	12 Months	.00 FNB	Not Committed	N	Deposits - Bank	Banks	FNB	Fixed	Monthly	6.00	3 134	1 725 803	-3 728 942	2 913 000
	8 935-899-158-6	7/16/2020	9/14/2020	2 Months	.00 ABSA	Not Committed	N	Deposits - Public Investment Commissioners	Banks	ABSA	Variable	Monthly	5.20	276 259	30 000 000	-30 276 259	
	9 935-899-133-2 388-507-373-	7/16/2020	9/14/2020	2 Months	.00 ABSA	Not Committed	N	Deposits - Public Investment Commissioners	Banks	ABSA	Variable	Monthly	5.20	460 474	50 000 000	-50 460 474	
	388-507-373- 388-507-373-	8/27/2020	9/28/2020	2 Months	.00 Standard Bank	Not Committed	N	Deposits - Public Investment Commissioners	Banks	Standard Bank	Variable	Monthly	3.95	228 571	30 000 000	-30 228 571	
	11 012	8/27/2020	10/27/2020	2 Months	.00 Standard Bank	Not Committed	N	Deposits - Public Investment Commissioners	Banks	Standard Bank	Variable	Monthly	3.98	82 876	10 000 000	-10 082 876	
	12 935-964-207-9	8/27/2020	9/28/2020	2 Months	.00 ABSA	Not Committed	N	Deposits - Public Investment Commissioners	Banks	ABSA	Variable	Monthly	4.75	224 545	50 000 000	-50 224 545	
	13 935-964-210-0	8/27/2020	10/27/2020	2 Months	.00 ABSA	Not Committed	N	Deposits - Public Investment Commissioners	Banks	ABSA	Variable	Monthly	4.75	480 245	50 000 000	-50 480 245	
	14 118-405-213-1 15 388-507-373		1/25/2021 2/13/2021	1 Months 1 Months	.00 NEDBANK .00 Standard Bank	Not Committed Not Committed		Deposits - Public Investment Commissioners Deposits - Public Investment Commissioners		NEDBANK Standard Bank	Variable Variable	Monthly Monthly	4.35 4.28	36 981 63 247	50 000 000 20 000 000	-50 036 981 -20 063 247	
	16 405-330-275-2			1 Months	.00 ABSA	Not Committed		Deposits - Public Investment Commissioners		ABSA	Variable	Monthly	4.10	179 726	50 000 000	-50 179 726	
	17 118-405-213-1			1 Months	.00 NEDBANK	Not Committed		Deposits - Public Investment Commissioners		NEDBANK	Variable	Monthly	4.10	71 890	20 000 000	-20 071 890	
	18 118-405-213-1			1 Months	.00 NEDBANK	Not Committed		Deposits - Public Investment Commissioners		NEDBANK	Variable	Monthly	4.10	107 836	30 000 000	-30 107 836	
Figures												,					

Eastern Cape: Elundini(EC141) - Investment Monitoring for 3rd Quarter ended 31 March 2021

M Investment In	Auni	Start	Planned	nvestment Term Term	Commission Commission		Capital			Investment	Type of	Timing of Interest	Interest Rate	Interest Accrued	Balance at Begin	Partial/Premature Withdrawal	Investment Top Up	Balance at End
		Date	End Date	Number Unit	Paid Recipient	Committed	Guarante	e Investment Type	Investment Group	Institution	Interest	Payment	per Annum	this Qrt	of Qrt	this Qrt	this Qrt	of Qrt
	2189194170 88497173-	7/1/2020	6/1/2021	11 Months	.00 0	Not Committed	N	Deposits - Bank	Banks	FNB	Fixed	Monthly	5.50	386 267	3 134 762	-136 695 393	200 336 096	67 161 732
2 00		7/1/2020	6/1/2021	11 Months	.00 0	Not Committed	N	Deposits - Bank	Banks	Standard Bank	Fixed	Monthly	4.20		2 959 533			2 959 533
3 62	2378875226	7/1/2020	6/1/2021	11 Months	.00 0	Not Committed	N	Deposits - Bank	Banks	FNB	Fixed	Monthly	5.50	2 566	541 012			543 578
4 62	2189180111	7/1/2020	6/1/2021	11 Months	.00 0	Not Committed	N	Deposits - Bank	Banks	FNB	Fixed	Monthly	5.50	84 403	8 440 114	-31 944 967	40 051 241	16 630 791
5 62	2284785121	7/1/2020	6/1/2021	11 Months	.00 0	Not Committed	N	Deposits - Bank	Banks	FNB	Fixed	Monthly	5.50	661 642	51 334 326	-17 635 032	28 284 803	62 645 739
6 62	2557779322	7/1/2020	6/1/2021	11 Months	.00 0	Not Committed	N	Deposits - Bank	Banks	FNB	Fixed	Monthly	5.50	42 252	5 697 810			5 740 062
7 62	2785909650	7/1/2020	6/1/2021	11 Months	.00 0	Not Committed	N	Deposits - Bank	Banks	FNB	Fixed	Monthly	5.50	25 820	193 789	-3 890 420	4 501 000	830 189
	2852498023 88497173-	7/1/2020	6/1/2021	11 Months	.00 0	Not Committed	N	Deposits - Bank	Banks	FNB	Fixed	Monthly	5.50	958	68 854		60 425	130 237
9 00	01 88497165-	7/1/2020	6/1/2021	11 Months	.00 0	Not Committed	N	Deposits - Bank	Banks	Standard Bank	Fixed	Monthly	4.20	14 431	2 976 142	-2 959 533	3 333 000	3 364 040
10 00		7/1/2020	6/1/2021	11 Months	.00 0	Not Committed	Ν	Deposits - Bank	Banks	Standard Bank	Fixed	Monthly	4.20	3	1 513			1 516
11 00		7/1/2020	6/1/2021	11 Months	.00 0	Not Committed	N	Deposits - Bank	Banks	Standard Bank	Fixed	Monthly	4.20	10 207	1 790 716	-1 769 245	1 700 000	1 731 678
12 00	01 88490810-	7/1/2020	6/1/2021	11 Months	.00 0	Not Committed	Ν	Deposits - Bank	Banks	Standard Bank	Fixed	Monthly	4.20	2 607	603 486			606 093
13 00 Figures	01	7/1/2020	6/1/2021	11 Months	.00 0	Not Committed	N	Deposits - Bank	Banks	Standard Bank	Fixed	Monthly	4.20	26 452	4 458 113	-15 349 420	15 739 000	4 874 145

Eastern Cape: Senqu(EC142) - Investment Monitoring for 3rd Quarter ended 31 March 2021

Muni Investment Investment No Ref No	Start Date	Planned End Date	Investment Term Term Number Unit	Commission Commission Paid Recipient		Capital Guarantee Investment Type	Investment Group	Investment Institution	Type of Interest	Timing of Interest Payment	Interest Rate per Annum	Interest Accrued this Qrt	Balance at Begin of Qrt	Partial/Premature Withdrawal this Qrt	Investment Top Up this Qrt	Balance at End of Qrt
14	7/1/20	20 6/30/2021	12 Months	.00 1	Not Committed	N Deposits - Bank	Banks	Standard Bank	Variable	Monthly	5.88		94 206 124			94 206 124
2 5	7/1/20	20 6/30/2021	12 Months	.00 0	Not Committed	N Deposits - Bank	Banks	Standard Bank	Variable	Monthly	3.26		322 795 786	-11 000 000	5 000 000	316 795 786
3 6	7/1/20	20 6/30/2021	12 Months	00.0	Not Committed	N Deposits - Bank	Banks	Standard Bank	Variable	Monthly	3.39		10 171 245			10 171 245

Eastern Cape: King Sabata Dalindyebo(EC157) - Investment Monitoring for 3rd Quarter ended 31 March 2021

Muni			Investment							Timing of	Interest	Interest	Balance	Partial/Premature	Investment	Balance
Investment Investment	Start	Planned	Term Term	Commission Commission		Capital		Investment	Type of	Interest	Rate	Accrued	at Begin	Withdrawal	Top Up	at End
No Ref No	Date	End Date	Number Unit	Paid Recipient	Committed	Guarantee Investment Type	Investment Group	Institution	Interest	Payment	per Annum	this Qrt	of Qrt	this Qrt	this Qrt	of Qrt
Finance Management																
13 G	7/1/202	0 6/30/2021	1 Years	.00 0	Legally Committed	Y Deposits - Bank	Banks	FNB	Variable	Monthly	.75	330	56 166	-78		56 418
Mqanduli					5 , .					-						
14 Middle Inco	7/1/202	0 6/30/2022	1 Years	.00 00.	Self Imposed Committee	d Y Deposits - Bank	Banks	ABSA	Variable	Monthly	5.20	425	58 205	-109		58 521
Mqanduli	7/4/000		4 1/2	22.0	0.10	d V Descrite Bask	Banks	ABSA	Madabla	Manashin .	5.20					
15 Milling Pro Ngangelizwe	1/1/202	0 6/30/2022	1 Years	.00 0	Self Imposed Committee	d Y Deposits - Bank	Danks	ADSA	Variable	Monthly	5.20					
16 Urban Re	7/1/202	0 6/30/2022	1 Years	.00 0	Self Imposed Committee	d Y Deposits - Bank	Banks	FNB	Variable	Monthly	2.00					
Fire station																
17 Grant		0 6/30/2022	1 Years	.00 0	Self Imposed Committee	d Y Deposits - Bank	Banks	FNB	Variable	Monthly	2.50					
Umtata Conse 18 Metrop		0 6/30/2022	1 Years	.00 0	Self Imposed Committee	d Y Deposits - Bank	Banks	ABSA	Variable	Monthly	4.40	350	47 922	-90		48 182
Organogram	111/202	0 0/30/2022	i iteais	.00 0	Sell imposed Committee	d i Deposits - Darik	Daliks	ADGA	valiable	wonting	4.40	330	47 522	-50		40 102
19 Developme	7/1/202	0 6/30/2022	1 Years	.00 0	Self Imposed Committee	d Y Deposits - Bank	Banks	ABSA	Variable	Monthly	5.20	16	9 500	-4		9 512
20 DOE Account	7/1/202	0 6/30/2022	1 Years	.00 0	Legally Committed	Y Deposits - Bank	Banks	FNB	Variable	Monthly	6.25	606	61 799	-143		62 262
Rural Plannin																
21 & Sur KSD Election		0 6/30/2022	1 Years	.00 0	Self Imposed Committee	d Y Deposits - Bank	Banks	ABSA	Variable	Monthly	5.20	1 139	149 011	-292		149 858
22 Road M		0 6/30/2022	1 Years	.00 0	Self Imposed Committee	d Y Deposits - Bank	Banks	ABSA	Variable	Monthly	5.20	731	128 602			129 333
Maydene Fan		0 0/00/2022	1 Total S		oon imposed commute		Danks	hoon	Valiable	moning	0.10	101	120 002			120 000
24 Extensi		8 6/30/2020	1 Years	.00 0	Legally Committed	Y Deposits - Bank	Banks	FNB	Variable	Monthly	.75					
25 Library Grant	7/1/202	0 6/30/2022	1 Years	.00 00.	Legally Committed	Y Deposits - Bank	Banks	FNB	Variable	Monthly	6.25	546	55 686	-129	1 750 000	1 806 103
Infrastructure	7/4/000		4 1/	20 0	Locally Committeed	Y Describe Desk	Banks	FNB	Madabla	Manakhi .	.75	33 744	5 146 011	-8 963	2 435 000	7 605 792
26 Skill Grant DOT -	//1/202	0 6/30/2022	1 Years	.00 0	Legally Committed	Y Deposits - Bank	Danks	PIND	Variable	Monthly	.75	33744	5 146 011	-6 903	2 435 000	/ 605 / 92
31 Taxi Ra	7/1/202	0 6/30/2022	1 Years	.00 0	Self Imposed Committee	d Y Deposits - Bank	Banks	FNB	Variable	Monthly	.75	7	17 465			17 472
UCC CMIP										,						
32 Program Fun	7/1/202	0 6/30/2022	1 Years	.00 0	Legally Committed	Y Deposits - Bank	Banks	FNB	Variable	Monthly	4.55	114 870	20 243 979	-7 540 582	24 692 000	37 510 267
Provincial																
33 grant : L Grant - LLR	//1/202	0 6/30/2022	1 Years	.00 0	Self Imposed Committee	d Y Deposits - Bank	Banks	FNB	Variable	Monthly	.75					
34 Chamber	7/1/202	0 6/30/2022	1 Years	.00 0	Self Imposed Committee	d Y Deposits - Bank	Banks	FNB	Variable	Monthly	.75					
Kei Rail																
35 Housing	7/1/202	0 6/30/2022	1 Years	.00 0	Self Imposed Committee	d Y Deposits - Bank	Banks	FNB	Fixed	Monthly	6.25	29 772	12 692	-14 855	12 022 739	12 050 348
New Brighton	7/4/000	0 6/30/2022	4 1/2	.00 0	0.10	d V Descrite Bask	Danka	CND.	Flored	Manashin .	6.25	769	77 077	-197		77 649
36 Housing Unclaimed	1/1/202	0 6/30/2022	1 Years	0 00.	Self Imposed Committee	d Y Deposits - Bank	Banks	FNB	Fixed	Monthly	0.25	709	11 011	-197		77 649
38 Group Life	7/1/202	0 6/30/2022	1 Years	.00 0	Self Imposed Committee	d Y Deposits - Bank	Banks	ABSA	Variable	Monthly	5.20	7	6 486	-3 570		2 923
Asset Finance																
39 Reserv 40 Investec Bank	7/1/202	0 6/30/2022 0 6/30/2022	1 Years 1 Years	0 00.	Self Imposed Committee Self Imposed Committee		Banks Banks	FNB Other	Fixed Variable	Monthly Monthly	6.25 6.60	44 789 2 320	386 673 280 047	-12 021 456	23 000 000	11 410 006 282 367
Demand Side	//1/202	0 0/30/2022	i tears	.00 0	Sen imposed Committee	u i Deposits - Bank	Dalino	Outer	valiable	wondny	6.60	2 320	200 047			202 307
50 Manageme	6/1/202	0 6/30/2021	1 Years	.00 0	Legally Committed	N Deposits - Bank	Banks	FNB	Variable	Monthly	.00	6 592	1 044 526	-1 691		1 049 427
Covid - 19																
51 Relief Fu	6/1/202	0 6/30/2021	1 Years	.00 0	Legally Committed	N Deposits - Bank	Banks	FNB	Variable	Monthly	.00	1 056	167 303	-271		168 088

Eastern Cape: Mhlontlo(EC156) - Investment Monitoring for 3rd Quarter ended 31 March 2021

	Muni			Investment								Timing of	Interest	Interest	Balance	Partial/Premature	Investment	Balance
le le	nvestment Investment	Start	Planned	Term Term	Commission Commission		Capital			Investment	Type of	Interest	Rate	Accrued	at Begin	Withdrawal	Top Up	at End
	No Ref No	Date	End Date	Number Unit	Paid Recipient	Committed	Guarante	ee Investment Type	Investment Group	Institution	Interest	Payment	per Annum	this Qrt	of Qrt	this Qrt	this Qrt	of Qrt
	Equitable	Date	End Date	Humber one	T did Hoopfork	Gommico	Guarante	oo invooinent type	intestition oroup	monutation	interest	raymon	porventant	this dire	order		this det	or an
	20 Share 1 Da	7/1/2019	9 6/30/2021	1 Years	.00 00.	Self Imposed Committee	- V	Deposits - Bank	Banks	FNB	Variable	Monthly	5.15	274 564	69 303 743	-39 422 487	48 684 000	78 839 820
	Electrification	111/2010	0,00,2021	1 10010	.00 0	Con imposed Commute		Deposito - Darin	During	1110	Valiable	monary	0.10	214 004	00 000 140	-00 422 401	40 004 000	10 000 020
	23 Prog	7/1/2019	9 6/30/2021	1 Years	.00 00.	Legally Committed	~	Deposits - Bank	Banks	FNB	Fixed	Monthly	6.50	53 041	5 869 870	-3 000 000	6 000 000	8 922 911
	Gcunu Lots	111/2010	0,00,2021	1 10010	.00 0	cogaily committee		Deposito - Darin	During	1110	1000	monary	0.00	00 041	0 000 010	-0 000 000	0 000 000	O DEL DIT
	24 Project	7/1/2019	9 6/30/2021	1 Years	.00 0	Self Imposed Committee	1 Y	Deposits - Bank	Banks	FNB	Variable	Monthly	5.50	3 129	564 039	-3 489		563 679
	25 LED	7/1/2019		1 Years	.00 00.	Self Imposed Committee		Deposits - Bank	Banks	FNB	Variable	Monthly	3.65	5 612	1 197 875	-5 663		1 197 824
							- <u>-</u>											
	30 Municipal IDP	7/1/2019	9 6/30/2021	1 Years	0 00.	Legally Committed	Ŷ	Deposits - Bank	Banks	FNB	Variable	Monthly	4.55	11 088	2 265 461	-11 139	536 000	2 801 410
	Revolving																	
	31 Fund	7/1/2019		1 Years	0 00.	Self Imposed Committee	1 Y	Deposits - Bank	Banks	FNB	Variable	Monthly	5.15	513 259	107 713 218	-513 259	4 050 673	111 763 891
	32 MIG	7/1/2019	9 6/30/2021	1 Years	.00 0	Legally Committed	Y	Deposits - Bank	Banks	FNB	Variable	Monthly	5.50	41 114	6 145 282	-8 520 108	10 587 000	8 253 288
	Bulk Housing																	
	33 Mhlonti	7/1/2019	9 6/30/2021	1 Years	.00 0	Self Imposed Committee	ΞY	Deposits - Bank	Banks	FNB	Variable	Monthly	5.15	3 443	734 966	-3 499		734 910
	34 MSIG	7/1/2019	9 6/30/2021	1 Years	.00 0	Legally Committed	Y	Deposits - Bank	Banks	FNB	Variable	Monthly	5.15	6	9 059	-61		9 004
	35 FMG	7/1/2019	9 6/30/2021	1 Years	.00 0	Legally Committed	Y	Deposits - Bank	Banks	FNB	Variable	Monthly	3.25	11 517	2 458 363	-15 540	3 967	2 458 307
	Investment																	
	36 Fund	7/1/2019	9 6/30/2021	1 Years	.00 00.	Self Imposed Committee	- V	Deposits - Bank	Banks	FNB	Fixed	Monthly	.00		10 000			10 000
	PUBLIC	111/2013	0/00/2021	1 Total S	.00 0	oen imposed commute		Deposito - Danie	Country	1110	T IAGG	monuny			10 000			10 000
	SECTOR																	
	37 CHEQUE	4/20/2020	0 6/30/2021	1 Years	.00 00.	Self Imposed Committee		Deposits - Bank	Banks	FNB	Fixed	Monthly	2.50	51	9 273	-360		8 964
F 14	ST CHEQUE		0/00/2021	. 10415	.00 0	Con imposed Committee		Doposito * Dalik	Diama dia			mondality	2.30	51	8213	-300		0 004

Eastern Cape: Nyandeni(EC155) - Investment Monitoring for 3rd Quarter ended 31 March 2021

Muni Investment Investment	Start	Planned	Investment Term Term	Commission Commission		Capital		Investment	Type of	Timing of Interest	Interest Rate	Interest Accrued	Balance at Begin	Partial/Premature Withdrawal	Investment Top Up	Balance at End
No Ref No	Date	End Date	Number Unit	Paid Recipient	Committed	Guarantee Investment Type	Investment Group	Institution	Interest	Payment	per Annum	this Qrt	of Qrt	this Qrt	this Qrt	of Qrt
DEVELOPME																
10 NT - STD NYANDENI -	7/1/2019	6/30/2021	24 Months	0 00.	Self Imposed Committe	ed Y Deposits - Bank	Banks	Standard Bank	Variable	Monthly	3.85	1 184	369 054			370 238
15 STD	7/1/2019	6/30/2021	24 Months	.00 0	Self Imposed Committe	ed Y Deposits - Bank	Banks	Standard Bank	Variable	Monthly	6.20	1 084	121 785			122 869
CALL																
ACCOUNT - 16 57298	7/1/2010	6/30/2021	24 Months	.00 0	Legally Committed	Y Deposits - Bank	Banks	FNB	Variable	Monthly	6.00	18 515	2 788 630	-1 190 000		1 617 145
CALL	11112012	0.00.2021	24 1101010		Logany Committee	i bopono - buik	Dunito	1165	Vanabic	montray	0.00	10010	2100000	-1100000		1011140
ACCOUNT -																
17 56539 CALL	7/1/2019	6/30/2021	24 Months	0 00.	Legally Committed	Y Deposits - Bank	Banks	FNB	Variable	Monthly	6.00	71 841	10 639 029	-1 122 874	1 000 000	10 587 996
ACCOUNT-																
18 05710 D	7/1/2019	6/30/2021	24 Months	.00 0	Self Imposed Committe	ed Y Deposits - Bank	Banks	FNB	Variable	Monthly	6.00	16 1 16	2 371 360			2 387 476
CALL ACCOUNT																
19 66463-F	7/1/2019	6/30/2021	24 Months	.00 0	Self Imposed Committe	ed Y Deposits - Bank	Banks	FNB	Fixed	Monthly	5.85	265	41 762			42 027
TIERED RATI																
20 CALL - S CORP 32 DA		6/30/2021	24 Months	0 00.	Self Imposed Committe	ed Y Deposits - Bank	Banks	Standard Bank	Variable	Monthly	2.35	5	3 650			3 655
21 EXTENS-F		6/30/2021	24 Months	.00 0	Self Imposed Committe	ed Y Deposits - Bank	Banks	FNB	Variable	Monthly	5.25	51 699	10 466 297			10 517 996
CALL																
ACOUNT 22 15704-FN	7/4/004/	6/30/2021	24 Months	.00 0	Legally Committed	Y Deposits - Bank	Banks	FNB	Variable	Monthly	6.00	221 748	26 038 824	-18 454 522	14 164 000	21 970 050
CALL	111/2016	0/30/2021	24 Montalis	.00 0	Legally Committee	i Deposits - Darik	Daliks	PND	valiable	wontrary	0.00	221740	20 030 024	10 404 022	14 104 000	21 8/0 030
ACOUNT																
23 15853-FN CALL	7/1/2019	6/30/2021	24 Months	0 00.	Legally Committed	Y Deposits - Bank	Banks	FNB	Variable	Monthly	6.00	11 834	1 741 330			1 753 164
ACCOUNT																
24 21751-F	7/1/2019	6/30/2021	24 Months	.00 0	Legally Committed	Y Deposits - Bank	Banks	FNB	Variable	Monthly	6.00	39 147	5 900 251	-467 896		5 471 502
NYANDENI - 25 FNB	7/1/2010	6/30/2021	24 Months	.00 0	Self Imposed Committe	ed Y Deposits - Bank	Banks	FNB	Fixed	Monthly	7.25	253 835	25 906 562			26 160 397
CALL	11112012	0/00/2021	24 1101010		Con imposed Committee		Danko	1165	1100	montray	1.10	200 000	20 000 002			20 100 001
ACCOUNT																
26 22551-F CALL	7/1/2019	6/30/2021	24 Months	0 00.	Self Imposed Committe	ed Y Deposits - Bank	Banks	FNB	Variable	Monthly	6.00	1 376	202 421			203 797
ACCOUNT																
27 15340-F	7/1/2019	6/30/2021	24 Months	0 00.	Legally Committed	Y Deposits - Bank	Banks	FNB	Variable	Monthly	6.00	559	82 318			82 877
CALL ACCOUNT-																
29 91951 R	7/1/2019	6/30/2021	24 Months	.00 0	Legally Committed	Y Deposits - Bank	Banks	FNB	Variable	Monthly	6.00	8 685	1 105 966			1 114 651
32 NEDBANK	7/1/2019	6/30/2021	24 Months	.00 0	Self Imposed Committe	ed Y Deposits - Bank	Banks	NEDBANK	Variable	Monthly	6.35	65 978	7 410 842			7 476 820
NEDBANK-																
33 VAT Refund4	3 7/1/2019	6/30/2021	24 Months	.00 0	Self Imposed Committe	ed Y Deposits - Bank	Banks	NEDBANK	Fixed	Monthly	7.05	242 004	28 599 185			28 841 189
34 NEDBANK	7/1/2019	6/30/2021	24 Months	.00 0	Legally Committed	Y Deposits - Bank	Banks	NEDBANK	Variable	Monthly	6.35	299 438	34 551 162			34 850 600
32 DAY 35 NOTICE - STI	7/1/2010	6/30/2021	24 Months	.00 0	Self Imposed Committe	ed Y Deposits - Bank	Banks	Standard Bank	Variable	Monthly	6.50	13 790	1 393 536			1 407 326
CAPITAL	5 1/1/2016	0/30/2021	24 Montalis		Sen imposed Committee	o i Deposits - Dalik	Daliks	Standard bank	valiable	wontry	0.00	13 / 50	1 353 330			1407 320
RESERVE																
36 CALL Disaster	5/1/2020	6/30/2021	14 Months	0 00.	Legally Committed	Y Deposits - Bank	Banks	NEDBANK	Variable	Monthly	7.00	805 769	85 803 592			86 609 361
37 Relieef Gra	8/1/2020	6/30/2021	10 Months	.00 0	Legally Committed	N Deposits - Bank	Banks	NEDBANK	Fixed	Monthly	3.60	7 526	845 330			852 856
REVOLVING																
40 STD CALL	7/1/2019	6/30/2021	24 Months	0 00.	Self Imposed Committe	ed Y Deposits - Bank	Banks	Standard Bank	Variable	Monthly	3.85	956	297 860			298 816
ACCOUNT																
60 80237-	7/1/2019	6/30/2021	24 Months	0 00.	Self Imposed Committe	ed Y Deposits - Bank	Banks	Standard Bank	Variable	Monthly	6.20	48 903	6 086 208			6 135 111
CALL ACCOUNT -																
75 FNB		6/30/2021	24 Months	.00 0	Self Imposed Committe	ed Y Deposits - Bank	Banks	FNB	Variable	Monthly	4.30	49	18 939			18 988
ERADICATIO																
90 N OF BUCKE	7/1/2019	6/30/2021	24 Months	0 00.	Self Imposed Committe	ed Y Deposits - Bank	Banks	Standard Bank	Variable	Monthly	4.30	4 056	938 606			942 662
Figures																

Finalised as at 2021/05/05

Eastern Cape: Matatiele(EC441) - Investment Monitoring for 3rd Quarter ended 31 March 2021

Muni			vestment Term Term			0			the second second		Timing of	Interest	Interest	Balance	Partial/Premature	Investment	Balance
No Ref No Date		Planned End Date	Number Unit	Commission Commission Paid Recipient		Capital	Investment Type	Investment Group	Investment Institution	Type of Interest	Interest Payment	Rate per Annum	Accrued this Qrt	at Begin of Qrt	Withdrawal this Qrt	Top Up this Qrt	at End of Qrt
	7/1/2020		12 Months	.00 I		N	Listed Corporate Bonds		FNB	Fixed	Monthly	3.98	uns Qit	orqit	uiis Qit	uns Qit	orun
	7/1/2020		12 Months	.00 1		N	Listed Corporate Bonds		FNB	Fixed	Monthly	4.00	56 986	20 173 151	-20 230 137		
037881006129-	//1/2020	6/30/2021	12 Monuts	.001	Not Committed	IN .	Listed Corporate Bonds	Danks	FIND	Fixed	wonuniy	4.00	20,900	20173151	-20 230 137		
3 000017 7	7/1/2020	6/30/2021	12 Months	.00 0	Legally Committed	Y	Deposits - Bank	Banks	NEDBANK	Fixed	Monthly	4.36	64 745		-40 000 000	40 000 000	64 745
	3/12/2021	6/15/2021	3 Months	.00 0	Not Committed	Y	Deposits - Bank	Banks	NEDBANK	Fixed	Monthly	4.30	123 785		-50 000 000	50 000 000	123 785
03/788100612 5 9-000004 7/	7/1/2020	6/30/2021	12 Months	.00 0	Not Committed	N	Deposits - Bank	Banks	NEDBANK	Fixed	Monthly	3.25	471 465	51 629 222	-70 684 408	226 581 109	207 997 388
03/788109662																	
6 4-000001 7/ 03/788112079	7/1/2020	6/30/2021	12 Months	00.	Not Committed	N	Deposits - Bank	Banks	NEDBANK	Fixed	Monthly	3.25	25 798	2 570 039			2 595 837
7 7 7 7 03/788113449	7/1/2020	6/30/2021	12 Months	.00 0	Not Committed	N	Deposits - Bank	Banks	NEDBANK	Fixed	Monthly	3.50	44 708	4 459 700	-5 151 269	5 972 105	5 325 244
	7/1/2020	6/30/2021	12 Months	.00 0	Not Committed	N	Deposits - Bank	Banks	NEDBANK	Fixed	Monthly	3.25	398	53 695			54 093
96 7	7/1/2020	6/30/2021	12 Months	.00 0	Not Committed	N	Deposits - Bank	Banks	NEDBANK	Fixed	Monthly	3.25	2 668	267 392			270 060
03/788100612 10 9-000006 7/	7/1/2020	6/30/2021	12 Months	.00 0	Not Committed	N	Deposits - Bank	Banks	NEDBANK	Fixed	Monthly	3.25	58 122	6 266 553			6 324 675
03/788100612																	
11 9-000013 7/ 03/788116045	7/1/2020	6/30/2021	12 Months	00.	Not Committed	N	Deposits - Bank	Banks	NEDBANK	Fixed	Monthly	8.05		580 904	-580 904		
12 4-000001 7/	7/1/2020	6/30/2021	12 Months	.00 0	Not Committed	N	Deposits - Bank	Banks	NEDBANK	Fixed	Monthly	3.25	687	91 586			92 273
13 62215611121 7	7/1/2020	6/30/2021	12 Months	.00 0	Self Imposed Committed	N	Deposits - Bank	Banks	FNB	Fixed	Monthly	5.15	9 157	1 951 656			1 960 813
14 62286478906 7	7/1/2020	6/30/2021	12 Months	.00 0	Not Committed	N	Deposits - Bank	Banks	FNB	Fixed	Monthly	5.15	2 786	593 913			596 699
15 62175310045 7/ 068600704/00	7/1/2020	6/30/2021	12 Months	00.	Not Committed	N	Deposits - Bank	Banks	FNB	Fixed	Monthly	5.15	901	191 881			192 782
16 1 6	6/1/2020	6/30/2021	1 Years	.00 0	Not Committed	N	Deposits - Bank	Banks	Standard Bank	Fixed	Monthly	5.20	112 506	34 884 582		13 700 000	48 697 088
068600704/00 17 2 7/	7/1/2020	6/30/2021	12 Months	.00 0	Not Committed	N	Deposits - Bank	Banks	Standard Bank	Fixed	Monthly	5.20	46 294	10 982 182			11 028 476
068600704/00											<i>.</i>						
	7/1/2020	6/30/2021	12 Months	.00 0	Not Committed	N	Deposits - Bank	Banks	Standard Bank	Fixed	Monthly	5.89	289 565	20 710 927			21 000 492
068600704/00 19 4 7/	7/1/2020	0/00/0004	12 Months	.00 0	Not Committed	N	Deposits - Bank	Banks	Standard Bank	Fixed	Monthly	4.55					
037881006129-	1/1/2020	6/30/2021	12 Monuts	.001	Not Committed	N	Deposits - Darik	Danks	Standard Bank	Fixed	wonuniy	4.00					
	7/1/2020	6/30/2021	12 Months	.00.0	Not Committed	Ν	Deposits - Bank	Banks	NEDBANK	Fixed	Monthly	4.00		4 191 452	-4 191 452		
	7/1/2020	6/30/2021	12 Months	.00 0	Not Committed	N	Deposits - Bank	Banks	NEDBANK	Fixed	Monthly	3.25	5 617	757 457			763 074
	7/1/2020		12 Months	00.0		N	Deposits - Bank	Banks	FNB	Fixed	Monthly	4.00					
	12/0/2020	3/10/2021	3 Months	.00 0	Legally Committed	Y	Listed Corporate Bonds	Banke	NEDBANK	Fixed	Monthly	4.36	406 137	50 137 370	-50 543 506		1
037881006129-															-50 290 753		
24 0015 12/1 jures	2/10/2020	12/29/2021	1 Years	.00 0	Legally Committed	Y	Listed Corporate Bonds	Banks	NEDBANK	Fixed	Monthly	4.25	162 822	50 127 932	-50 290 753		1

Eastern Cape: Mbizana(EC443) - Investment Monitoring for 3rd Quarter ended 31 March 2021

Muni			Investment							Timing of	Interest	Interest	Balance	Partial/Premature	Investment	Balance
Investment Investment	Start	Planned	Term Term	Commission Commission		Capital		Investment	Type of	Interest	Rate	Accrued	at Begin	Withdrawal	Top Up	at End
No Ref No	Date	End Date	Number Unit	Paid Recipient	Committed	Guarantee Investment Type	Investment Group	Institution	Interest	Payment	per Annum	this Qrt	of Qrt	this Qrt	this Qrt	of Qrt
1 62852108531	7/1/20	20 6/30/2021	12 Months	.00 N/A	Legally Committee	d N Deposits - Bank	Banks	FNB	Variable	Monthly	2.50	26 500	4 288 496			4 314 996
2 62816769220	7/1/20	20 6/30/2021	12 Months	.00 N/A	Legally Committee	d N Deposits - Bank	Banks	FNB	Variable	Monthly	2.50	4 856	786 252			791 108
3 62550715828	7/1/20	20 6/30/2021	12 Months	.00 N/A	Legally Committee	d N Deposits - Bank	Banks	FNB	Variable	Monthly	2.50		1 774 612	-316 678		1 457 934
4 62550717767	7/1/20	20 6/30/2021	12 Months	.00 N/A	Legally Committee	d N Deposits - Bank	Banks	FNB	Variable	Monthly	2.50		5 255 460	-13 030 693	25 280 000	17 504 767
5 62028477992	7/1/20	20 6/30/2021	12 Months	.00 N/A	Legally Committee	d N Deposits - Bank	Banks	FNB	Variable	Monthly	2.50		326 814 505	-68 163 838	69 535 000	328 185 667
6 62459758078	7/1/20	20 6/30/2021	12 Months	.00 N/A	Legally Committee	d N Deposits - Bank	Banks	FNB	Variable	Monthly	2.50	60 469	11 165 839	-5 780 209	13 202 000	18 648 099
7 62816773073	7/1/20	20 6/30/2021	12 Months	.00 N/A	Legally Committee	d N Deposits - Bank	Banks	FNB	Variable	Monthly	2.50	2 372	1 077 936	-1 077 936		2 372

Free State: Letsemeng(FS161) - Investment Monitoring for 3rd Quarter ended 31 March 2021

In	Muni vestment Investment No Ref No	Start Date	Planned End Date	Investment Term Term Number Unit	Commission Commission Paid Recipient		Capital Guarantee Investment Type	Investment Group	Investment Institution	Type of Interest	Timing of Interest Payment	Interest Rate per Annum	Interest Accrued this Qrt	Balance at Begin of Qrt	Partial/Premature Withdrawal this Qrt	Investment Top Up this Qrt	Balance at End of Qrt
	1 absa-2218	1/1/20	21 3/31/2021	2 Months	.00 0	Not Committed	Y Deposits - Bank	General Public	ABSA	Fixed	Quarterly	.00	2 178	191 134	-2 209		191 103
	2 nedbank-0003	3 1/1/20	21 3/31/2021	1 Months	.00 0	Not Committed	Y Deposits - Bank	General Public	Nedbank	Fixed	Quarterly	.00	179	16 035			16 214
	3 absa-3129	1/1/20	21 3/31/2021	2 Months	.00 0	Not Committed	Y Deposits - Bank	General Public	ABSA	Fixed	Quarterly	.00	31 476	2 997 577	-1 000 000		2 029 053
	4 fnb-0528	1/1/20	21 3/31/2021	2 Months	.00 0	Not Committed	Y Deposits - Bank	General Public	FNB	Fixed	Quarterly	.00	133	16 035			16 168

Free State: Xhariep(DC16) - Investment Monitoring for 3rd Quarter ended 31 March 2021

1	Muni nvestment Investment No Ref No	Start Date	Planned End Date	Investment Term Term Number Unit	Commission Commission Paid Recipient	Committed	Capital Guarantee Investment Type	Investment Group	Investment Institution	Type of Interest	Timing of Interest Payment	Interest Rate per Annum	Interest Accrued this Qrt	Balance at Begin of Qrt	Partial/Premature Withdrawal this Qrt	Investment Top Up this Qrt	Balance at End of Qrt
	1 9309672913	7/10/20	15 3/31/2021	6 Years	00.	Not Committed	Y Deposits - Bank	Banks	ABSA	Fixed	Monthly	2.30	21 054	3 705 482			3 726 536
	2 7662022528	7/14/20	17 3/31/2021	4 Years	.00 0	Not Committed	Y Deposits - Bank	Banks	NEDBANK	Fixed	Monthly	3.30	771	94 486			95 257
	3 9358190966	5/25/202	20 3/31/2021	10 Months	00.	Not Committed	Y Deposits - Bank	Banks	ABSA	Fixed	Monthly	4.20	105 437	15 024 328	-14 000 000	9 500 000	10 629 765

Free State: Matjhabeng(FS184) - Investment Monitoring for 3rd Quarter ended 31 March 2021

Muni Investment Investment No Ref No	Start Date	Planned End Date	Investment Term Term Number Unit	Commission Commission Paid Recipient		Capital Guarantee Investment Typ	pe Investment Group	Investment Institution	Type of Interest	Timing of Interest Payment	Interest Rate per Annum	Interest Accrued this Qrt	Balance at Begin of Qrt	Partial/Premature Withdrawal this Qrt	Investment Top Up this Qrt	Balance at End of Qrt
2 9094617107	6/10/200	02 6/30/2013	11 Years	.00 0	Legally Committed	Y Securities - National Y	onal Government Banks	ABSA	Variable	Monthly	6.45	110 764	2 476	-256 595 031	359 003 358	102 521 567
4 9106684115	5/6/201	03 6/30/2013	10 Years	.00 0	Legally Committed	Y Securities - National Y	onal Government Banks	ABSA	Variable	Monthly	6.45	3	2 500			2 503
5 9106684157	5/6/201	03 6/30/2013	10 Years	.00 0	Legally Committed	Y Securities - National Y	onal Government Banks	ABSA	Variable	Monthly	1.60	1	1 050			1 051
6 9106684238	5/6/201	3 6/30/2013	10 Years	.00 0	Legally Committed	Y Securities - National Y	onal Government Banks	ABSA	Variable	Monthly	6.45	2	1 248			1 250
7 9111141338	9/4/201	03 6/30/2013	10 Years	.00 0	Legally Committed	Y Securities - National Y	onal Government Banks	ABSA	Variable	Monthly	3.80	1	1 110			1 111
8 9123515666	6/29/201	6/30/2013	9 Years	.00 0	Legally Committed	Y Securities - National	onal Government Banks	ABSA	Variable	Monthly	1.95	1	1 050			1 051

Free State: Nala(FS185) - Investment Monitoring for 3rd Quarter ended 31 March 2021

Muni		Investment							Timing of	Interest	Interest	Balance	Partial/Premature	Investment	Balance
Investment Investment Sta	art Planned	Term Term	Commission Commission	Capital	I		Investment	Type of	Interest	Rate	Accrued	at Begin	Withdrawal	Top Up	at End
No Ref No Da	te End Dat	e Number Unit	Paid Recipient	Committed Guaran	ntee Investment Type	Investment Group	Institution	Interest	Payment	per Annum	this Qrt	of Qrt	this Qrt	this Qrt	of Qrt
1 INV-SENWES	6/30/2006 6/30/2	030 24 Years	.00 0	Not Committed N	Listed Corporate Bond	is Other	SENWES LTD	Variable	Annually	.00		112 280			112 280
Figures															

Free State: Tokologo(FS182) - Investment Monitoring for 3rd Quarter ended 31 March 2021

Muni Investment Investm No Ref No		anned	ivestment Term Term Number Unit	Commission Commission Paid Recipient	Committed	Capital Guarantee Investme	Int Type Investment Group	Investment Institution	Type of Interest	Timing of Interest Payment	Interest Rate per Annum	Interest Accrued this Qrt	Balance at Begin of Qrt	Partial/Premature Withdrawal this Qrt	Investment Top Up this Qrt	Balance at End of Qrt
1 2	3/1/2021 6	6/30/2021	4 Months	.00 0	Not Committed	N Deposits	Bank Banks	FNB	Variable	Monthly	7.37		1 573 993	-3 476 231	11 617 231	9 714 993
2 3	3/1/2021 6	6/30/2021	4 Months	.00 0	Not Committed	N Deposits	Bank Banks	FNB	Variable	Monthly	7.37		372 764	-5 146 000	16 200 000	11 426 764
3 4	3/1/2021 6	6/30/2021	4 Months	.00 0	Not Committed	N Deposits	Bank Banks	FNB	Variable	Monthly	7.37	47	10 145	-47	47	10 192
4 5	3/1/2021 6	6/30/2021	4 Months	.00 0	Not Committed	N Deposits	Bank Banks	FNB	Variable	Monthly	7.37	108	70 536			70 644
5 6	3/1/2021 6	6/30/2021	4 Months	.00 0	Not Committed	N Deposits	Bank Banks	FNB	Variable	Monthly	7.37	300	176 635			176 935
6 7	3/1/2021 6	6/30/2021	4 Months	.00 0	Not Committed	N Deposits	Bank Banks	FNB	Variable	Monthly	7.37	173	70 465			70 638

Free State: Lejweleputswa(DC18) - Investment Monitoring for 3rd Quarter ended 31 March 2021

Muni			Investment							Timing of	Interest	Interest	Balance	Partial/Premature	Investment	Balance
Investment Investment	Start	Planned	Term Term	Commission Commission		Capital		Investment	Type of	Interest	Rate	Accrued	at Begin	Withdrawal	Top Up	at End
No Ref No	Date	End Date	Number Unit	Paid Recipient	Committed	Guarantee Investment Type	Investment Group	Institution	Interest	Payment	per Annum	this Qrt	of Qrt	this Qrt	this Qrt	of Qrt
1 4094589145	7/27/20	18 8/27/2018	1 Months	.00 0	Legally Committed	N Deposits - Bank	Banks	ABSA	Variable	Monthly	6.00		20 000 000			20 000 000
2 4094767743	2/3/202	20 3/3/2020	1 Months	.00 0	Legally Committed	N Deposits - Bank	Banks	ABSA	Variable	Monthly	7.50		50 000 000			50 000 000

Free State: Dihlabeng(FS192) - Investment Monitoring for 3rd Quarter ended 31 March 2021

Muni			Investment							Timing of	Interest	Interest	Balance	Partial/Premature	Investment	Balance
Investment Investment	Start	Planned	Term Term	Commission Commission		Capital		Investment	Type of	Interest	Rate	Accrued	at Begin	Withdrawal	Top Up	at End
No Ref No	Date	End Date	Number Unit	Paid Recipient	Committed	Guarantee Investment Type	Investment Group	Institution	Interest	Payment	per Annum	this Qrt	of Qrt	this Qrt	this Qrt	of Qrt
0.0	1/1/20	021 3/31/2021	3 Months	.00 1	Self Imposed Committe	ed Y Deposits - Bank	Other	1	Variable	Monthly	.00					
Elauroo																

Free State: Maluti-a-Phofung(FS194) - Investment Monitoring for 3rd Quarter ended 31 March 2021

h	Muni ivestment Investment No Ref No	Date	Planned End Date	Investment Term Term Number Unit	Commission Commission Paid Recipient	Committed	Capital Guarantee Investment Type	Investment Group	Investment Institution	Type of Interest	Timing of Interest Payment	Interest Rate per Annum	Interest Accrued this Qrt	Balance at Begin of Qrt	Partial/Premature Withdrawal this Qrt	Investment Top Up this Qrt	Balance at End of Qrt
	1 5926	4/12/2003	6/30/2015	12 Years	.00 SANLAM	Legally Committed		Other	SANLAM	Variable	Monthly	1.00	393 131				393 131
	2 50189057	10/26/2001	6/30/2015	14 Years	.00 SANLAM	Legally Committed		Other	SANLAM	Variable	Monthly	1.00	2 299 584				2 299 584
	3 11690236x2	12/1/1990	6/30/2015	25 Years	.00 SANLAM	Legally Committed	N Deposits - Bank	Other	SANLAM	Variable	Monthly	1.00	393 511				393 511
	4 62027358292	8/21/2001	6/30/2015	14 Years	.00 FNB	Legally Committed	N Deposits - Bank	Banks	FNB	Variable	Monthly	1.00	13 497	59	-13 533		23
	5 62387689824	5/31/2012	6/30/2015	3 Years	.00 FNB	Legally Committed	N Deposits - Bank	Banks	FNB	Variable	Annually	1.00	11 808	66	-11 872		2
	6 62199534580	6/10/2008	6/30/2015	7 Years	.00 FNB	Legally Committed	N Deposits - Bank	Banks	FNB	Variable	Monthly	1.00	20 602	114	-20 716		
	7 62212896346	2/3/2009	6/30/2015	6 Years	.00 FNB	Legally Committed	N Deposits - Bank	Banks	FNB	Variable	Monthly	1.00	5 661	6 248	-346 926	335 017	
	8 348526407	7/10/2008	6/30/2015	7 Years	.00 Standard Bank	Legally Committed	N Deposits - Bank	Banks	Standard Bank	Variable	Monthly	1.00	89 052	89	-89 000		141
	9 62756806661	4/30/2018	12/31/2020	3 Years	.00 FNB	Legally Committed	N Deposits - Bank	Banks	FNB	Variable	Monthly	1.00	88				88
	10 9358605812	6/1/2020	6/30/2020	1 Years	.00 ABSA	Legally Committed	N Deposits - Bank	Banks	FNB	Variable	Monthly	1.00	90 046 821	543 038	-207 400 465	148 000 000	31 189 394
	11 348526407	8/1/2020	12/31/2020	1 Years	.00 Standard Bank	Legally Committed	N Deposits - Bank	Banks	Standard Bank	Variable	Monthly	1.00	102 508 048	882 418	-2 508 048	50 000 000	150 882 418
	12 7881162791	12/1/2020	1/31/2021	1 Years	.00 Nedbank	Legally Committed	N Deposits - Bank	Banks	NEDBANK	Variable	Monthly	1.00	70 134 630	560 106	-45 494 807	2 500 000	27 699 929
	13 480823938	12/1/2020	6/30/2021	1 Years	.00 Standard Bank	Legally Committed	N Deposits - Bank	Banks	Standard Bank	Variable	Monthly	1.00	37 175 963		-28 020 200		9 155 763
Fig	ures																

Free State: Thabo Mofutsanyana(DC19) - Investment Monitoring for 3rd Quarter ended 31 March 2021

Muni Investment Investment No Ref No	Start Date	Planned End Date	Investment Term Term Number Unit	Commission Commission Paid Recipient		Capital Guarantee Inves	stment Type	Investment Group	Investment Institution	Type of Interest	Timing of Interest Payment	Interest Rate per Annum	Interest Accrued this Qrt	Balance at Begin of Qrt	Partial/Premature Withdrawal this Qrt	Investment Top Up this Qrt	Balance at End of Qrt
1 50	1/1/202	21 1/31/2021	1 Months	.00 0	Not Committed	Y Depos	sits - Bank	Banks	ABSA	Variable	Monthly	.00	244	35 191			35 435
2 40	1/1/202	21 1/31/2021	1 Months	.00 0	Not Committed	Y Depos	sits - Bank	Banks	ABSA	Variable	Monthly	5.70	363	43 543			43 906
3 40	1/1/202	21 1/31/2021	1 Months	.00 0	Not Committed	Y Depos	sits - Bank	Banks	ABSA	Variable	Monthly	.00	36 254	3 451 445	-2 000 000		1 487 699
4 40	1/1/202	21 1/31/2021	1 Months	.00 0	Not Committed	Y Depos	sits - Bank	Banks	ABSA	Variable	Monthly	.00	159 511	397 248	-10 000 000	30 000 000	20 556 759
5 40	1/1/202	21 1/31/2021	1 Months	.00 0	Not Committed	Y Depos	sits - Bank	Banks	ABSA	Variable	Monthly	.00	25 876	3 015 681			3 041 557
6 50	1/1/202	21 1/31/2021	1 Months	.00 0	Not Committed	Y Depos	sits - Bank	Banks	NEDBANK	Fixed	Monthly	.00	49 820	15 358 360	-15 408 180		
7 50	1/1/202	21 1/31/2021	1 Months	.00 0	Not Committed	Y Depos	sits - Bank	Banks	NEDBANK	Variable	Monthly	.00	109 477	5 142 854	15 408 180		20 660 511

Free State: Mafube(FS205) - Investment Monitoring for 3rd Quarter ended 31 March 2021


Mu Investment Inve No Ref	estment	Start Date	Planned End Date	Investment Term Term Number Unit	Commission Commission Paid Recipient	Committed	Capital Guarantee In	vestment Type	Investment Group	Investment Institution	Type of Interest	Timing of Interest Payment	Interest Rate per Annum	Interest Accrued this Qrt	Balance at Begin of Qrt	Partial/Premature Withdrawal this Qrt	Investment Top Up this Qrt	Balance at End of Qrt
			2 12/31/2019 7 12/31/2019	17 Years 11 Years	00. 00.	Self Imposed Commit Self Imposed Commit		eposits - Bank eposits - Bank	Banks Banks	ABSA ABSA	Variable Variable	Monthly Monthly	.00. 00.	183	251 33 096		1 038	251 34 317
3 92-3	3238-7538	9/15/200	9 12/31/2019	9 Years	00.	Self Imposed Commit	ted Y De	eposits - Bank	Banks	ABSA	Variable	Monthly	.00		611			611
4 62-8	8173-94901	7/1/202	0 3/31/2021	1 Years	I 00.	Self Imposed Commit	ted Y De	eposits - Bank	Banks	FNB	Variable	Monthly	.00	56 346	4 441 214	-70 920 935	85 736 000	19 312 625
5 62-8	8502-14778	7/1/202	0 3/31/2021	1 Years	00.	Self Imposed Commit	ted Y De	eposits - Bank	Banks	FNB	Variable	Monthly	.00	107 891	15 260 711	-25 489 232	35 400 000	25 279 370

Free State: Moqhaka(FS201) - Investment Monitoring for 3rd Quarter ended 31 March 2021

Muni Investment Inves No Ref N	stment Start		ned	estment Term Term Number Unit	Commission Commission Paid Recipient	Committed	Capital Guarantee Investment Type	Investment Group	Investment Institution	Type of Interest	Timing of Interest Payment	Interest Rate per Annum	Interest Accrued this Qrt	Balance at Begin of Qrt	Partial/Premature Withdrawal this Qrt	Investment Top Up this Qrt	Balance at End of Qrt
1 2075	314898 7	/7/2015 6/	30/2020	5 Years	.00 0	Self Imposed Committ	ed Y Deposits - Bank	Banks	ABSA	Fixed	Annually	6.00	38	4 731			4 769
2 2058	247882 7	/1/2014 6/	30/2020	6 Years	.00 0	Self Imposed Committ	ed Y Deposits - Bank	Banks	ABSA	Fixed	Annually	7.00		99 910			99 910
3 9131	901443 7	/1/2014 6/	30/2020	6 Years	.00 0	Self Imposed Committ	ed Y Deposits - Bank	Banks	ABSA	Variable	Monthly	.00	227 689	60 545 874	-67 000 000	46 604 000	40 377 563

Free State: Ngwathe(FS203) - Investment Monitoring for 3rd Quarter ended 31 March 2021

Inve			Planned End Date	Investment Term Term Number Unit	Commission Commission Paid Recipient	Committed	Capital Guarantee Investr	ment Type Investment Group	Investme Institution		Timing of Interest Payment	Interest Rate per Annum	Interest Accrued this Qrt	Balance at Begin of Qrt	Partial/Premature Withdrawal this Qrt	Investment Top Up this Qrt
	2 71038146801	8/10/2002	6/30/2021	19 Years	.00 0	Not Committed	Y Deposit	ts - Bank Banks	FNB	Fixed	Annually	5.00		61 923		
	3 040571573X1	4/1/2003	6/30/2021	18 Years	.00 0	Not Committed	Y Deposit	ts - Bank Insurance Companies	and Private Pension Funds Sanlam	Fixed	Annually	6.00		507 861		
	4 9253832988	10/12/2010	6/30/2021	11 Years	.00 0	Not Committed	Y Deposit	ts - Bank Banks	ABSA	Variable	Monthly	5.35	237 324	53 936 631	-183 400 000	177 380 000
	5 9253833502	10/12/2010	6/30/2021	11 Years	.00 0	Not Committed	Y Deposit	ts - Bank Banks	ABSA	Fixed	Monthly	5.35	120 759	12 109 963		13 000 000
	6 9253833764	10/12/2010	6/30/2021	11 Years	.00 0	Not Committed	Y Deposit	ts - Bank Banks	ABSA	Fixed	Monthly	4.05	17	13 937		
	7 9253835643	10/12/2010	6/30/2021	11 Years	.00 0	Not Committed	Y Deposit	ts - Bank Banks	ABSA	Fixed	Monthly	4.15	1	1 131		
	8 9286271167	7/25/2013	6/30/2021	8 Years	.00 0	Not Committed	Y Deposit	ts - Bank Banks	ABSA	Fixed	Monthly	4.30	1 409	247 976		
	9 9286271086	7/25/2013	6/30/2021	8 Years	.00 0	Not Committed	Y Deposit	ts - Bank Banks	ABSA	Fixed	Monthly	4.70	570	100 344		
	10 U0063385252	4/12/2003	6/30/2021	18 Years	.00 0	Not Committed	Y Deposit	ts - Bank Insurance Companies	and Private Pension Funds Sanlam	Fixed	Annually	.00		249 316		
	11 U005920953	4/12/2003	6/30/2021	18 Years	.00 0	Not Committed	Y Deposit	ts - Bank Insurance Companies	and Private Pension Funds Sanlam	Fixed	Annually	.00		144 521		
Figure	8															




Free State: Fezile Dabi(DC20) - Investment Monitoring for 3rd Quarter ended 31 March 2021

Muni Investment Investmen No Ref No	t Start Date	Planned End Date	Investment Term Term Number Unit	Commission Commission Paid Recipient	Committed	Capital Guarantee Investment Type	Investment Group	Investment Institution	Type of Interest	Timing of Interest Payment	Interest Rate per Annum	Interest Accrued this Qrt	Balance at Begin of Qrt	Partial/Premature Withdrawal this Qrt	Investment Top Up this Qrt	Balance at End of Qrt
1 728800916	5 1/1/20	21 3/31/2021	3 Months	.00 0	Legally Committe	ed Y Deposits - Bank	Banks	NEDBANK	Variable	Monthly	3.00	584 433	12 351 576			12 936 009
2 206739036	3 1/1/20	21 3/31/2021	3 Months	.00 0	Legally Committe	ed Y Deposits - Bank	Banks	ABSA	Variable	Monthly	3.80	802 255	12 980 133			13 782 388
3 206868189	2 1/1/20	21 3/31/2021	3 Months	.00 0	Legally Committe	ed Y Deposits - Bank	Banks	ABSA	Variable	Monthly	3.80	549 305	9 154 847			9 704 152
728670534 4 8 728670534	1/1/20	21 3/31/2021	3 Months	.00 0	Legally Committe	ed Y Deposits - Bank	Banks	Standard Bank	Variable	Monthly	4.30	1 067 687	16 337 412			17 405 099
5 5	1/1/20	21 3/31/2021	3 Months	.00 0	Legally Committe	ed Y Deposits - Bank	Banks	Standard Bank	Variable	Monthly	4.30	994 065	12 169 605			13 163 670
728670534 6 0	01 1/1/20	21 3/31/2021	3 Months	.00 0	Legally Committe	ed Y Deposits - Bank	Banks	Standard Bank	Variable	Monthly	4.30	986 921	13 719 074			14 705 995

Gauteng: City of Ekurhuleni(EKU) - Investment Monitoring for 3rd Quarter ended 31 March 2021

Muni Investment Investment No Ref No	Start Date	Planned End Date	Investment Term Term Number Unit	Commission Commission Paid Recipient		Capital Suarantee Investment Type	Investment Group	Investment Institution	Type of Interest	Timing of Interest Payment	Interest Rate per Annum	Interest Accrued this Qrt	Balance at Begin of Qrt	Partial/Premature Withdrawal this Qrt	Investment Top Up this Qrt
1 2070663319	9/2/2010	3/31/2021	10 Years	.00 0	Not Committed Y	/ Deposits - Bank	Other	Investec	Variable	Annually	6.85	1 832 878	221 281 583		
2 3000038374	3 11/13/1998	3/31/2021	22 Years	.00 0	Legally Committed Y	 Guaranteed Endowment Policies (sinking) 	Other	Investec	Fixed	Annually	9.23	18 351 055	789 637 214	-750 000 000	23 263 212
3 1400138799	2/29/2012	6/30/2021	9 Years	.00 1	Not Committed Y	/ Deposits - Bank	Other	Stanlib	Fixed	Annually	.00	56 870	5 984 608		
4 338	8/2/2000	6/30/2021	20 Years	.00 1	Not Committed Y	/ Deposits - Bank	Banks	RMB	Variable	Annually	13.25		12 602 192		
5 RU50045621	4 10/1/1998	6/30/2021	22 Years	.00 0	Not Committed Y	/ Deposits - Bank	Banks	RMB	Fixed	Annually	6.07	407 924	45 136 380		
6 356	10/30/1998	6/30/2021	22 Years	.00 1	Not Committed Y	/ Deposits - Bank	Banks	RMB	Variable	Annually	14.76	302 065	33 423 150		
8 18552276	12/18/2012	5/1/2024	11 Years	.00 0	Legally Committed Y	Guaranteed Endowment Policies (sinking)	Banks	NEDBANK	Fixed	Annually	8.24	13 166 967	636 676 311		19 514 196
9 Z25	5/18/1994	6/30/2021	27 Years	.00 1	Legally Committed Y	/ Deposits - Bank	Other	Rand Airport	Fixed	Annually	.00		4 000 000		
10 ran	5/18/1994	6/30/2021	27 Years	.00 1	Not Committed Y	/ Municipal Bonds	Other	Municipal Entities	Variable	Annually	.00		106		
03/72885111															
11 2/000038	8/18/2016	3/31/2021	4 Years	00.	Not Committed Y	/ Deposits - Bank	Banks	NEDBANK	Fixed	Monthly	7.85		906 222		
Figures															



Gauteng: City of Johannesburg(JHB) - Investment Monitoring for 3rd Quarter ended 31 March 2021

Muni Investment Investment No Ref No		l Planned End Date	nvestment Term Term Number Unit	Commission Commission Paid Recipient	Committed	Capital Guarantee Investment Type	Investment Group	Investment Institution	Type of Interest	Timing of Interest Payment	Interest Rate per Annum	Interest Accrued this Qrt	Balance at Begin of Qrt	Partial/Premature Withdrawal this Qrt	Investment Top Up this Qrt
SINKING 1 FUND	1/15/2006	6/5/2023	17 Years	.00 Not applicable	Not Committed	Y Guaranteed Endowment Policies (sinking)	Other	STANDARD BANK	Variable	Annually	.00		2 974 680 726		



Gauteng: City of Tshwane(TSH) - Investment Monitoring for 3rd Quarter ended 31 March 2021

Muni tment Investment No Ref No	Start Planned Date End Date	Investment Term Term Number Unit	Commission Commission Paid Recipient		tee Investment Type	Investment Group	Investment Institution	Type of Interest	Timing of Interest Payment	Interest Rate per Annum	Interest Accrued this Qrt	Balance at Begin of Qrt	Partial/Pren Withd th
1 19	10/11/2002 6/30/2014	12 Years	.00 None	Legally Committed Y	Deposits - Bank	Banks	NEDBANK	Fixed	Semi-annually	11.04			
2 23 3 24	9/1/1993 12/31/2013 9/1/1993 12/31/2018	20 Years 25 Years	.00 None .00 None	Legally Committed Y Legally Committed Y	Municipal Bonds Municipal Bonds	Other Other	Knysna Municipality Knysna Municipality	Fixed	Semi-annually Semi-annually	16.35 16.45			
4 26	12/7/1987 12/7/2015	28 Years	.00 None	Legally Committed N	Guaranteed Endowment Policies (sinking)	Insurance Companies and Private Pension Funds	Sanlam	Variable	Annually	.00			
5 27	1/1/1988 1/1/2016	28 Years	00 None	Legally Committed N		Insurance Companies and Private Pension Funds	Sanlam	Variable	Annually	.00			
6 28	7/18/2005 6/30/2018	13 Years	.00 None	Legally Committed N		Insurance Companies and Private Pension Funds	Liberty	Variable	Annually	.00		787 960	
7 29	7/18/2006 6/30/2018	12 Years	.00 None	Legally Committed N		Insurance Companies and Private Pension Funds	Liberty	Variable	Annually	.00		2 469 933	
8 32	6/30/2004 6/30/2018	14 Years	.00 None	Legally Committed N	Deposits - Bank	Banks	ABSA	Variable	Monthly	7.14	576 100	40 235 215	
9 33	6/30/2004 6/30/2018	14 Years	.00 None	Legally Committed N	Deposits - Bank	Banks	ABSA	Variable	Monthly	7.14	546 293	14 110 155	
10 34	6/30/2004 7/1/2018	14 Years	.00 None	Legally Committed N	Deposits - Bank	Banks	ABSA	Variable	Monthly	7.14	271 352	10 656 666	
11 35	6/30/2004 7/2/2018	14 Years	.00 None	Legally Committed N	Deposits - Bank	Banks	ABSA	Variable	Monthly	7.14	2 557	237 228	
12 37	6/30/2004 12/31/2018	15 Years	.00 None	Legally Committed N	Deposits - Bank	Banks	Other	Variable	Monthly	7.30	345 672	35 086 546	
13 38	6/30/2004 6/30/2018	14 Years	.00 None	Legally Committed N	Deposits - Bank	Banks	Other	Variable	Monthly	7.30	611 081	11 414 344	
14 39	6/30/2004 7/1/2018	14 Years	.00 None	Legally Committed N	Deposits - Bank	Banks	Other	Variable	Monthly	7.30	19 718	1 497 402	
15 40	6/30/2002 9/30/2018	16 Years	.00 None	Legally Committed N	Deposits - Bank	Banks	Standard Bank	Variable	Monthly	7.46	2 449 742	126 752 954	
16 41	6/30/2002 6/30/2018	16 Years	.00 None	Legally Committed N	Deposits - Bank	Banks	Standard Bank	Variable	Monthly	7.46	30 754	3 953 711	
17 108	4/30/2006 6/30/2018	12 Years	.00 None	Legally Committed N	Deposits - Bank	Banks	Standard Bank	Variable	Monthly	6.60	757 480	38 969 184	
18 260	4/30/2013 6/30/2018	5 Years	.00 None	Legally Committed N	Deposits - Bank	Banks	Standard Bank	Variable	Monthly	6.65	1 738 020	88 764 863	
19 106	8/19/2005 6/30/2018	13 Years	.00 None	Legally Committed N	Deposits - Bank	Banks	Standard Bank	Variable	Monthly	.00			
20 283	7/1/2013 6/30/2015	2 Years	.00 None	Legally Committed N	Deposits - Bank	Banks	Standard Bank	Variable	Monthly	.00			
21 306	6/30/2014 7/31/2014	1 Months	.00 None	Legally Committed N	Deposits - Bank	Banks	Standard Bank	Variable	Monthly	5.67			
22 307	7/4/2014 6/30/2015	12 Months	.00 None	Legally Committed N	Deposits - Bank	Banks	NEDBANK	Variable	Monthly	5.50			
23 304	6/26/2014 6/30/2015	1 Years	.00 None	Legally Committed N	Deposits - Bank	Banks	ABSA	Variable	Monthly	5.65			
4 308	7/1/2014 7/31/2014	1 Months	.00 None	Legally Committed N	Deposits - Bank	Banks	Standard Bank	Variable	Monthly	5.67			
25 310	7/31/2014 9/1/2014	1 Months	.00 None	Legally Committed N	Deposits - Bank	Banks	Standard Bank	Variable	Monthly	5.78			
26 269	8/1/2014 9/1/2014	1 Months	.00 None	Legally Committed N	Deposits - Bank	Banks	Standard Bank	Variable	Monthly	5.78			
27 313	9/1/2014 9/30/2014	29 Days	.00 None	Legally Committed N	Deposits - Bank	Banks	Standard Bank	Variable	Monthly	5.85			
8 314	9/1/2014 9/30/2014	29 Days	.00 None	Legally Committed N	Deposits - Bank	Banks	Standard Bank	Variable	Monthly	5.85			
9 315	9/2/2014 9/30/2014	28 Days	.00 None	Legally Committed N	Deposits - Bank	Banks	Standard Bank ABSA	Variable	Monthly	5.85			
0 338	6/30/2015 6/30/2019 2/24/2016 6/30/2016	4 Years 4 Months	.00 None .00 None	Legally Committed N	Deposits - Bank	Banks Banks	ABSA Standard Bank	Variable Variable	Monthly Monthly	3.40 5.85	33 946		-4
1 360	2/24/2016 6/30/2016 3/16/2016 6/30/2016	4 Months 3 Months	.00 None	Legally Committed N Legally Committed N	Deposits - Bank	Banks	Standard Bank		Monthly	5.85			
2 364 3 365	3/16/2016 6/30/2016 3/29/2016 4/29/2016	3 Months 1 Months	.00 None		Deposits - Bank		NEDBANK	Variable Variable					
3 365 4 366	3/29/2016 4/29/2016 3/29/2016	1 Months 1 Months	.00 None	Legally Committed N	Deposits - Bank	Banks Banks	ABSA	Variable	Monthly Monthly	7.25 7.25			
4 300 5 367	4/4/2016 4/29/2016 4/4/2016 4/29/2016	25 Davs	00 None	Legally Committed N Legally Committed N	Deposits - Bank Deposits - Bank	Banks	ABSA	Variable	Monthly	7.25			
5 367 6 368	4/29/2016 4/29/2016 4/29/2016 5/30/2016	25 Days 1 Months	.00 None	Legally Committed N Legally Committed N	Deposits - Bank Deposits - Bank	Banks	NEDBANK	Variable	Monthly	7.24			
7 369	4/29/2016 5/30/2016 4/29/2016 5/30/2016	1 Months	.00 None	Legally Committed N	Deposits - Bank Deposits - Bank	Banks	ABSA	Variable	Monthly	7.30			
7 369 8 370	4/29/2016 5/30/2016 5/6/2016 5/12/2016	1 Months 6 Days	.00 None	Legally Committed N Legally Committed N	Deposits - Bank Deposits - Bank	Banks	NEDBANK	Variable	Monthly	7.30			
o 370 9 371	5/30/2016 5/12/2016	13 Days	.00 None	Legally Committed N	Deposits - Bank Deposits - Bank	Banks	Standard Bank	Variable	Monthly	6.90			
10 372	5/30/2016 6/13/2016	13 Days	.00 None	Legally Committed N	Deposits - Bank Deposits - Bank	Banks	ABSA	Variable	Monthly	7.25			
10 372	5/30/2016 6/13/2016	13 Days	00 None	Legally Committed N	Deposits - Bank Deposits - Bank	Banks	NEDBANK	Variable	Monthly	6.95			
12 374	6/13/2016 6/27/2016	14 Days	.00 None	Legally Committed N	Deposits - Bank Deposits - Bank	Banks	NEDBANK	Variable	Monthly	6.95			
42 374 43 375	6/13/2016 6/27/2016	14 Days 14 Days	.00 None	Legally Committed N	Deposits - Bank Deposits - Bank	Banks	Standard Bank	Variable	Monthly	6.95			
44 376	6/13/2016 6/27/2016	14 Days	.00 None	Legally Committed N	Deposits - Bank	Banks	ARSA	Variable	Monthly	7.25			
45 377	6/24/2016 6/30/2017	1 Years	.00 None	Legally Committed N	Deposits - Bank	Banks	NEDBANK	Variable	Monthly	6.85			
46 378	6/24/2016 6/30/2017	1 Years	00 None	Legally Committed N	Deposits - Bank	Banks	Standard Bank	Variable	Monthly	6.85			
17 379	7/1/2016 7/12/2016	11 Days	.00 None	Legally Committed N	Deposits - Bank	Banks	ARSA	Variable	Monthly	7.20			
48 380	7/1/2016 7/12/2016	11 Days	.00 None	Legally Committed N	Deposits - Bank	Banks	NEDBANK	Variable	Monthly	6.90			
40 381	7/1/2016 7/12/2016	11 Days	00 None	Legally Committed N	Deposits - Bank	Banks	Standard Bank	Variable	Monthly	6.90			
50 382	7/18/2016 7/29/2016	11 Days	.00 None	Legally Committed N	Deposits - Bank	Banks	ARSA	Variable	Monthly	7.20			
1 383	7/12/2016 7/29/2016	17 Days	.00 None	Legally Committed N	Deposits - Bank	Banks	ABSA	Variable	Monthly	7.25			
2 384	7/12/2016 7/29/2016	17 Days	00 None	Legally Committed N	Deposits - Bank	Banks	NEDBANK	Variable	Monthly	7.00			
3 385	7/12/2016 7/29/2016	17 Days	.00 None	Legally Committed N	Deposits - Bank	Banks	Standard Bank	Variable	Monthly	6.95			
4 386	7/29/2016 8/12/2016	13 Days	.00 None	Legally Committed N	Deposits - Bank	Banks	Standard Bank	Variable	Monthly	6.95			
5 387	7/29/2016 8/12/2016	13 Days	.00 None	Legally Committed N	Deposits - Bank	Banks	ABSA	Variable	Monthly	7.22			
6 388	7/29/2016 8/12/2016	13 Days	.00 None	Legally Committed N	Deposits - Bank	Banks	NEDBANK	Variable	Monthly	6.95			
7 389	8/12/2016 8/31/2016	19 Days	.00 None	Legally Committed N	Deposits - Bank	Banks	ABSA	Variable	Monthly	7.27			
8 390	8/12/2016 8/31/2016	19 Days	.00 None	Legally Committed N	Deposits - Bank	Banks	NEDBANK	Variable	Monthly	7.00			
9 391	8/12/2016 8/31/2016	19 Days	.00 None	Legally Committed N	Deposits - Bank	Banks	Standard Bank	Variable	Monthly	6.95			
0 392	8/29/2016 9/12/2016	13 Days	.00 None	Legally Committed N	Deposits - Bank	Banks	NEDBANK	Variable	Monthly	6.90			
1 393	8/31/2016 9/30/2016	1 Months	.00 None	Legally Committed N	Deposits - Bank	Banks	NEDBANK	Variable	Monthly	7.25			
2 394	8/31/2016 9/30/2016	1 Months	.00 None	Legally Committed N	Deposits - Bank	Banks	Standard Bank	Variable	Monthly	7.10			
3 395	8/31/2016 9/30/2016	1 Months	.00 None	Legally Committed N	Deposits - Bank	Banks	ABSA	Variable	Monthly	7.27			
4 396	9/8/2016 10/1/2016	23 Days	.00 None	Legally Committed N	Deposits - Bank	Banks	NEDBANK	Variable	Monthly	6.85			
5 397	9/8/2016 10/1/2016	23 Days	.00 None	Legally Committed N	Deposits - Bank	Banks	Standard Bank	Variable	Monthly	6.85			
6 398	9/12/2016 9/30/2016	18 Days	.00 None	Legally Committed N	Deposits - Bank	Banks	NEDBANK	Variable	Monthly	7.00			
7 399	9/30/2016 10/12/2016	12 Days	.00 None	Legally Committed N	Deposits - Bank	Banks	Standard Bank	Variable	Monthly	6.92			
400	9/30/2016 10/12/2016	12 Days	.00 None	Legally Committed N	Deposits - Bank	Banks	ABSA	Variable	Monthly	7.20			
401	9/30/2016 10/12/2016	12 Days	.00 None	Legally Committed N	Deposits - Bank	Banks	NEDBANK	Variable	Monthly	6.95			
0 402	10/13/2016 10/31/2016	18 Days	.00 None	Legally Committed N	Deposits - Bank	Banks	ABSA	Variable	Monthly	7.25			
403	10/13/2016 10/31/2016	18 Days	.00 None	Legally Committed N	Deposits - Bank	Banks	NEDBANK	Variable	Monthly	6.95			
2 404	10/13/2016 10/31/2016	18 Days	.00 None	Legally Committed N	Deposits - Bank	Banks	Standard Bank	Variable	Monthly	6.95			
3 405	10/13/2016 10/31/2016	18 Days	.00 None	Legally Committed N	Deposits - Bank	Banks	ABSA	Variable	Monthly	7.25			
406	10/13/2016 10/31/2016	18 Days	.00 None	Legally Committed N	Deposits - Bank	Banks	NEDBANK	Variable	Monthly	6.95			
5 407	10/13/2016 10/31/2016	18 Days	.00 None	Legally Committed N	Deposits - Bank	Banks	Standard Bank	Variable	Monthly	6.95			
6 408	12/1/2016 6/30/2019	3 Years	.00 None	Legally Committed N	Deposits - Bank	Banks	Standard Bank	Variable	Monthly	3.35	151	18 262	
7 409	12/8/2016 6/30/2017	7 Months	.00 None	Legally Committed N	Deposits - Bank	Banks	Standard Bank	Variable	Monthly	6.85			
8 410	12/8/2016 6/30/2017	7 Months	.00 None	Legally Committed N	Deposits - Bank	Banks	NEDBANK	Variable	Monthly	6.85			
79 411	8/1/2016 6/30/2019	3 Years	.00 None	Legally Committed N	Deposits - Bank	Banks	Standard Bank	Variable	Monthly	3.73	980	290 228	
30 412	12/8/2016 6/30/2019	3 Years	.00 None	Legally Committed N	Deposits - Bank	Banks	NEDBANK	Variable	Monthly	6.65			
81 413	3/8/2017 6/1/2017	3 Months	.00 None	Legally Committed N	Deposits - Bank	Banks	Standard Bank	Variable	Monthly	6.85			
32 414	6/22/2017 6/30/2019	2 Years	.00 None	Legally Committed N	Deposits - Bank	Banks	Standard Bank	Variable	Monthly	3.35	1 606	193 941	-1
3 415	10/23/2017 6/30/2018	8 Months	.00 None	Legally Committed N	Deposits - Bank	Banks	Standard Bank	Variable	Monthly	6.65	20 772		
		1 Months	.00 None	Legally Committed N	Deposits - Bank	Banks	ABSA	Variable	Monthly	7.10			

85 417	10/24/2017 11/24/2017	1 Months	.00 None	Legally Committed N	Deposits - Bank	Banks	NEDBANK	Variable	Monthly	7.40			
86 418	10/24/2017 11/24/2017	1 Months	.00 None	Legally Committed N	Deposits - Bank	Banks	Standard Bank	Variable	Monthly	6.80			
87 419	10/26/2017 11/9/2017	13 Days	.00 None	Legally Committed N	Deposits - Bank	Banks	ABSA	Variable	Monthly	6.85			
88 420	10/26/2017 11/9/2017	13 Days	.00 None	Legally Committed N	Deposits - Bank	Banks	NEDBANK	Variable	Monthly	6.96			
89 421	10/26/2017 11/9/2017	13 Davs	.00 None	Legally Committed N	Deposits - Bank	Banks	Standard Bank	Variable	Monthly	6.83			
90 422	11/9/2017 11/23/2017	14 Days	.00 None	Legally Committed N	Deposits - Bank	Banks	Standard Bank	Variable	Monthly	6.88			
91 423	11/9/2017 11/23/2017	14 Days	.00 None	Legally Committed N	Deposits - Bank	Banks	NEDBANK	Variable	Monthly	6.96			
92 424	11/9/2017 11/23/2017	14 Days	.00 None	Legally Committed N	Deposits - Bank	Banks	ABSA	Variable	Monthly	6.85			
93 425	11/23/2017 12/7/2017	14 Days	.00 None	Legally Committed N	Deposits - Bank	Banks	ABSA	Variable	Monthly	6.95			
94 426	11/23/2017 12/7/2017	14 Days	.00 None	Legally Committed N	Deposits - Bank	Banks	NEDBANK	Variable	Monthly	6.96			
95 427	11/23/2017 12/7/2017	14 Days	.00 None	Legally Committed N	Deposits - Bank	Banks	Standard Bank	Variable	Monthly	6.88			
96 428	11/24/2017 6/30/2018	7 Months	00 None	Legally Committed N	Deposits - Bank	Banks	ABSA	Variable	Monthly	7.55			
96 428	11/24/2017 6/30/2018	7 Months 7 Months	.00 None	Legally Committed N	Deposits - Bank	Banks	NEDBANK	Variable	Monthly	7.95			
98 430	11/24/2017 6/30/2018	7 Months	.00 None	Legally Committed N	Deposits - Bank	Banks	Standard Bank	Variable	Monthly	7.22			
99 431	12/7/2017 12/28/2017	21 Days	.00 None	Legally Committed N	Deposits - Bank	Banks	ABSA	Variable	Monthly	7.00			
100 432	12/7/2017 6/30/2018	7 Months	.00 None	Legally Committed N	Deposits - Bank	Banks	NEDBANK	Variable	Monthly	7.85			
101 433	12/7/2017 12/28/2017	21 Days	.00 None	Legally Committed N	Deposits - Bank	Banks	Standard Bank	Variable	Monthly	6.97			
102 434	1/15/2018 1/31/2018	16 Days	.00 None	Legally Committed N	Deposits - Bank	Banks	Standard Bank	Variable	Monthly	6.97			
103 435	1/15/2018 1/31/2018	16 Days	.00 None	Legally Committed N	Deposits - Bank	Banks	ABSA	Variable	Monthly	7.00			
104 436	1/31/2018 2/28/2018	28 Days	.00 None	Legally Committed N	Deposits - Bank	Banks	ABSA	Variable	Monthly	7.03			
105 437	1/31/2018 2/28/2018	28 Days	.00 None	Legally Committed N	Deposits - Bank	Banks	Standard Bank	Variable	Monthly	7.03			
106 438	2/21/2018 6/30/2018	4 Months	.00 None	Legally Committed N	Deposits - Bank	Banks	Standard Bank	Variable	Monthly	7.40			
107 439	2/21/2018 6/30/2018	4 Months	.00 None	Legally Committed N	Deposits - Bank	Banks	NEDBANK	Variable	Monthly	7.65		.00	.00
108 440	2/21/2018 6/30/2018	4 Months	.00 None	Legally Committed N	Deposits - Bank	Banks	ABSA	Variable	Monthly	7.25		.00	.00
109 441	2/28/2018 3/29/2018	29 Days	.00 None	Legally Committed N	Deposits - Bank	Banks	Standard Bank	Variable	Monthly	7.20		.00	.00
110 442	2/28/2018 3/29/2018	29 Davs	.00 None	Legally Committed N	Deposits - Bank	Banks	ABSA	Variable	Monthly	7.03		.00	.00
111 443	3/20/2018 6/30/2018	3 Months	00 None	Legally Committed N	Deposits - Bank	Banks	NEDBANK	Variable	Monthly	7.60		.00	
112 444	3/20/2018 6/30/2018	3 Months	.00 None	Legally Committed N	Deposits - Bank	Banks	Standard Bank	Variable	Monthly	7.15		.00	.00
113 445	3/20/2018 6/30/2018	3.00 Months	.00 None	Legally Committed N	Deposits - Bank	Banks	ABSA	Variable	Monthly	7.25	.00	.00	.00
113 445	3/29/2018 6/30/2018	3.00 Months	.00 None		Deposits - Bank	Banks	NEDBANK	Variable	Monthly	7.40	.00	.00	.00
				Legally Committed N									
115 447	3/29/2018 6/30/2018	3.00 Months	.00 None	Legally Committed N	Deposits - Bank	Banks	ABSA	Variable	Monthly	7.00	.00	.00	.00
116 448	3/29/2018 6/30/2018	3.00 Months	.00 None	Legally Committed N	Deposits - Bank	Banks	Standard Bank	Variable	Monthly	7.05	.00	.00	.00
117 449	1/10/2018 6/30/2019	1.00 Years	.00 None	Legally Committed N	Deposits - Bank	Banks	NEDBANK	Variable	Monthly	6.00	.00	.00	.00
118 450	5/21/2018 6/25/2018	1.00 Months	.00 None	Legally Committed N	Deposits - Bank	Banks	Standard Bank	Variable	Monthly	6.78	.00	.00	.00
119 451	5/21/2018 6/25/2018	1.00 Months	.00 None	Legally Committed N	Deposits - Bank	Banks	NEDBANK	Variable	Monthly	7.25	.00	.00	.00
120 452	5/21/2018 6/25/2018	1.00 Months	.00 None	Legally Committed N	Deposits - Bank	Banks	ABSA	Variable	Monthly	6.80	.00	.00	.00
121 453	6/20/2018 12/20/2018	6.00 Months	.00 None	Legally Committed N	Deposits - Bank	Banks	ABSA	Variable	Monthly	7.55	.00	.00	.00
122 454	6/20/2018 12/20/2018	6.00 Months	.00 None	Legally Committed N	Deposits - Bank	Banks	Standard Bank	Variable	Monthly	7.35	.00	.00	.00
123 455	6/20/2018 12/20/2018	6.00 Months	.00 None	Legally Committed N	Deposits - Bank	Banks	NEDBANK	Variable	Monthly	7.82	.00	.00	.00
124 456	6/29/2018 7/6/2018	7.00 Days	.00 None	Legally Committed N	Deposits - Bank	Banks	ABSA	Variable	Monthly	6.60	.00	.00	.00
125 457	6/29/2018 7/6/2018	7.00 Days	.00 None	Legally Committed N	Deposits - Bank	Banks	Standard Bank	Variable	Monthly	6.65	.00	.00	.00
126 458	6/29/2018 7/6/2018	7.00 Davs	00 None	Legally Committed N	Denosits - Bank	Banks	NEDBANK	Variable	Monthly	6.70	00	00	00
127 459	6/25/2018 6/30/2019								Monthly				
					Deposits - Bank	Banks	NEDBANK	Variable		6.00	00		
		1.00 Years	.00 None	Legally Committed N	Deposits - Bank					6.00	.00	1 354 621 430.00	-336 247 334.00
128 460	7/6/2018 7/31/2018	25.00 Days	.00 None	Legally Committed N	Deposits - Bank	Banks	NEDBANK	Variable	Monthly	7.05	.00	.00	.00
128 460 129 461	7/6/2018 7/31/2018 7/6/2018 7/31/2018	25.00 Days 25.00 Days	.00 None .00 None	Legally Committed N Legally Committed N	Deposits - Bank Deposits - Bank	Banks Banks	NEDBANK Standard Bank	Variable Variable	Monthly Monthly	7.05 6.83	.00. .00.	.00 .00	00. 00.
128 460 129 461 130 462	7/6/2018 7/31/2018 7/6/2018 7/31/2018 7/6/2018 7/31/2018	25.00 Days 25.00 Days 25.00 Days	.00 None .00 None .00 None	Legally Committed N Legally Committed N Legally Committed N	Deposits - Bank Deposits - Bank Deposits - Bank	Banks Banks Banks	NEDBANK Standard Bank ABSA	Variable Variable Variable	Monthly Monthly Monthly	7.05 6.83 6.80	.00 .00 .00	.00 .00 .00	00. 00. 00.
128 460 129 461 130 462 131 463	7/6/2018 7/31/2018 7/6/2018 7/31/2018 7/6/2018 7/31/2018 7/9/2018 7/31/2018	25.00 Days 25.00 Days 25.00 Days 22.00 Days	.00 None .00 None .00 None .00 None	Legally Committed N Legally Committed N Legally Committed N Legally Committed N	Deposits - Bank Deposits - Bank Deposits - Bank Deposits - Bank	Banks Banks Banks Banks	NEDBANK Standard Bank ABSA ABSA	Variable Variable Variable Variable	Monthly Monthly Monthly Monthly	7.05 6.83 6.80 6.80	00. 00. 00. 00.	00. 00. 00. 00.	00. 00. 00.
128 460 129 461 130 462 131 463 132 464	7/6/2018 7/31/2018 7/6/2018 7/31/2018 7/6/2018 7/31/2018 7/9/2018 7/31/2018 7/10/2018 7/31/2018	25.00 Days 25.00 Days 25.00 Days 22.00 Days 21.00 Days	.00 None .00 None .00 None .00 None .00 None	Legally Committed N Legally Committed N Legally Committed N Legally Committed N Legally Committed N	Deposits - Bank Deposits - Bank Deposits - Bank Deposits - Bank Deposits - Bank	Banks Banks Banks Banks Banks	NEDBANK Standard Bank ABSA ABSA ABSA	Variable Variable Variable Variable Variable	Monthly Monthly Monthly Monthly Monthly	7.05 6.83 6.80 6.80 6.80 6.85	00. 00. 00. 00.	00. 00. 00. 00. 00.	00. 00. 00. 00. 00.
128 460 129 461 130 462 131 463 132 464 133 465	7/6/2018 7/31/2018 7/6/2018 7/31/2018 7/6/2018 7/31/2018 7/9/2018 7/31/2018 7/10/2018 7/31/2018 7/9/2018 7/31/2018	25.00 Days 25.00 Days 25.00 Days 22.00 Days 21.00 Days 22.00 Days	.00 None .00 None .00 None .00 None .00 None .00 None	Legally Committed N Legally Committed N Legally Committed N Legally Committed N Legally Committed N	Deposits - Bank Deposits - Bank Deposits - Bank Deposits - Bank Deposits - Bank Deposits - Bank	Banks Banks Banks Banks Banks Banks	NEDBANK Standard Bank ABSA ABSA ABSA NEDBANK	Variable Variable Variable Variable Variable Variable	Monthly Monthly Monthly Monthly Monthly Monthly	7.05 6.83 6.80 6.80 6.85 6.98	00. 00. 00. 00. 00. 00.	.00 .00 .00 .00 .00	00. .00 .00 .00 .00
128 460 129 461 130 462 131 463 132 464 133 465 134 466	7/6/2018 7/31/2018 7/6/2018 7/31/2018 7/6/2018 7/31/2018 7/9/2018 7/31/2018 7/10/2018 7/31/2018 7/10/2018 7/31/2018 7/10/2018 7/31/2018	25.00 Days 25.00 Days 25.00 Days 22.00 Days 21.00 Days 22.00 Days 21.00 Days	.00 None .00 None .00 None .00 None .00 None .00 None .00 None	Legaly Committed N Legaly Committed N Legaly Committed N Legaly Committed N Legaly Committed N Legaly Committed N	Deposits - Bank Deposits - Bank Deposits - Bank Deposits - Bank Deposits - Bank Deposits - Bank Deposits - Bank	Banka Banka Banka Banka Banka Banka Banka	NEDBANK Standard Bank ABSA ABSA ABSA NEDBANK NEDBANK	Variable Variable Variable Variable Variable Variable Variable	Monthly Monthly Monthly Monthly Monthly Monthly Monthly	7.05 6.83 6.80 6.80 6.85 6.98 6.98 6.95	.00 .00 .00 .00 .00 .00	00. 00. 00. 00. 00. 00.	00. 00. 00. 00. 00. 00.
128 460 129 461 130 462 131 463 132 464 133 465 134 465 135 467	7/6/2018 7/31/2018 7/6/2018 7/31/2018 7/6/2018 7/31/2018 7/9/2018 7/31/2018 7/10/2018 7/31/2018 7/10/2018 7/31/2018 7/10/2018 7/31/2018 7/10/2018 7/31/2018	25.00 Days 25.00 Days 25.00 Days 22.00 Days 21.00 Days 21.00 Days 22.00 Days 22.00 Days	.00 None .00 None .00 None .00 None .00 None .00 None .00 None .00 None	Legaly Committed N Legaly Committed N	Deposits - Bank Deposits - Bank Deposits - Bank Deposits - Bank Deposits - Bank Deposits - Bank Deposits - Bank	Banka Banka Banka Banka Banka Banka Banka Banka	NEDBANK Standard Bank ABSA ABSA ABSA NEDBANK NEDBANK Standard Bank	Variable Variable Variable Variable Variable Variable Variable	Monthly Monthly Monthly Monthly Monthly Monthly Monthly	7.05 6.83 6.80 6.80 6.85 6.98 6.98 6.95 6.83	00. 00. 00. 00. 00. 00. 00.	00. 00. 00. 00. 00. 00. 00.	00 .00 .00 .00 .00 .00 .00
128 460 129 461 130 462 131 463 132 464 133 465 134 466 135 467 136 468	7/6/2018 7/31/2018 7/6/2018 7/31/2018 7/6/2018 7/31/2018 7/9/2018 7/31/2018 7/10/2018 7/31/2018 7/10/2018 7/31/2018 7/10/2018 7/31/2018 7/10/2018 7/31/2018	25.00 Days 25.00 Days 25.00 Days 22.00 Days 21.00 Days 22.00 Days 21.00 Days 22.00 Days 22.00 Days 21.00 Days	.00 None .00 None .00 None .00 None .00 None .00 None .00 None .00 None	Legally Committed N Legally Committed N	Deposits - Bank Deposits - Bank	Banka Banka Banka Banka Banka Banka Banka Banka	NEDBANK Standard Bank ABSA ABSA ABSA NEDBANK NEDBANK Standard Bank Standard Bank	Variable Variable Variable Variable Variable Variable Variable Variable Variable	Monthly Monthly Monthly Monthly Monthly Monthly Monthly Monthly	7.05 6.83 6.80 6.85 6.85 6.98 6.95 6.95 6.83 6.83	.00 .00 .00 .00 .00 .00 .00	00. .00 .00 .00 .00 .00 .00 .00	00 00 00 00 00 00 00 00
128 460 129 461 130 462 131 463 132 464 133 465 134 466 135 467 136 468 137 469	7/6/2018 7/31/2018 7/6/2018 7/31/2018 7/6/2018 7/31/2018 7/9/2018 7/31/2018 7/9/2018 7/31/2018 7/9/2018 7/31/2018 7/9/2018 7/31/2018 7/9/2018 7/31/2018 7/10/2018 7/31/2018	25.00 Days 25.00 Days 25.00 Days 22.00 Days 21.00 Days 21.00 Days 21.00 Days 21.00 Days 22.00 Days 21.00 Days 1.00 Months	.00 None .00 None .00 None .00 None .00 None .00 None .00 None .00 None .00 None	Legally Committed N Legally Committed N	Deposits - Bank Deposits - Bank	Banka Banka Banka Banka Banka Banka Banka Banka Banka Banka	NEDBANK Siandard Bank ABSA ABSA NEDBANK NEDBANK Standard Bank Siandard Bank	Variable Variable Variable Variable Variable Variable Variable Variable Variable Variable	Monthly Monthly Monthly Monthly Monthly Monthly Monthly Monthly Monthly	7.05 6.83 6.80 6.80 6.85 6.98 6.95 6.83 6.83 6.83 6.83 6.83	00. 00. 00. 00. 00. 00. 00. 00. 00.	.00 .00 .00 .00 .00 .00 .00 .00 .00	00. .00 .00 .00 .00 .00 .00 .00 .00
128 460 129 461 130 462 131 463 132 464 133 465 134 466 135 467 136 468 137 469 138 470	7/6/2018 7/31/2018 7/6/2018 7/31/2018 7/6/2018 7/31/2018 7/9/2018 7/31/2018 7/9/2018 7/31/2018 7/9/2018 7/31/2018 7/10/2018 7/31/2018 7/10/2018 7/31/2018 7/31/2018 7/31/2018 7/31/2018 9/2/2018	25:00 Days 25:00 Days 25:00 Days 22:00 Days 21:00 Days 21:00 Days 21:00 Days 21:00 Days 21:00 Days 1:00 Months 2:00 Months	00 None 00 None 00 None 00 None 00 None 00 None 00 None 00 None 00 None 00 None	Legally Committed N Legally Committed N	Deposits - Bank Deposits - Bank	Banka Banka Banka Banka Banka Banka Banka Banka Banka Banka Banka	NEDBAW Standard Bank ABSA ABSA NEDBANK NEDBANK Standard Bank Standard Bank Standard Bank	Variable Variable Variable Variable Variable Variable Variable Variable Variable Variable Variable Variable	Monthly Monthly Monthly Monthly Monthly Monthly Monthly Monthly Monthly Monthly	7.05 6.83 6.80 6.85 6.95 6.95 6.95 6.95 6.83 6.83 6.83 6.83 6.95 7.05	00. 00. 00. 00. 00. 00. 00. 00. 00.	.00 .00 .00 .00 .00 .00 .00 .00 .00 .00	00 00 00 00 00 00 00 00 00
128 460 129 461 130 462 131 463 132 464 133 465 134 466 135 467 136 468 137 469 138 470 139 471	7/8/2018 7/31/2018 7/8/2018 7/31/2018 7/8/2018 7/31/2018 7/8/2018 7/31/2018 7/9/2018 7/31/2018 7/9/2018 7/31/2018 7/9/2018 7/31/2018 7/10/2018 7/31/2018 7/31/2018 8/31/2018 7/31/2018 8/31/2018	25.00 Days 25.00 Days 25.00 Days 22.00 Days 21.00 Days 22.00 Days 21.00 Days 22.00 Days 21.00 Days 1.00 Months 2.00 Months	00 None 00 None 00 None 00 None 00 None 00 None 00 None 00 None 00 None 00 None	Legally Committed N Legally Committed N	Deposits - Bank Deposits - Bank	Banka Banka Banka Banka Banka Banka Banka Banka Banka Banka Banka	NEEDAWK Standard Bank ABSA ABSA NEDBANK NEDBANK NEDBANK Standard Bank Standard Bank Standard Bank Standard Bank Standard Bank	Variable Variable Variable Variable Variable Variable Variable Variable Variable Variable Variable Variable	Monthly Monthly Monthly Monthly Monthly Monthly Monthly Monthly Monthly Monthly Monthly Monthly	7 05 6 83 6 80 6 85 6 98 6 98 6 85 6 85 6 83 6 83 6 83 6 83 6 83 6 83 6 85	00. 00. 00. 00. 00. 00. 00. 00. 00. 00.	.00 .00 .00 .00 .00 .00 .00 .00 .00 .00	00 00 00 00 00 00 00 00 00 00 00 00
128 460 129 461 130 462 131 463 132 464 133 465 135 466 135 467 136 468 137 469 138 470 138 470 139 471 140 472	7/8/2018 7/31/2018 7/8/2018 7/31/2018 7/8/2018 7/31/2018 7/8/2018 7/31/2018 7/9/2018 7/31/2018 7/9/2018 7/31/2018 7/9/2018 7/31/2018 7/9/2018 7/31/2018 7/9/2018 7/31/2018 7/10/2018 8/31/2018 7/31/2018 8/31/2018 7/31/2018 8/31/2018	25:00 Days 25:00 Days 25:00 Days 22:00 Days 21:00 Days 22:00 Days 21:00 Days 21:00 Days 21:00 Days 1:00 Months 2:00 Months 1:00 Months	00 None 00 None	Legally Committed N Legally Committed N	Deposits - Bank Deposits - Bank	Banka Banka Banka Banka Banka Banka Banka Banka Banka Banka Banka Banka Banka	NEDBAWK Standard Bank ABSA ABSA NEDBANK NEDBANK Standard Bank Standard Bank Standard Bank Standard Bank Standard Bank ABSA	Variable Variable Variable Variable Variable Variable Variable Variable Variable Variable Variable Variable Variable Variable	Monthly Monthly Monthly Monthly Monthly Monthly Monthly Monthly Monthly Monthly Monthly Monthly Monthly	7 05 6 83 6 80 6 80 6 85 6 85 6 85 6 85 6 83 6 85 7 05 6 85 7 05 6 85 7 00	00. 00. 00. 00. 00. 00. 00. 00. 00. 00.	.00 .00 .00 .00 .00 .00 .00 .00 .00 .00	00 00 00 00 00 00 00 00 00 00 00 00
128 460 129 461 130 462 131 463 132 464 133 465 135 467 136 468 137 469 138 470 139 471 140 472 141 473	762018 7/31/2018 7/81/2018 7/31/2018 7/82/2018 7/31/2018 7/82/2018 7/31/2018 7/82/2018 7/31/2018 7/82/2018 7/31/2018 7/82/2018 7/31/2018 7/31/2018 8/31/2018 7/31/2018 8/31/2018 7/31/2018 8/31/2018 7/31/2018 8/31/2018	25.00 Days 25.00 Days 25.00 Days 22.00 Days 21.00 Days 22.00 Days 21.00 Days 22.00 Days 21.00 Days 1.00 Months 1.00 Months 2.00 Months	00 None 00 None	Legaly Committed N Legaly Committed N	Deposits - Bank Deposits - Bank	Banka Banka Banka Banka Banka Banka Banka Banka Banka Banka Banka Banka Banka	NEEDANK Standard Bank ABSA ABSA NEDBANK NEDBANK NEDBANK Standard Bank Standard Bank Standard Bank Standard Bank Standard Bank ABSA ABSA NEDBANK	Variable Variable Variable Variable Variable Variable Variable Variable Variable Variable Variable Variable Variable Variable Variable	Monthly Monthly Monthly Monthly Monthly Monthly Monthly Monthly Monthly Monthly Monthly Monthly Monthly Monthly Monthly	7.05 8.83 8.80 8.85 8.95 8.95 8.95 8.83 8.83 8.83 8.83 7.05 8.85 7.05 8.85 7.00 7.38	00. 0.0 00. 00. 00. 00. 00. 00. 00. 00.	00 00 00 00 00 00 00 00 00 00 00 00 00	00 00 00 00 00 00 00 00 00 00 00 00 00
128 460 129 461 130 462 131 463 132 464 133 465 135 466 135 467 136 468 137 469 138 470 139 471 140 472 141 473 142 474	7/31/2018 7/31/2018 7/8/2018 7/31/2018 7/8/2018 7/31/2018 7/8/2018 7/31/2018 7/8/2018 7/31/2018 7/8/2018 7/31/2018 7/8/2018 7/31/2018 7/8/2018 7/31/2018 7/8/2018 7/31/2018 7/8/2018 7/31/2018 7/31/2018 8/31/2018 7/31/2018 8/31/2018 7/31/2018 8/31/2018 7/31/2018 8/31/2018 7/31/2018 8/31/2018	25.00 Days 25.00 Days 25.00 Days 22.00 Days 21.00 Days 21.00 Days 22.00 Days 22.00 Days 22.00 Days 21.00 Months 2.00 Months 1.00 Months 1.00 Months 1.00 Months	00 None 00 None	Legaly Committed N Legaly Committed N	Deposite - Bank Deposite - Bank	Baska Baska Baska Baska Baska Baska Baska Baska Baska Baska Baska Baska Baska Baska Baska Baska	NEDANK Standard Bank ABSA ABSA NEDANK NEDANK Standard Bank Standard Bank Standard Bank Standard Bank ABSA ABSA NEDANK	Variable Variable Variable Variable Variable Variable Variable Variable Variable Variable Variable Variable Variable Variable Variable Variable Variable	Monthly Monthly Monthly Monthly Monthly Monthly Monthly Monthly Monthly Monthly Monthly Monthly Monthly Monthly Monthly	7 05 6 83 6 80 6 85 6 85 6 85 6 85 6 85 7 05 6 85 7 05 7 38 7 38 7 45	00. 00. 00. 00. 00. 00. 00. 00. 00. 00.	00 00 00 00 00 00 00 00 00 00 00 00 00	00 00 00 00 00 00 00 00 00 00 00 00 00
128 460 129 461 130 462 131 463 132 464 133 465 135 467 136 468 137 469 138 470 139 471 140 472 141 473	762018 7/31/2018 7/81/2018 7/31/2018 7/82/2018 7/31/2018 7/82/2018 7/31/2018 7/82/2018 7/31/2018 7/82/2018 7/31/2018 7/82/2018 7/31/2018 7/31/2018 8/31/2018 7/31/2018 8/31/2018 7/31/2018 8/31/2018 7/31/2018 8/31/2018	25.00 Days 25.00 Days 25.00 Days 22.00 Days 21.00 Days 22.00 Days 21.00 Days 22.00 Days 21.00 Days 1.00 Months 1.00 Months 2.00 Months	00 None 00 None	Legaly Committed N Legaly Committed N	Deposits - Bank Deposits - Bank	Banka Banka Banka Banka Banka Banka Banka Banka Banka Banka Banka Banka Banka	NEEDANK Standard Bank ABSA ABSA NEDBANK NEDBANK NEDBANK Standard Bank Standard Bank Standard Bank Standard Bank Standard Bank ABSA ABSA NEDBANK	Variable Variable Variable Variable Variable Variable Variable Variable Variable Variable Variable Variable Variable Variable Variable	Monthly Monthly Monthly Monthly Monthly Monthly Monthly Monthly Monthly Monthly Monthly Monthly Monthly Monthly Monthly	7.05 8.83 8.80 8.85 8.95 8.95 8.95 8.83 8.83 8.83 8.83 7.05 8.85 7.05 8.85 7.00 7.38	00. 0.0 00. 00. 00. 00. 00. 00. 00. 00.	00 00 00 00 00 00 00 00 00 00 00 00 00	00 00 00 00 00 00 00 00 00 00 00 00 00
128 460 129 461 130 462 131 463 132 464 133 465 134 466 135 467 136 468 138 470 138 470 138 470 139 471 140 472 141 473 142 474 143 475	7/8/2018 7/31/2018 7/8/2018 7/31/2018 7/8/2018 7/31/2018 7/8/2018 7/31/2018 7/8/2018 7/31/2018 7/8/2018 7/31/2018 7/8/2018 7/31/2018 7/8/2018 7/31/2018 7/8/2018 7/31/2018 7/8/2018 8/31/2018 7/31/2018 8/31/2018 7/31/2018 8/31/2018 7/31/2018 8/31/2018 7/31/2018 8/31/2018 8/31/2018 8/31/2018 8/31/2018 8/31/2018 8/31/2018 8/31/2018 8/31/2018 8/31/2018 8/31/2018 8/31/2018	2500 Days 2500 Days 2500 Days 2200 Days 2100 Days 2100 Days 2100 Days 2100 Days 2100 Days 2100 Days 100 Months 100 Months 100 Months 100 Months 1200 Days 1200 Days	00 None 00 None	Legaly Committed N Legaly Committed N	Depositia - Bank Depositia - Bank	Baska Baska Baska Baska Baska Baska Baska Baska Baska Baska Baska Baska Baska Baska Baska Baska Baska Baska Baska	NEDBAWK Sandard Bank ABSA ABSA NEDBAWK NEDBAWK Siandard Bank Siandard Bank Siandard Bank ABSA NEDBAWK NEDBAWK NEDBAWK Siandard Bank ABSA	Variable Variable	Monthly Monthly Monthly Monthly Monthly Monthly Monthly Monthly Monthly Monthly Monthly Monthly Monthly Monthly Monthly Monthly Monthly	7 05 6 83 6 80 6 85 6 85 6 85 6 85 6 85 6 85 7 65 7 65 7 73 7 73 7 745 6 50 6 65	00. 00. 00. 00. 00. 00. 00. 00. 00. 00.	00 00 00 00 00 00 00 00 00 00 00 00 00	00 00 00 00 00 00 00 00 00 00 00 00 00
122 460 129 461 130 462 131 463 132 464 133 465 134 466 135 467 136 468 137 469 138 471 139 471 140 472 141 473 142 474 143 475 144 475	742013 731203 742013 731203 742013 731203 742014 731203 742015 731203 742015 731203 742016 731203 7420215 731203 7420215 731203 7420215 731203 7420215 731203 74312016 8312016 74312018 822603 74312018 8226018 74312018 82312018 74312018 82312018 74312018 82312018 8312018 8122018 8312018 8122018	2500 Days 2500 Days 2500 Days 2200 Days 2200 Days 2200 Days 2200 Days 2200 Days 2200 Days 2200 Days 2200 Days 200 Months 100 Months 100 Months 100 Months 1200 Days 1200 Days 1200 Days	00 None 00 None	Legaly Committed N Legaly Committed N	Deposita - Bank Deposita - Bank	Banka Banka Banka Banka Banka Banka Banka Banka Banka Banka Banka Banka Banka Banka Banka Banka Banka Banka	NEEDAWK Standard Bank ABSA ABSA NEDBAWK NEDBAWK NEDBAWK Standard Bank Standard Bank Standard Bank Standard Bank Standard Bank ABSA NEDBAWK NEDBAWK NEDBAWK	Variable Variable Variable Variable Variable Variable Variable Variable Variable Variable Variable Variable Variable Variable Variable Variable Variable Variable Variable Variable	Monthly Monthly Monthly Monthly Monthly Monthly Monthly Monthly Monthly Monthly Monthly Monthly Monthly Monthly Monthly Monthly Monthly Monthly	7.05 8.33 8.80 8.85 8.95 8.95 8.95 8.95 7.05 8.85 7.05 7.05 7.05 7.05 7.05 7.05 7.05 7.0	00, 00, 00, 00, 00, 00, 00, 00, 00, 00,	00 00 00 00 00 00 00 00 00 00 00 00 00	00 00 00 00 00 00 00 00 00 00 00 00 00
128 460 120 461 130 462 131 463 132 464 133 465 134 465 135 467 136 468 138 470 139 471 140 472 141 473 142 475 144 475 146 477 146 478	74312018 73112018 7402018 73112018 7402018 73112018 7402018 73112018 7402018 73112018 7402018 73112018 7402018 73112018 7402018 7312018 7402018 7312018 7412018 8312018 74312018 8312018 74312018 8312018 74312018 8312018 74312018 8312018 74312018 8312018 8312018 8312018 8312018 8312018 8312018 8312018 8312018 8122018 8312018 8122018 8312018 8122018 8312018 8122018 8312018 8122018 8312018 8122018	2500 Days 2500 Days 2500 Days 2200 Days 2100 Days 2100 Days 2100 Days 2100 Days 2100 Days 2100 Days 2100 Days 200 Months 100 Months 200 Months 100 Months 200 Months 100 Months 1200 Days 1200 Days 2200 Months 2200 Months 2200 Months 2200 Months 2200 Months 2200 Months 2200 Months 2200 Months 2200 Days 2200 Days	00 None 00 None	Legaly Committed N Legaly Committed N	Depositia - Bank Depositia - Bank	Banka Banka Banka Banka Banka Banka Banka Banka Banka Banka Banka Banka Banka Banka Banka Banka Banka Banka Banka	NEDBAWK Standard Bank ABSA ABSA NEDBAWK NEDBAWK Standard Bank Standard Bank Standard Bank ABSA NEDBAWK NEDBAWK Standard Bank ABSA NEDBAWK Standard Bank ABSA NEDBAWK Standard Bank	Varistabe Varistabe	Monthly Monthly Monthly Monthly Monthly Monthly Monthly Monthly Monthly Monthly Monthly Monthly Monthly Monthly Monthly Monthly Monthly	7 05 6 83 6 80 6 85 6 95 6 95 6 85 6 85 6 83 6 85 7 05 7 05 7 05 7 38 7 45 6 50 6 85 7 .30 7 .38 7 .35 7 .35 7 .55	00. 00. 00. 00. 00. 00. 00. 00. 00. 00.	00 00 00 00 00 00 00 00 00 00 00 00 00	00 00 00 00 00 00 00 00 00 00 00 00 00
122 460 129 461 130 462 131 463 132 464 133 465 134 466 135 467 136 468 137 469 138 471 139 471 140 472 141 473 142 474 143 475 144 475	742013 731203 742013 731203 742013 731203 742013 731203 742014 731203 74203 731203 74203 731203 74203 731203 74203 731203 74203 731203 74203 731203 743203 831203 743203 831203 743203 831203 743203 823203 831203 823203 831203 823203 831203 823203 831203 823203	2500 Days 2500 Days 2500 Days 2200 Days 2200 Days 2200 Days 2200 Days 2200 Days 2200 Days 2200 Days 2200 Days 200 Months 100 Months 100 Months 100 Months 1200 Days 1200 Days 1200 Days	00 None 00 None	Legaly Committed N Legaly Committed N	Deposita - Bank Deposita - Bank	Banka Banka Banka Banka Banka Banka Banka Banka Banka Banka Banka Banka Banka Banka Banka Banka Banka Banka Banka Banka	NEEDAWK Standard Bank ABSA ABSA NEDBAWK NEDBAWK NEDBAWK Standard Bank Standard Bank Standard Bank Standard Bank Standard Bank ABSA NEDBAWK NEDBAWK NEDBAWK	Variable Variable Variable Variable Variable Variable Variable Variable Variable Variable Variable Variable Variable Variable Variable Variable Variable Variable Variable Variable	Monthly Monthly Monthly Monthly Monthly Monthly Monthly Monthly Monthly Monthly Monthly Monthly Monthly Monthly Monthly Monthly Monthly Monthly	7.05 8.33 8.80 8.85 8.95 8.95 8.95 8.95 7.05 8.85 7.05 8.85 7.00 7.38 7.45 8.50 6.66 8.52	00, 00, 00, 00, 00, 00, 00, 00, 00, 00,	00 00 00 00 00 00 00 00 00 00 00 00 00	00 00 00 00 00 00 00 00 00 00 00 00 00
128 460 120 461 130 462 131 463 132 464 133 465 134 465 135 467 136 468 138 470 139 471 140 472 141 473 142 475 144 475 146 477 146 478	74312018 73112018 7402018 73112018 7402018 73112018 7402018 73112018 7402018 73112018 7402018 73112018 7402018 73112018 7402018 7312018 7402018 7312018 7402018 7312018 74312018 8312018 74312018 8312018 74312018 8312018 74312018 8312018 74312018 8312018 8312018 8312018 8312018 8312018 8312018 8312018 8312018 8122018 8312018 8122018 8312018 8122018 8312018 8122018 8312018 8122018 8312018 8122018	2500 Days 2500 Days 2500 Days 2200 Days 2100 Days 2100 Days 2100 Days 2100 Days 2100 Days 2100 Days 2100 Days 200 Months 100 Months 200 Months 100 Months 200 Months 100 Months 1200 Days 1200 Days 2200 Months 2200 Months 2200 Months 2200 Months 2200 Months 2200 Months 2200 Months 2200 Months 2200 Days 2200 Days	00 None 00 None	Legaly Committed N Legaly Committed N	Depositia - Bank Depositia - Bank	Banka Banka Banka Banka Banka Banka Banka Banka Banka Banka Banka Banka Banka Banka Banka Banka Banka Banka Banka	NEDBAWK Standard Bank ABSA ABSA NEDBAWK NEDBAWK Standard Bank Standard Bank Standard Bank ABSA NEDBAWK NEDBAWK Standard Bank ABSA NEDBAWK Standard Bank ABSA NEDBAWK Standard Bank	Varistabe Varistabe	Monthly Monthly Monthly Monthly Monthly Monthly Monthly Monthly Monthly Monthly Monthly Monthly Monthly Monthly Monthly Monthly Monthly Monthly Monthly	7 05 6 83 6 80 6 85 6 95 6 95 6 85 6 85 6 83 6 85 7 05 7 05 7 05 7 38 7 45 6 50 6 85 7 .30 7 .38 7 .35 7 .35 7 .55	00. 00. 00. 00. 00. 00. 00. 00. 00. 00.	00 00 00 00 00 00 00 00 00 00 00 00 00	00 00 00 00 00 00 00 00 00 00 00 00 00
122 460 123 461 130 462 131 463 132 464 133 465 135 467 136 468 137 469 138 470 139 471 140 472 141 473 142 474 143 475 144 475 146 477 166 478	742013 7312018 7402013 7312018 7402013 7312018 7402013 7312018 7402013 7312018 7402013 7312018 7402013 7312018 7402013 7312018 7402013 7312018 7402013 7312018 7402013 7312018 7412014 8212018 7412018 8212018 7412018 8212018 7412018 8212018 7412018 8212018 7412018 8212018 7412018 8212018 7412018 8212018 7412018 8212018 7412018 8212018 8412018 8122018 8412018 8122018 8412018 8122018 8412018 8122018 8412018 8122018	2500 Days 2500 Days 2500 Days 2500 Days 2200 Days 2200 Days 2200 Days 2200 Days 2200 Days 2200 Days 2200 Days 2200 Days 2100 Days 100 Months 100 Months 100 Months 100 Months 1200 Days 1200 Days 1200 Days 1200 Days 2200 Months	00 None 00 None	Legaly Committed N Legaly Committed N	Deposital = Sank Deposital = Sank	Banka Banka Banka Banka Banka Banka Banka Banka Banka Banka Banka Banka Banka Banka Banka Banka Banka Banka Banka Banka	NEEDAWK Standard Bank ABSA ABSA ABSA NEEDAWK NEEDAWK Standard Bank Standard Bank Standard Bank Standard Bank Standard Bank ABSA NEEDAWK NEEDAWK NEEDAWK Standard Bank Standard Bank ABSA NEEDAWK Standard Bank	Variable Variable	Monthly Monthly	7.05 8.83 8.80 8.85 8.95 8.95 8.95 7.05 7.05 7.05 7.05 7.05 7.05 7.05 7.0	00 00 00 00 00 00 00 00 00 00 00 00 00	00 00 00 00 00 00 00 00 00 00 00 00 00	00 00 00 00 00 00 00 00 00 00 00 00 00
128 460 120 461 130 462 131 463 132 464 133 465 134 465 135 467 135 468 139 471 140 472 141 473 142 475 144 473 142 474 145 477 146 477 146 478 147 479 146 480	74312018 73112018 7402018 73112018 7402018 73112018 7402018 73112018 7402018 73112018 7402018 73112018 7402018 73112018 7402018 7312018 7402018 7312018 7402018 7312018 7412018 8312018 74312018 8312018 74312018 8312018 74312018 8312018 8312018 8312018 8312018 8312018 8312018 8312018 8312018 8312018 8312018 8122018 8312018 8122018 8312018 8122018 81202018 1126018 8122019 11260218 9122018 11260218	2500 Days 2500 Days 2500 Days 2200 Days 2100 Days 2100 Days 2100 Days 2100 Days 2100 Days 2100 Days 2100 Days 200 Months 100 Months 200 Months 100 Months 200 Months 1200 Days 1200 Days 2100 Days 2200 Months 2200 Months 2200 Months 2200 Months 2200 Months 2200 Months 2200 Months 200 Mon	00 None 00 None	Legaly Committed N Legaly Committed N	Depositia - Bank Depositia - Bank	Banka Banka	NEDBAWK Sandard Bank ABSA ABSA NEDBAWK NEDBAWK Siandard Bank Siandard Bank Siandard Bank ABSA ABSA NEDBAWK NEDBAWK Siandard Bank ABSA NEDBAWK Siandard Bank ABSA NEDBAWK Siandard Bank NEDBAWK Siandard Bank	Varistäde Varistäde	Monthly Monthly	7 05 6 83 6 80 6 85 6 95 6 95 6 85 6 85 6 83 6 85 7 05 7 38 7 38 7 38 7 38 7 38 7 38 7 38 7 38	00 00 00 00 00 00 00 00 00 00 00 00 00	00 00 00 00 00 00 00 00 00 00 00 00 00	00 00 00 00 00 00 00 00 00 00 00 00 00
122 400 129 461 130 462 131 463 132 464 133 465 135 467 136 468 137 469 139 470 139 471 140 472 141 473 142 474 143 475 144 475 144 475 146 477 146 478 146 478 147 479 146 481	742013 7312018 740013 7312019 740013 7312019 740013 7312019 740014 7312019 740015 7312019 740018 7312019 7400018 7312019 7400018 7312018 7400018 7312018 7400018 7312018 7412018 8312018 7412018 8312018 7412018 8312018 7412018 8312018 7412018 8282018 8312018 122018 8312018 122018 8312018 122018 8312018 122018 8312018 122018 8312018 122018 8312018 122018 8312018 1226018 8312018 1226018 8312018 1226018 8312018 1226018 8312018 1226018 8312018 1226018 8312018 1226018 <td>2500 Days 2500 Days 2500 Days 2500 Days 2500 Days 2200 Days 2100 Days 2100 Days 2100 Days 2100 Days 2100 Days 2100 Days 100 Months 100 Months 100 Months 100 Months 100 Months 100 Months 100 Days 1100 Days 1100 Days 1100 Days 1200 Days 1200 Days 2200 Months 2200 Months 2200 Months 2200 Months 200 Months 200</td> <td>00 None 00 None</td> <td>Legaly Committed N Legaly Committed N</td> <td>Deposital = Sank Deposital = Gank Deposital = Gank</td> <td>Banka Banka</td> <td>NEEDAWK Standard Bank ABSA ABSA ABSA NEEDAWK NEEDAWK Standard Bank Standard Bank Standard Bank Standard Bank Standard Bank ABSA NEEDAWK NEEDAWK NEEDAWK Standard Bank Standard Bank ABSA NEEDAWK Standard Bank</td> <td>Varistabe Varistabe</td> <td>Monthly Monthly</td> <td>7.05 8.33 8.80 8.85 8.95 8.95 8.95 7.05 7.05 7.05 7.05 7.05 7.05 7.05 7.45 8.50 6.66 8.50 6.66 8.52 7.15 7.15 7.05</td> <td>20 20 20 20 20 20 20 20 20 20</td> <td>00 00 00 00 00 00 00 00 00 00 00 00 00</td> <td>00 00 00 00 00 00 00 00 00 00 00 00 00</td>	2500 Days 2500 Days 2500 Days 2500 Days 2500 Days 2200 Days 2100 Days 2100 Days 2100 Days 2100 Days 2100 Days 2100 Days 100 Months 100 Months 100 Months 100 Months 100 Months 100 Months 100 Days 1100 Days 1100 Days 1100 Days 1200 Days 1200 Days 2200 Months 2200 Months 2200 Months 2200 Months 200	00 None 00 None	Legaly Committed N Legaly Committed N	Deposital = Sank Deposital = Gank Deposital = Gank	Banka Banka	NEEDAWK Standard Bank ABSA ABSA ABSA NEEDAWK NEEDAWK Standard Bank Standard Bank Standard Bank Standard Bank Standard Bank ABSA NEEDAWK NEEDAWK NEEDAWK Standard Bank Standard Bank ABSA NEEDAWK Standard Bank	Varistabe Varistabe	Monthly Monthly	7.05 8.33 8.80 8.85 8.95 8.95 8.95 7.05 7.05 7.05 7.05 7.05 7.05 7.05 7.45 8.50 6.66 8.50 6.66 8.52 7.15 7.15 7.05	20 20 20 20 20 20 20 20 20 20	00 00 00 00 00 00 00 00 00 00 00 00 00	00 00 00 00 00 00 00 00 00 00 00 00 00
122 460 120 461 130 462 131 463 132 464 133 465 134 465 135 467 135 468 133 470 138 471 140 472 141 473 142 474 143 475 144 476 146 477 146 478 147 479 146 478 147 479 146 480	742018 7312018 740018 7312018 740018 7312018 740018 7312018 740018 7312018 7400018 7312018 7400018 7312018 7400018 7312018 7400018 7312018 7400018 7312018 7400018 7312018 7312018 8312018 7312018 8312018 7312018 8312018 7312018 8312018 8312018 8312018 8312018 8122018 8312018 8122018 8312018 8122018 81202018 1122018 81202018 1122018 81202018 1128018 81202018 1128018 81202018 112802018 9120010 112802018 9120010 12312018	2500 Days 2500 Days 2500 Days 2200 Days 2100 Days 2100 Days 2100 Days 2100 Days 2100 Days 2100 Days 2100 Days 2100 Days 200 Months 100 Months 200 Months 100 Months 200 Months 100 Months 1200 Days 2100 Days 200 Months 200 Days	00 None 00 None	Legaly Committed N Legaly Committed N	Deposite - Bank Deposite - Bank	Banka Banka	NEEDAWK Standard Bank ABSA ABSA ABSA NEEDBAWK Standard Bank Standard Bank Standard Bank Standard Bank ABSA NEEDBAWK NEEDBAWK Standard Bank ABSA NEEDBAWK Standard Bank ABSA NEEDBAWK Standard Bank NEEDBAWK ABSA NEEDBAWK ABSA NEEDBAWK	Varisbie Varisbie	Monthly Monthly	7 05 6 83 6 80 6 85 6 98 6 98 6 98 6 98 6 98 6 98 7 99 7 99 7 99 7 99 7 99 6 99 7 99 6 99 7 99 6 99 7 99 6 99 7 99 6 99 6	00 00 00 00 00 00 00 00 00 00 00 00 00	00 00 00 00 00 00 00 00 00 00 00 00 00	00 00 00 00 00 00 00 00 00 00 00 00 00
122 400 129 461 130 462 131 463 132 464 133 465 135 467 138 469 139 467 139 470 139 471 140 472 141 473 142 474 143 475 144 475 144 476 145 477 146 478 146 477 146 478 147 49 148 480 150 482	742013 7312018 740013 7312019 740013 7312019 740013 7312019 740014 7312019 740015 7312019 740018 7312019 7100018 7312019 7100018 7312018 7100018 7312018 7100018 7312018 71010018 6312018 7312018 6312018 7312018 6312018 7312018 6312018 7312018 6312018 7312018 6220018 6312018 7122018 6312018 7122018 6312018 7122018 6312018 7122018 6312018 7122018 6312018 7122018 6312018 7122018 6122018 1126018 6122018 1126018 6122018 1126018 6122018 1126018 6122019 1126013 61220101 12	2500 Days 2500 Days 2500 Days 2500 Days 2500 Days 2200 Days 2100 Days 2100 Days 2100 Days 2100 Days 2100 Days 2100 Days 100 Months 200 Months 100 Months 200 Months 1100 Months 200 Months 2100 Days 2100 Days 2100 Days 2100 Days 2200 Days	00 None 00 None	Legaly Committed N Legaly Committed N	Deposital = Sank Deposital = Sank	Banka Banka	NEEDAWK Standard Bank ABSA ABSA NEDBAWK NEEDAWK NEEDAWK Standard Bank Standard Bank Standard Bank Standard Bank Standard Bank NEDBAWK NEEDAWK NEEDAWK Standard Bank NEEDAWK Standard Bank NEEDAWK Standard Bank NEEDAWK Standard Bank	Varistän Varistän	Monthy Monthy	7.05 8.33 8.80 8.85 8.95 8.95 8.33 8.33 8.33 8.33 8.33 7.05 7.05 7.05 8.66 8.50 6.66 6.62 7.15 7.15 7.05 7.25 7.25 7.20	20 20 20 20 20 20 20 20 20 20	00 00 00 00 00 00 00 00 00 00 00 00 00	00 00 00 00 00 00 00 00 00 00 00 00 00
122 460 123 461 131 463 131 463 132 464 133 465 134 465 135 467 136 467 136 467 136 470 146 470 146 473 146 476 146 476 146 478 146 481 150 482 151 483	742018 7312018 740018 7312018 740018 7312018 740018 7312018 740018 7312018 740018 7312018 740018 7312018 740018 7312018 7400018 7312018 7400018 7312018 7400018 7312018 7412018 8312018 7412018 8312018 7412018 8312018 7412018 8282018 8312018 8282018 8312018 8282018 8312018 8122018 7312018 8282018 8312018 1122018 8312018 1122018 8312018 1122018 8312018 1122018 8312018 1122018 8312018 1122018 8312018 1122018 8312018 122312018 8312018 122312018 8312018 12312018 8312018	2500 Days 2500 Days 2500 Days 2500 Days 2200 Days 2100 Days 2100 Days 2100 Days 2100 Days 2100 Days 2100 Days 2100 Days 2100 Days 200 Months 200 Days 200 Days 200 Days 200 Days 200 Days 200 Days	00 None 00 None	Legaly Committed N Legaly Committed N	Deposital = Sank Deposital = Sank	Banka Banka	NEEDAWK Standard Bank ABSA ABSA ABSA NEEDBAWK Standard Bank Standard Bank Standard Bank Standard Bank ABSA NEEDBAWK NEEDBAWK Standard Bank ABSA NEEDBAWK Standard Bank NEEDBAWK Standard Bank NEEDBAWK Standard Bank NEEDBAWK Standard Bank NEEDBAWK Standard Bank	Varistabe Varistabe	Monthly Monthly	7 05 8.33 8.80 8.85 8.95 8.95 8.95 7.05 7.05 7.05 7.05 7.05 7.45 6.66 6.62 7.15 7.15 7.05 7.25 7.20 7.72 8.40	00 00 00 00 00 00 00 00 00 00 00 00 00	00 00 00 00 00 00 00 00 00 00 00 00 00	00 00 00 00 00 00 00 00 00 00 00 00 00
122 460 123 461 133 462 134 463 134 465 134 465 135 467 135 469 138 470 139 471 140 472 144 473 144 473 144 475 144 476 144 476 144 476 144 476 146 481 150 482 151 483 152 484 153 485	742018 7312018 740018 7312018 740018 7312018 740018 7312018 740018 7312018 740018 7312018 740018 7312018 7400018 7312018 7400018 7312018 7400018 7312018 7412018 7312018 7312018 7312018 7312018 6312018 7312018 6312018 7312018 6312018 6312018 6312018 6312018 6312018 6312018 6112018 6312018 6112018 6312018 6112018 6312018 6112018 6112018 6112018 6112018 6112018 6112018 6112018 6112018 6112018 6112018 1120018 6112018 1120018 6112018 1120018 6112018 1120018 6112018 1120	2500 Days 2500 Days 2500 Days 2500 Days 2200 Days 2100 Days 2100 Days 2100 Days 2100 Days 2100 Days 2100 Days 2100 Days 2100 Days 200 Months 200 Months 20	00 None 00	Legaly Committed N Legaly Committed N	Depositia - Bank Depositia - Bank	Banka Banka	NEEDAWK Standard Bank ABSA ABSA ABSA NEDBAWK Standard Bank Standard Bank Standard Bank Standard Bank ABSA NEDBAWK NEDBAWK Standard Bank ABSA NEDBAWK Standard Bank NEDBAWK Standard Bank NEDBAWK Standard Bank NEDBAWK Standard Bank NEDBAWK Standard Bank NEDBAWK Standard Bank	Varisbie Var	Monthly Monthly	7 05 6.83 6.80 6.85 6.85 6.85 6.83 6.35 6.43 6.43 6.45 7.45 6.45 7.45 6.50 6.66 6.62 7.15 7.61 7.05 7.25 7.20 7.20 7.25 8.40 7.85	00 00 00 00 00 00 00 00 00 00 00 00 00	00 00 00 00 00 00 00 00 00 00 00 00 00	00 00 00 00 00 00 00 00 00 00 00 00 00
122 460 123 461 130 462 131 463 132 464 133 465 135 467 136 468 137 469 138 470 139 471 140 472 141 473 142 474 143 475 144 475 144 476 146 478 146 478 146 478 147 479 146 481 150 482 151 483 152 484 153 485 154 486	742013 72112018 742013 72112018 742013 72112018 742018 72112018 742018 72112018 742018 72112018 742018 72112018 7120018 72112018 7120018 72112018 7120018 72112018 7120018 72112018 7120018 72112018 7120018 8212018 71212018 8212018 71212018 8212018 71212018 8212018 71212018 8212018 71212018 8212018 71212018 8212018 71212018 8212018 71212018 8122018 8122018 8122018 8122018 8122018 8122018 8122018 8122018 8122018 8122018 8122018 8122018 8122018 8122018 8122018 8122018 812312018 8122010	2500 Days 2500 Days 2500 Days 2500 Days 2500 Days 2200 Days 2100 Days 2100 Days 2100 Days 2100 Days 2100 Days 2100 Days 2100 Days 2100 Months 200 Months 2	00 None 00 None	Legaly Committed N Legaly Committed N	Deposital = Sank Deposital = Sank	Banka Banka	NEEDAWK Standard Bank ABSA ABSA ABSA NEDBAWK NEDBAWK NEDBAWK Standard Bank Standard Bank Standard Bank Standard Bank ABSA NEDBAWK NEDBAWK Standard Bank NEDBAWK Standard Bank NEDBAWK Standard Bank NEDBAWK Standard Bank Standard Bank Standard Bank	Vertilde Vertilde	Monthy Monthy	7 05 8.33 8.80 8.85 8.95 8.95 8.95 7.05 7.05 7.05 7.05 7.05 7.05 7.05 7.05 7.45 6.66 6.62 7.15 7.05 7.25 7.20 7.72 8.40 7.85 7.82	20 20 20 20 20 20 20 20 20 20	00 00 00 00 00 00 00 00 00 00 00 00 00	00 00 00 00 00 00 00 00 00 00 00 00 00
122 460 123 461 131 463 131 463 132 464 133 465 134 465 135 467 136 467 136 467 136 470 146 477 146 473 146 476 147 479 146 477 146 477 146 477 146 477 146 477 146 478 147 479 146 481 150 482 151 483 152 484 155 487	742018 7312018 740018 7312018 740018 7312018 740018 7312018 740018 7312018 740018 7312018 740018 7312018 740018 7312018 740018 7312018 740018 7312018 740018 7312018 7312018 6312018 7312018 6312018 7312018 6312018 6312018 6312018 6312018 6312018 6312018 6312018 6312018 6312018 6312018 6312018 6312018 6312018 6312018 6312018 6312018 6312018 6312018 63212018 6312018 11202018 6312018 11202018 7312018 6521019 7312018 6521019 7312018 6521019 7312018 652110 7312018 652101	2500 Days 2500 Days 2500 Days 2500 Days 2200 Days 2100 Days 2100 Days 2100 Days 2100 Days 2100 Days 2100 Days 2100 Days 2100 Days 200 Months 200 Months 20	00 None 00	Legaly Committed N Legaly Committed N	Depositia - Bank Depositia - Bank	Esoka Esoka	NEEDAWK Standard Bank ABSA ABSA ABSA NEDBAWK Standard Bank Standard Bank Standard Bank Standard Bank ABSA NEDBAWK NEEDAWK Standard Bank ABSA NEEDAWK Standard Bank NEEDAWK Standard Bank NEEDAWK Standard Bank NEEDAWK Standard Bank NEEDAWK Standard Bank NEEDAWK Standard Bank Standard Bank	Varisbie Var	Monthly Monthl	7 05 6.83 6.80 6.85 6.85 6.85 6.83 6.95 7.05 7.05 7.45 6.50 6.65 7.45 6.50 6.62 7.15 7.61 7.05 7.25 7.20 7.25 7.20 7.25	00 00 00 00 00 00 00 00 00 00 00 00 00	00 00 00 00 00 00 00 00 00 00 00 00 00	00 00 00 00 00 00 00 00 00 00 00 00 00
122 460 123 461 130 462 131 463 132 464 133 465 135 467 136 468 137 469 138 470 139 471 140 472 144 473 144 473 144 473 144 476 146 478 146 479 146 479 146 481 150 482 151 483 152 484 153 485 154 486	7/40/018 7/31/2018 7/40/018 7/31/2018 7/40/018 7/31/2018 7/40/018 7/31/2018 7/40/018 7/31/2018 7/40/018 7/31/2018 7/40/018 7/31/2018 7/40/018 7/31/2018 7/40/018 7/31/2018 7/40/018 7/31/2018 7/31/2018 6/31/2018 7/31/2018 6/31/2018 7/31/2018 6/31/2018 7/31/2018 6/31/2018 7/31/2018 6/31/2018 6/31/2018 6/31/2018 6/31/2018 6/31/2018 6/31/2018 1/22/018 6/31/2018 1/22/018 6/31/2018 1/22/018 6/31/2018 1/22/018 6/32/2018 1/22/018 6/32/2018 1/22/018 6/32/2018 1/22/018 7/32/2018 6/52/019 7/32/2018 6/52/019 7/32/2018 6/52/019 7/32/2018 6/52/019	2500 Days 2500 Days 2500 Days 2500 Days 2500 Days 2500 Days 2100 Days 2100 Days 2100 Days 2100 Days 2100 Days 2100 Days 2100 Days 2100 Days 100 Months 200	00 None 00 None	Legaly Committed N Legaly Committed N	Deposital = Sank Deposital = Sank	Banka Banka	NEEDAWK Standard Bank ABSA ABSA ABSA NEEDAWK NEEDAWK NEEDAWK Standard Bank Standard Bank Standard Bank Standard Bank NEDAWK NEEDAWK NEEDAWK Standard Bank NEEDAWK Standard Bank NEEDAWK Standard Bank Standard Bank NEEDAWK ABSA Standard Bank Standard Bank Standard Bank Standard Bank Standard Bank Standard Bank Standard Bank	Vertilde Vertilde	Monthy Mo	7 05 8.33 8.80 8.85 8.95 8.95 8.95 7.05 7.25 7.20 7.72 8.30 7.85	20 20 20 20 20 20 20 20 20 20	00 00 00 00 00 00 00 00 00 00 00 00 00	00 00 00 00 00 00 00 00 00 00 00 00 00
122 460 123 461 131 463 131 463 132 464 133 465 134 466 135 467 136 467 136 469 138 471 140 472 144 473 144 473 144 475 144 476 144 476 144 476 144 476 146 481 155 482 151 483 152 484 155 487 155 487 155 488 157 489	742018 7312018 740018 7312018 740018 7312018 740018 7312018 740018 7312018 740018 7312018 740018 7312018 740018 7312018 740018 7312018 7400018 7312018 7512018 7312018 7512018 7312018 7512018 6312018 7512018 6312018 7512018 6312018 6312018 6312018 6312018 6122018 6312018 6122018 6312018 6122018 6122018 6122018 6122018 6122018 6122018 6122018 6122018 1122018 6122018 1122018 6122018 1122018 6122018 1122018 7120018 652019 7120108 652019 7120108 652019 712140018 6142019	2500 Days 2500 Days 2500 Days 2500 Days 2200 Days 2100 Days 2100 Days 2100 Days 2100 Days 2100 Days 2100 Days 2100 Days 200 Months 200 Months 2	00 None 00	Legaly Committed N Legaly Committed N	Depositia - Bank Depositia - Bank	Esoka Esoka	NEEDAWK Sandard Bank ABSA ABSA ABSA NEDBAWK Sandard Bank Sandard Bank Sandard Bank ABSA ABSA NEDBAWK NEDBAWK Sandard Bank ABSA NEDBAWK Sandard Bank NEDBAWK Sandard Bank NEDBAWK Sandard Bank NEDBAWK Sandard Bank NEDBAWK Sandard Bank Sandard Bank NEDBAWK ABSA Sandard Bank	Varisbie Var	Monthly Monthl	7.05 6.83 6.80 6.85 6.95 6.95 6.95 7.05 7.25 7	00 00 00 00 00 00 00 00 00 00 00 00 00	00 00 00 00 00 00 00 00 00 00 00 00 00	00 00 00 00 00 00 00 00 00 00 00 00 00
122 460 123 461 130 462 131 463 132 464 133 465 135 467 136 468 137 469 138 470 139 471 140 472 144 473 144 473 144 473 144 476 144 476 145 477 146 478 147 479 146 481 159 482 151 483 155 481 155 485 155 487 156 488 157 489 158 480	742018 7312018 740018 7312018 740018 7312018 740018 7312018 740018 7312018 740018 7312018 740018 7312018 740018 7312018 740018 7312018 7400018 7312018 7400018 7312018 7412018 7312018 7412018 6312018 7412018 6312018 7412018 6312018 7412018 6312018 7412018 6312018 7412018 6312018 7412018 6312018 7412018 6312018 7412018 6312018 7412018 6122018 6312018 1122018 6122018 1122018 6122018 1122018 7122018 652019 7122018 652019 7122018 652019 7122018 652019 712202018 652019 </td <td>2500 Days 2500 Days 2500 Days 2500 Days 2500 Days 2500 Days 2100 Days 2100 Days 2100 Days 2100 Days 2100 Days 2100 Days 2100 Days 2100 Months 200 Months 2</td> <td>00 None 00 None</td> <td>Legaly Committed N Legaly Committed N</td> <td>Deposital = Sank Deposital = Sank</td> <td>Banka Banka</td> <td>NEEDAWK Standard Bank ABSA ABSA ABSA NEDBAWK NEDBAWK NEDBAWK Standard Bank Standard Bank Standard Bank Standard Bank NEDBAWK NEDBAWK Standard Bank NEDBAWK Standard Bank NEDBAWK Standard Bank NEDBAWK Standard Bank NEDBAWK Standard Bank NEDBAWK ABSA NEDBAWK Standard Bank NEDBAWK ABSA NEDBAWK ABSA Standard Bank</td> <td>Vertilde Vertilde</td> <td>Monthy Mo</td> <td>7 05 8.33 8.80 8.85 8.95 8.95 8.95 7.05 7.05 7.05 7.05 7.05 7.05 7.45 6.66 6.66 6.50 7.05 7.15 7.15 7.15 7.05 7.25 7.25 7.25 7.25 8.38 7.85</td> <td>20 20 20 20 20 20 20 20 20 20</td> <td>00 00 00 00 00 00 00 00 00 00 00 00 00</td> <td>00 00 00 00 00 00 00 00 00 00 00 00 00</td>	2500 Days 2500 Days 2500 Days 2500 Days 2500 Days 2500 Days 2100 Days 2100 Days 2100 Days 2100 Days 2100 Days 2100 Days 2100 Days 2100 Months 200 Months 2	00 None 00 None	Legaly Committed N Legaly Committed N	Deposital = Sank Deposital = Sank	Banka Banka	NEEDAWK Standard Bank ABSA ABSA ABSA NEDBAWK NEDBAWK NEDBAWK Standard Bank Standard Bank Standard Bank Standard Bank NEDBAWK NEDBAWK Standard Bank NEDBAWK Standard Bank NEDBAWK Standard Bank NEDBAWK Standard Bank NEDBAWK Standard Bank NEDBAWK ABSA NEDBAWK Standard Bank NEDBAWK ABSA NEDBAWK ABSA Standard Bank	Vertilde Vertilde	Monthy Mo	7 05 8.33 8.80 8.85 8.95 8.95 8.95 7.05 7.05 7.05 7.05 7.05 7.05 7.45 6.66 6.66 6.50 7.05 7.15 7.15 7.15 7.05 7.25 7.25 7.25 7.25 8.38 7.85	20 20 20 20 20 20 20 20 20 20	00 00 00 00 00 00 00 00 00 00 00 00 00	00 00 00 00 00 00 00 00 00 00 00 00 00
122 460 123 461 131 463 131 463 132 464 133 465 135 467 135 467 135 469 138 471 139 471 140 472 144 473 144 473 144 473 144 476 144 477 146 477 146 477 146 477 146 477 146 477 146 478 147 479 146 481 159 482 151 483 152 484 155 487 155 487 155 488 155 487	742018 7312018 740018 7312018 740018 7312018 740018 7312018 740018 7312018 740018 7312018 740018 7312018 740018 7312018 740018 7312018 7400018 7312018 7410018 7312018 7512018 7312018 7512018 7312018 7512018 8312018 7512018 8312018 8312018 8122018 8312018 8122018 8312018 8122018 8120218 8122018 8120218 8122018 8120218 8122018 8120218 8122018 8120218 8122018 8120218 8122018 8120218 8122018 8120218 8122018 8120218 8122018 8120218 8122018 8120218 8122018 81202018 82320	2500 Days 2100 Days 2100 Days 2100 Days 2100 Days 2100 Days 2100 Months 200 Months 200 Months 200 Months 600 Months	00 None 00 None	Legaly Committed N Legaly Committed N	Doposita - Bank Doposita - Bank	Esoka Esoka	NEEDAWK Siandard Bank ABSA ABSA NEDBAWK NEDBAWK NEDBAWK Siandard Bank Siandard Bank Siandard Bank ABSA NEDBAWK NEDBAWK NEDBAWK Siandard Bank ABSA NEDBAWK Siandard Bank NEDBAWK Siandard Bank Siandard Bank NEDBAWK Siandard Bank Siandard Bank NEDBAWK ABSA NEDBAWK ABSA	Varisbie Var	Monthly Monthl	7.05 6.83 6.80 6.85 6.95 6.95 6.95 7.05 6.83 6.83 6.83 6.83 6.83 7.05 7.05 7.05 7.05 7.05 7.05 7.05 6.65 7.15 7.45 6.60 6.65 7.15 7.15 7.25 7	00 00 00 00 00 00 00 00 00 00 00 00 00		00 00 00 00 00 00 00 00 00 00 00 00 00
122 460 123 461 130 462 131 463 132 464 133 465 135 467 136 468 137 469 138 470 139 471 140 472 144 473 144 473 144 473 144 476 144 476 145 477 146 478 147 479 146 478 147 479 146 481 159 482 157 483 155 481 155 485 155 489 155 489 156 48	742018 7312018 740018 7312018 740018 7312018 740018 7312018 740018 7312018 740018 7312018 740018 7312018 740018 7312018 740018 7312018 740018 7312018 740018 7312018 7400018 7312018 7412018 2312018 7412018 6312018 7412018 6312018 7412018 6312018 7412018 6312018 7412018 6312018 7412018 6312018 7412018 6312018 7412018 6312018 7412018 6122018 6122018 11280018 6122018 11280018 6122018 11280018 71280018 652121011 71280018 652121011 71280018 65212101 71280018 652121011 71280018	2500 Days 2500 Days 2500 Days 2500 Days 2500 Days 2500 Days 2100 D	00 None 00 None	Legaly Committed N Legaly Committed N	Deposital = Sank Deposital = Sank	Banka Banka	NEEDAWK Standard Bank ABSA ABSA ABSA NEDBAWK NEEDAWK NEEDAWK Standard Bank Standard Bank Standard Bank Standard Bank ABSA NEDBAWK NEEDAWK NEEDAWK Standard Bank NEEDAWK Standard Bank NEEDAWK Standard Bank Standard Bank Standard Bank Standard Bank Standard Bank Standard Bank Standard Bank Standard Bank Standard Bank Standard Bank NEDBAWK ABSA NEDBAWK ABSA NEDBAWK ABSA NEDBAWK ABSA NEDBAWK ABSA NEDBAWK ABSA NEDBAWK ABSA NEDBAWK ABSA	Varistabe Varist	Monthy Mo	7 05 8.33 8.80 8.85 8.95 8.95 8.95 7.05 7.20 7.20 7.20 7.25 8.38 7.85	20 20 20 20 20 20 20 20 20 20		
129, 460, 120, 461, 130, 462, 131, 463, 132, 464, 133, 465, 135, 467, 139, 468, 137, 469, 139, 470, 139, 471, 140, 472, 144, 473, 144, 473, 144, 473, 144, 476, 144, 477, 144, 476, 144, 477, 144, 477, 144, 476, 144, 477, 144, 476, 144, 477, 144, 476, 145, 447, 151, 483, 151, 485, 155, 487, 155, 486, 155, 487, 156, 489, 156, 480, 159, 481, 159, 481, 150, 4	741.0218 721.0218 742.0218 721.0218 742.0218 731.0218 742.0218 731.0218 742.0218 731.0218 742.0218 731.0218 742.0218 731.0218 742.0218 731.0218 742.0218 731.0218 731.0218 731.0218 731.0218 831.0218 731.0218 831.0218 731.0218 831.0218 731.0218 831.0218 731.0218 831.0218 731.0218 831.0218 831.0218 811.0218 831.0218 811.0218 831.0218 811.0218 831.0218 811.0218 831.0218 811.0218 831.0218 811.0218 831.0218 811.0218 831.0218 811.0218 831.0218 811.0218 831.0218 811.0218 831.0218 811.0218 831.0218 811.02118 831.0218 811.0211	2500 Days 2500 Days 2500 Days 2500 Days 2500 Days 2500 Days 2100 D	00 None 00 None	Legaly Committed N Legaly Committed N	Doposita - Bank Doposita - Bank	Banks Banks	NEEDAWK Siandard Bank ABSA ABSA ABSA NEDBAWK NEDBAWK NEDBAWK Siandard Bank Siandard Bank Siandard Bank ABSA NEDBAWK NEDBAWK NEDBAWK Siandard Bank ABSA NEDBAWK Siandard Bank NEDBAWK Siandard Bank NEDBAWK Siandard Bank Siandard Bank NEDBAWK Siandard Bank Siandard Bank Siandard Bank NEDBAWK Siandard Bank Siandard Bank Siandard Bank NEDBAWK Siandard Bank Siandard Bank Siandard Bank Siandard Bank Siandard Bank Siandard Bank Siandard Bank Siandard Bank Siandard Bank Siandard Bank NEDBAWK ABSA NEDBAWK ABSA NEDBAWK Siandard Bank NEDBAWK ABSA NEDBAWK Siandard Bank Siandard Bank NEDBAWK Siandard Bank Siandard Bank Siandard Bank Siandard Bank Siandard Bank Siandard Bank Siandard Bank Siandard Bank Siandard Bank Siandard Bank	Verlable Verlable Verlable Verlable Verlable Var	Monthly Monthl	7.05 6.83 6.80 6.85 6.95 6.95 6.95 7.05 7.25 7.25 7.25 7.25 7.35 7	00 00 00 00 00 00 00 00 00 00 00 00 00		00 00 00 00 00 00 00 00 00 00 00 00 00
122 460 123 461 130 462 131 463 132 464 133 465 135 467 136 468 137 469 138 470 139 471 140 472 141 473 144 476 144 476 144 476 144 476 144 476 146 479 146 481 150 482 151 483 155 485 155 485 155 489 155 489 155 489 155 489 155 489	742018 7212018 740018 7212018 740018 7212018 740018 7212018 740018 7212018 740018 7212018 740018 7212018 740018 7212018 740018 7212018 740018 7212018 740018 7212018 740018 7212018 7412018 7212018 7412018 6212018 7412018 6212018 7412018 6212018 7412018 6212018 7412018 6212018 7412018 6212018 6312018 6122018 6312018 6122018 6122018 1126018 6122018 1126018 6122018 1126018 71202018 1126018 71202018 1126018 71202018 1126018 71202018 1126018 71202018 1126018 71202018 112	2500 Days 2500 Days 2500 Days 2500 Days 2500 Days 2500 Days 2100 D	00 None 00 None	Legaly Committed N Legaly Committed N	Deposital - Bank Deposital - Bank	Bunka Bunka	NEEDAWK Standard Bank ABSA ABSA ABSA NEDBAWK NEEDAWK NEEDAWK Standard Bank Standard Bank Standard Bank Standard Bank ABSA NEDBAWK NEEDAWK NEEDAWK Standard Bank NEEDAWK Standard Bank Standard Bank NEDBAWK ABSA NEDBAWK	Vertilde Vertilde	Monthy Mo	7 05 8.33 8.80 8.85 8.95 8.95 8.33 8.33 8.33 8.33 7.05 7.05 7.05 7.05 7.05 7.05 7.05 7.05 7.05 7.45 8.50 7.05 7.25 7.20 7.25 8.38 7.85 7.80 7.85 7.80 7.85 7.80 7.85 7.80 7.85 7.80 7.85 7.80 7.85 7.80 7.85 7.80 7.85 7.80 7.85 7.80 7.85 7.80 7.85 7.80 7.85 7.80 7.85 7.80 7.85 7.80 7.85 7.80	20 20 20 20 20 20 20 20 20 20		
122 460 123 461 130 462 131 463 132 464 133 465 135 467 139 468 135 467 139 470 139 470 139 471 140 472 144 473 144 473 144 475 146 473 146 473 146 476 146 480 151 465 153 465 155 467 155 467 156 467 155 467 156 469 157 489 158 460	741.0218 721.0218 742.0218 721.0218 742.0218 721.0218 742.0218 721.0218 742.0218 721.0218 742.0218 721.0218 742.0218 721.0218 742.0218 721.0218 742.0218 721.0218 742.0218 721.0218 742.0218 721.0218 742.0218 721.0218 743.0218 823.0218 743.0218 823.0218 743.0218 823.0218 743.0218 823.0218 813.0218 873.0218 813.0218 873.0218 813.0218 873.0218 813.0218 873.0218 813.0218 873.0218 813.0218 873.0218 813.0218 873.0218 813.0218 873.0218 813.0218 873.0218 813.0218 873.0218 813.0218 873.0218 813.0218 873.0218 813.0218 873.0218<	2500 Days 2100 Days 2100 Days 2100 Days 2100 Days 2100 Days 2100 Months 200 Months	00 None 00 None	Legaly Committed N Legaly Committed N	Deposite - Bank Deposite - Bank	Banka Banka	NEEDAWK Siandard Bank AISSA AISSA NEDBANK NEDBANK NEDBANK Siandard Bank Siandard Bank Siandard Bank Siandard Bank NEDBANK NEDBANK NEDBANK Siandard Bank AISSA NEDBANK Siandard Bank AISSA NEDBANK Siandard Bank Siandard Bank Siandard Bank Siandard Bank Sistandard Bank	Variable Var	Monthly Monthl	7.05 6.83 6.80 6.85 6.95 6.95 6.95 7.05 7.15 7.05	00 00 00 00 00 00 00 00 00 00 00 00 00		00 00 00 00 00 00 00 00 00 00
122 460 123 461 130 462 131 463 132 464 133 465 135 467 136 468 137 469 138 470 139 471 140 472 141 473 144 476 144 476 144 476 144 476 144 476 146 479 146 481 150 482 151 483 155 483 155 485 155 485 485 485 155 48	742018 7212018 740018 7212018 740018 7212018 740018 7212018 740018 7212018 740018 7212018 740018 7212018 740018 7212018 740018 7212018 740018 7212018 740018 7212018 740018 7212018 7412018 7212018 7412018 7212018 7412018 6212018 7412018 6212018 7412018 6212018 7412018 6212018 7412018 6212018 6312018 6122018 6312018 6122018 6122018 6122018 6122018 6122018 6122018 6122018 7122018 6122018 7122018 6122018 7122018 7128018 7122018 7128018 7122018 7128018 71280218 6120191<	2500 Days 2500 Days 2500 Days 2500 Days 2500 Days 2500 Days 2200 Days 2100 Days 200 Days 2100 Days 200 Days 2100 Day	00 None 00 None	Legaly Committed N Legaly Committed N	Deposital - Bank Deposital - Bank	Bunka Bunka	NEEDAWK Standard Bank ABSA ABSA ABSA ABSA NEEDAWK NEEDAWK Standard Bank Standard Bank Standard Bank Standard Bank NEDAWK NEEDAWK NEEDAWK Standard Bank NEEDAWK Standard Bank Standard Bank NEEDAWK ABSA NEDAWK ABSA NEDAWK ABSA NEDAWK ABSA NEDAWK ABSA NEDAWK ABSA NEDAWK ABSA NEDAWK ABSA NEDAWK ABSA Standard Bank NEDAWK ABSA NEDAWK ABSA NEDAWK ABSA NEDAWK ABSA NEDAWK ABSA NEDAWK ABSA NEDAWK ABSA NEDAWK ABSA NEDAWK ABSA NEDAWK ABSA ABSA ABSA ABSA ABSA ABSA ABSA ABS	Vertilde Ver	Monthy Mo	7 05 8.33 8.80 8.85 8.95 8.95 8.33 8.33 8.33 7.05 7.20 7.25 7.30 7.37 7.30 7.30 7.37 7.30 7.30 7.37 7.30 7.40 7.40 7.40 7.40 7.40 7.40 7.40 7.40 7.40 7.40 7.40 7.40 7.00	20 20 20 20 20 20 20 20 20 20		
122 460 123 461 130 462 131 463 132 464 133 465 135 467 139 468 135 467 139 470 139 470 139 471 140 472 144 473 144 473 144 475 146 473 146 473 146 476 146 480 151 467 155 467 156 469 158 460	7.42013 7.21.2018 7.42013 7.21.2018 7.42014 7.21.2018 7.42018 7.21.2018 7.42018 7.21.2018 7.42018 7.21.2018 7.42018 7.21.2018 7.42018 7.21.2018 7.42018 7.21.2018 7.42018 7.21.2018 7.42018 7.21.2018 7.42018 7.21.2018 7.42018 7.21.2018 7.43.2018 8.22.2018 7.43.2018 8.22.2018 8.43.2018 8.42.2018 8.43.2018 8.42.2018 8.43.2018 8.42.2018 8.43.2018 8.42.2018 8.43.2018 8.42.2018 8.43.2018 8.42.2018 8.43.2018 8.42.2018 8.43.2018 8.42.2018 8.43.2018 8.42.2018 8.43.2018 8.42.2018 8.43.2018 8.42.2018 8.43.2018 8.42.2018 8.43.2018 8.42.2018 8.43.	2500 Days 2100 Days 2100 Days 2100 Days 2100 Days 2100 Days 2100 Months 200 Months	00 None 00 None	Legaly Committed N Legaly Committed N	Doposita - Bank Doposita - Bank	Gunka Gunka	NEEDAWK Siandard Bank ABSA ABSA ABSA NEDBAWK NEDBAWK NEDBAWK NEDBAWK Siandard Bank Siandard Bank ABSA ABSA NEDBAWK NEDBAWK NEDBAWK NEDBAWK NEDBAWK Siandard Bank ABSA NEDBAWK Siandard Bank ABSA NEDBAWK Siandard Bank Siandard Bank Dask NEDBAWK	Variable Varia Varia Variable Varia Varia Varia Variable Varia Variable Variable Variable Varia	Monthly Monthl	7.05 6.83 6.80 6.85 6.95 6.95 6.95 7.05 7.45 6.66 6.69 7.15 7.15 7.15 7.15 7.05 7.15 7.05 7.15 7.05 7.15 7.05 7.15 7.05 7.15 7.05 7.15 7.05 7.15 7.15 7.05 7.15 7.25 7.35 7.35 7.35 7.35 7.35 7.35 7.35 7.35 7.30 7.37 7.30 7.37 7.30 7.30 7.37 7.30 7.30 7.37 7.30 7.30 7.37 7.30 7.35 7.30 7.35 7.30 7.35 7.30 7.35 7.30 7.37 7.30 7.37 7.30 7.30 7.30 7.35 7.30 7.35 7.30 7.40 7	00 00 00 00 00 00 00 00 00 00 00 00 00		00 00 00 00 00 00 00 00 00 00
122 400 123 461 130 462 131 463 132 464 133 465 135 467 136 468 137 469 138 470 139 471 140 472 141 473 144 476 144 476 144 476 145 477 146 478 147 479 146 478 147 479 146 481 159 482 159 482 159 482 159 483 159 484 159 48	742018 7212018 740018 7212018 740018 7212018 740018 7212018 740018 7212018 740018 7212018 740018 7212018 740018 7212018 740018 7212018 740018 7212018 740018 7212018 740018 7212018 7412018 7212018 7412018 7212018 7412018 6232018 7412018 6232018 6312018 6232018 6312018 6232018 6312018 6232018 6312018 6122018 6122018 1122018 6122018 1122018 6122018 12231018 7122018 12231018 7122018 652019 7122018 652019 71240018 6142019 7124018 6142019 712402018 6142019 712402018 6142	2500 Days 2500 Days 2500 Days 2500 Days 2500 Days 2500 Days 2200 Days 2100 Days 200 Months 600 Mo	00 None 00 None	Legaly Committed N Legaly Committed N	Deposital - Bank Deposital - Bank	Bunka Bunka	NEEDAWK Standard Bank ABSA ABSA ABSA ABSA NEEDAWK NEEDAWK Standard Bank Standard Bank Standard Bank Standard Bank NEDAWK NEEDAWK NEEDAWK Standard Bank ABSA NEEDAWK Standard Bank Standard Bank NEDAWK ABSA NEDAWK ABSA Standard Bank NEDAWK NEDAWK NEDAWK NEDAWK NEDAWK NEDAWK NEDAWK	Vertisbie Vertis	Monthy Mo	7 05 8 33 8 80 8 85 8 95 8 95 8 95 8 95 7 05 8 65 8 65 7 05 8 7 05 8 7 05 8 7 05 7 05 7 05 7 05 8 7 05 7 0	200 200 200 200 200 200 200 200 200 200	00 00 00 00 00 00 00 00 00 00 00 00 00	
122 460 123 461 130 462 131 463 132 464 133 465 135 467 136 468 135 467 139 470 139 471 139 470 139 471 144 473 144 473 144 473 144 475 144 476 146 481 150 481 151 485 155 487 155 487 155 487 155 487 155 486 155 487 155 486 155 486 155 487 155 486 155 486 155 487 156 480 157 489 156 480 156 48	7.42013 7.21.2018 7.42013 7.21.2018 7.42014 7.21.2018 7.42018 7.21.2018 7.40018 7.21.2018 7.40018 7.21.2018 7.40018 7.21.2018 7.40018 7.21.2018 7.40018 7.21.2018 7.40018 7.21.2018 7.41.2018 7.21.2018 7.41.2018 2.21.2018 7.41.2018 2.22.2018 7.41.2018 2.22.2018 7.41.2018 2.22.2018 8.41.2018 1.42.2018 8.41.2018 1.42.2018 8.41.2018 1.42.2018 8.41.2018 1.42.2018 8.41.2018 1.42.2018 8.41.2018 1.42.2018 8.41.2018 1.42.2018 9.41.2018 1.42.2018 9.41.2018 1.42.2018 9.41.2018 1.42.2018 9.41.2018 1.42.2018 9.41.2018 1.42.2018 9.41.2018 1.42.2018 <td< td=""><td>2500 Days 2500 Days 2500 Days 2500 Days 2500 Days 2500 Days 2500 Days 2100 Days 200 Months 200 Mont</td><td>00 None 00 None</td><td>Legaly Committed N Legaly Committed N</td><td>Doposita - Bank Doposita - Bank</td><td>Gorks Gorks</td><td>NEEDAWK Siandard Bank ABSA ABSA ABSA NEDBANK NEDBANK NEDBANK Siandard Bank Siandard Bank Siandard Bank ABSA NEDBANK NEDBANK NEDBANK Siandard Bank ABSA NEDBANK Siandard Bank Siandard Bank Siandard Bank Siandard Bank Siandard Bank Siandard Bank Siandard Bank Sistandard Bank NEDBANK NEDBANK Sistandard Bank Sistandard Bank</td><td>Variable Var</td><td>Monthly Monthl</td><td>7.05 6.83 6.80 6.85 6.95 6.95 7.05 7.15 7.05 7.25 7.05 7.05 7.05 7.25 7.05 7.05 7.25 7.05 7.05 7.25 7.05 7.05 7.25 7.05 7.05 7.05 7.05 7.05 7.25 7.05 7</td><td>00 00 00 00 00 00 00 00 00 00 00 00 00</td><td>00 00 00 00 00 00 00 00 00 00 00 00 00</td><td>00 00 00 00 00 00 00 00 00 00</td></td<>	2500 Days 2500 Days 2500 Days 2500 Days 2500 Days 2500 Days 2500 Days 2100 Days 200 Months 200 Mont	00 None 00 None	Legaly Committed N Legaly Committed N	Doposita - Bank Doposita - Bank	Gorks Gorks	NEEDAWK Siandard Bank ABSA ABSA ABSA NEDBANK NEDBANK NEDBANK Siandard Bank Siandard Bank Siandard Bank ABSA NEDBANK NEDBANK NEDBANK Siandard Bank ABSA NEDBANK Siandard Bank Siandard Bank Siandard Bank Siandard Bank Siandard Bank Siandard Bank Siandard Bank Sistandard Bank NEDBANK NEDBANK Sistandard Bank Sistandard Bank	Variable Var	Monthly Monthl	7.05 6.83 6.80 6.85 6.95 6.95 7.05 7.15 7.05 7.25 7.05 7.05 7.05 7.25 7.05 7.05 7.25 7.05 7.05 7.25 7.05 7.05 7.25 7.05 7.05 7.05 7.05 7.05 7.25 7.05 7	00 00 00 00 00 00 00 00 00 00 00 00 00	00 00 00 00 00 00 00 00 00 00 00 00 00	00 00 00 00 00 00 00 00 00 00
122 400 123 401 130 402 131 403 132 404 133 405 134 406 135 407 138 407 139 407 139 471 140 472 141 473 144 476 144 476 144 476 144 476 144 476 144 476 144 476 144 476 145 480 146 481 159 482 159 482 159 482 159 482 159 483 159 483 155 483 156 485 156 483 156 485 156 483 156 483 156 485 156 483 156 485 156 485 156 485 156 485 156 485 156 485 156 156 156 15	742018 7212018 740018 7212018 740018 7212018 740018 7212018 740018 7212018 740018 7212018 740018 7212018 740018 7212018 740018 7212018 740018 7212018 740018 7212018 740018 7212018 740018 7212018 7412018 7212018 7412018 6232018 7412018 6232018 6312018 6232018 7412018 6232018 6312018 6232018 6312018 6122018 6312018 6122018 6122018 6122018 6122018 6122018 6122018 6122018 6122018 6122018 7120018 6122018 7120018 6122018 7120018 6120101 7120018 6120101 7120018 6120101 <td>2500 Days 2500 Days 2500 Days 2500 Days 2500 Days 2500 Days 2200 Days 2100 D</td> <td>00 None 00 Non</td> <td>Legaly Committed N Legaly Committed N</td> <td>Deposita - Sank Deposita - Sank</td> <td>Bunka Bunka</td> <td>NEEDAWK Standard Bank ABSA ABSA ABSA ABSA NEEDAWK NEEDAWK Standard Bank Standard Bank Standard Bank Standard Bank NEDAWK NEEDAWK NEEDAWK Standard Bank ABSA NEEDAWK Standard Bank Standard Bank NEDAWK ABSA NEDAWK ABSA ABSA ABSA Standard Bank Standard Bank NEDAWK NEDAWK NEDAWK NEDAWK NEDAWK NEDAWK</td> <td>Vertisten Vertis</td> <td>Monthy Mo</td> <td>7 05 8 33 8 30 8 35 8 35 8 35 8 35 8 35 7 05 7 05 8 35 7 05 8 35 7 05 8 45 7 05 8 45 7 05 8 45 7 05 8 40 7 45 8 38 7 45 8 40 7 45 8 38 7 45 8 40 7 45 8 38 7 45 8 38 7 45 8 38 7 45 8 40 7 45 8 38 7 45 8 38 7 45 8 40 7 45 7 45 8 38 7 45 8 40 7 45 7 40 7 7 7 8 3 7 40 7 7 7 8 40 7 7 7 8 3 7 40 7 7 70 8 40 7 7 40 7 70 8 40 8 40 8 40 8 30 8 30 8</td> <td>.00 .00 .00 .00 .00 .00 .00 .00 .00 .00</td> <td>00 00 00 00 00 00 00 00 00 00 00 00 00</td> <td>00 00 00 00 00 00 00 00 00 00 00 00 00</td>	2500 Days 2500 Days 2500 Days 2500 Days 2500 Days 2500 Days 2200 Days 2100 D	00 None 00 Non	Legaly Committed N Legaly Committed N	Deposita - Sank Deposita - Sank	Bunka Bunka	NEEDAWK Standard Bank ABSA ABSA ABSA ABSA NEEDAWK NEEDAWK Standard Bank Standard Bank Standard Bank Standard Bank NEDAWK NEEDAWK NEEDAWK Standard Bank ABSA NEEDAWK Standard Bank Standard Bank NEDAWK ABSA NEDAWK ABSA ABSA ABSA Standard Bank Standard Bank NEDAWK NEDAWK NEDAWK NEDAWK NEDAWK NEDAWK	Vertisten Vertis	Monthy Mo	7 05 8 33 8 30 8 35 8 35 8 35 8 35 8 35 7 05 7 05 8 35 7 05 8 35 7 05 8 45 7 05 8 45 7 05 8 45 7 05 8 40 7 45 8 38 7 45 8 40 7 45 8 38 7 45 8 40 7 45 8 38 7 45 8 38 7 45 8 38 7 45 8 40 7 45 8 38 7 45 8 38 7 45 8 40 7 45 7 45 8 38 7 45 8 40 7 45 7 40 7 7 7 8 3 7 40 7 7 7 8 40 7 7 7 8 3 7 40 7 7 70 8 40 7 7 40 7 70 8 40 8 40 8 40 8 30 8	.00 .00 .00 .00 .00 .00 .00 .00 .00 .00	00 00 00 00 00 00 00 00 00 00 00 00 00	00 00 00 00 00 00 00 00 00 00 00 00 00
122 460 123 461 130 462 131 463 132 464 133 465 135 467 136 468 135 467 138 470 139 471 140 472 144 473 144 473 144 475 144 476 145 477 146 478 146 478 146 478 146 478 146 478 147 479 148 480 150 482 151 483 155 481 155 485 155 481 155 486 155 480 155 480 156 487 156 480 156 480 156 487 156 480 156 480 156 480 156 487 156 480 156 48	7.42013 7.21.2018 7.42013 7.21.2018 7.42014 7.21.2018 7.42018 7.21.2018 7.40018 7.21.2018 7.40018 7.21.2018 7.40018 7.21.2018 7.40018 7.21.2018 7.40018 7.21.2018 7.40018 7.21.2018 7.40018 7.21.2018 7.41.2018 2.21.2018 7.41.2018 2.22.2018 7.41.2018 2.22.2018 7.41.2018 2.22.2018 6.31.2018 2.22.2018 6.31.2018 2.42.2018 6.31.2018 2.42.2018 6.31.2018 1.12.2018 6.31.2018 1.12.2018 6.31.2018 1.12.2018 6.31.2018 1.12.2018 6.31.2018 1.12.2018 7.31.2018 6.22.2019 6.31.2018 1.22.2018 7.31.2018 6.22.2019 7.31.2018 6.22.2019 7.31.2018 6.22.2019 7	2500 Days 2500 Days 2500 Days 2500 Days 2500 Days 2500 Days 2500 Days 2100 Days 200 Months 200 Mont	00 None 00	Legaly Committed N Legaly Committed N	Doposita - Bank Doposita - Bank	Banka Banka	NEEDAWK Sandard Bank AISA AISA AISA NEDAWK NEDAWK NEDAWK Standard Bank Standard Bank Standard Bank Standard Bank NEDAWK NEDAWK NEDAWK NEDAWK Standard Bank AISA NEDAWK Standard Bank Standard Bank NEDAWK NEDAWK NEDAWK NEDAWK Standard Bank	Variable Var	Monthly Monthl	7.05 6.83 6.80 6.85 6.95 6.95 6.95 7.05 7.05 7.05 6.66 6.65 7.05 6.66 6.66 7.15 7.45 6.66 6.66 7.15 7.15 7.40 7.40	.00 .00 .00 .00 .00 .00 .00 .00 .00 .00	00 00 00 00 00 00 00 00 00 00 00 00 00	00 00 00 00 00 00 00 00 00 00
122 460 123 461 130 462 131 463 132 464 133 465 135 467 136 468 137 469 138 470 139 471 140 472 141 473 144 476 144 476 144 476 144 476 144 476 144 476 144 476 144 476 145 480 146 481 159 482 159 482 159 482 159 482 159 483 159 482 159 483 159 482 159 483 159 482 159 483 159 484 159 48	7/40/18 7/31/2018 7/40/2018 7/31/2018 7/40/2018 7/31/2018 7/40/2018 7/31/2018 7/40/2018 7/31/2018 7/40/2018 7/31/2018 7/40/2018 7/31/2018 7/40/2018 7/31/2018 7/40/2018 7/31/2018 7/40/2018 7/31/2018 7/40/2018 7/31/2018 7/31/2018 6/31/2018 7/31/2018 6/31/2018 7/31/2018 6/31/2018 6/31/2018 6/31/2018 6/31/2018 6/31/2018 6/31/2018 6/31/2018 6/31/2018 6/31/2018 6/31/2018 6/32/2018 6/31/2018 6/32/2018 6/31/2018 6/32/2018 6/31/2018 6/32/2018 6/31/2018 6/32/2018 6/32/2018 6/32/2018 6/32/2018 6/32/2018 6/32/2018 6/32/2018 12/20208 6/32/2019 12/202018 6/4/2019	2500 Days 2500 Days 2500 Days 2500 Days 2500 Days 2500 Days 2500 Days 2100 D	00 None 00	Legaly Committed N Legaly Committed N	Deposital - Bank Deposital - Bank	Bunka Bunka	NEEDAWK Standard Bank ABSA ABSA ABSA ABSA NEEDAWK NEEDAWK Standard Bank Standard Bank Standard Bank Standard Bank ABSA NEDAWK NEEDAWK NEEDAWK Standard Bank ABSA NEEDAWK Standard Bank Standard Bank Standard Bank Standard Bank Standard Bank Standard Bank Standard Bank Standard Bank Standard Bank NEEDAWK ABSA NEEDAWK ABSA NEEDAWK ABSA NEEDAWK	Vertisbie Fixed Fi	Monthy Mo	7 05 8 33 8 30 8 35 8 35 8 35 8 35 8 35 8 35 7 05 8 35 7 05 8 35 7 05 8 35 7 05 8 45 7 05 8 45 7 05 8 45 7 05 7 25 7 20 7 75 7 20 7 75 7 20 7 75 7 20 7 75 7 20 7 75 7 20 7 75 7 20 7 72 8 38 7 85 7 85	.00 .00 .00 .00 .00 .00 .00 .00 .00 .00	00 00 00 00 00 00 00 00 00 00 00 00 00	00 00 00 00 00 00 00 00 00 00 00 00 00
122 460 123 461 130 462 131 463 132 464 133 465 135 467 136 468 135 467 138 470 139 471 140 472 144 473 144 473 144 475 144 476 145 477 146 478 146 478 146 478 146 478 146 478 147 479 148 480 150 482 151 483 155 481 155 485 155 481 155 486 155 480 155 480 156 487 156 480 156 480 156 487 156 480 156 480 156 480 156 487 156 480 156 48	7.42013 7.21.2018 7.42013 7.21.2018 7.42014 7.21.2018 7.42018 7.21.2018 7.40018 7.21.2018 7.40018 7.21.2018 7.40018 7.21.2018 7.40018 7.21.2018 7.40018 7.21.2018 7.40018 7.21.2018 7.40018 7.21.2018 7.41.2018 2.21.2018 7.41.2018 2.22.2018 7.41.2018 2.22.2018 7.41.2018 2.22.2018 6.31.2018 2.22.2018 6.31.2018 2.42.2018 6.31.2018 2.42.2018 6.31.2018 1.12.2018 6.31.2018 1.12.2018 6.31.2018 1.12.2018 6.31.2018 1.12.2018 6.31.2018 1.12.2018 7.31.2018 6.22.2019 6.31.2018 1.22.2018 7.31.2018 6.22.2019 7.31.2018 6.22.2019 7.31.2018 6.22.2019 7	2500 Days 2500 Days 2500 Days 2500 Days 2500 Days 2500 Days 2100 Days 2100 Days 2100 Days 2100 Days 2100 Days 2100 Days 2100 Days 100 Months 200 Years 200 Years 200 Years	00 None 00	Legaly Committed N Legaly Committed N	Doposita - Bank Doposita - Bank	Banka Banka	NEEDAWK Sandard Bank AISA AISA AISA NEDAWK NEDAWK NEDAWK Standard Bank Standard Bank Standard Bank Standard Bank NEDAWK NEDAWK NEDAWK NEDAWK Standard Bank AISA NEDAWK Standard Bank Standard Bank NEDAWK NEDAWK NEDAWK NEDAWK Standard Bank	Variable Var	Monthy Mo	7.05 6.83 6.80 6.85 6.95 6.95 6.95 7.05 7.05 7.05 6.66 6.65 7.05 6.66 6.66 7.15 7.45 6.66 6.66 7.15 7.15 7.40 7.40	.00 .00 .00 .00 .00 .00 .00 .00 .00 .00	00 00 00 00 00 00 00 00 00 00 00 00 00	00 00 00 00 00 00 00 00 00 00

Investment Top Up this Qrt	Balance at End of Qrt
	787 960 2 469 933
	40 811 315
	14 656 448 10 928 018
	239 785 35 432 218
	12 025 425
	1 517 120 129 202 696 3 984 465
	39 726 664
	90 502 883
45 000 000	
40 000 000	
	18 413
	291 208
10 000 000	20 772
	20 772

	00	.00
	00	00. 00.
	00 00	00. 00.
	00	.00
	00	.00
	00	.00
	00	.00
	00	.00
	00 00	00. 00.
	00	.00
	00	.00
	00	.00
	00	.00
	00 00	00. 00.
	00	.00
	00	.00
	00	.00
	00	1 018 374 096.00
	00	.00
	00 00	.00 .00
	00	.00
	00	.00
	00	.00
	00	.00
	00	.00
	00	.00
	00 00	.00 .00
	00	.00
	00	.00
	00	.00
	00	.00
	00	.00
	00 00	00. 00.
	00	.00
	00	.00
	00	.00
	00	.00
	00	.00
	00 00	00. 00.
	00	.00
	00	.00
	00	.00
	00	.00
	00	00. 00.
	00 00	00. 00.
	00	.00
	00	.00
	00	.00
	00	.00
	00	.00
	00 00	00. 00.
166 408 836.		.00 166 446 048.00
	00	107 930 138.00
	00	.00
	00	771 489.00
45 000 000. 20 000 000.		.00
20 000 000	00	.00

Gauteng: Emfuleni(GT421) - Investment Monitoring for 3rd Quarter ended 31 March 2021

	Muni			Investment								Timing of	Interest	Interest	Balance	Partial/Premature	Investment	Balance
			Planned	Term Term	Commission Commission		Capital			Investment	Type of	Interest	Rate	Accrued	at Begin	Withdrawal	Top Up	at End
		Date	End Date	Number Unit	Paid Recipient	Committed	Guarante	e Investment Type	Investment Group	Institution	Interest	Payment	per Annum	this Qrt	of Qrt	this Qrt	this Qrt	of Qrt
	140019250950																	
	1 0 03/788104428	8/14/2020	6/30/2021	11 Months	.00 None	Not Committed	Y	Deposits - Bank	Other	Investec Bank	Variable	Monthly	3.45					
	2 4#036 03/788104428	7/1/2013	8/30/2020	7 Years	.00 None	Not Committed	Y	Deposits - Bank	Banks	NEDBANK	Variable	Monthly	3.35					
	3 4#038 03/788104428	9/20/2018	6/30/2021	3 Years	.00 None	Not Committed	Y	Deposits - Bank	Banks	NEDBANK	Variable	Monthly	3.35	7 046	850 690			857 736
	4 4#039 03/788104428	8/20/2018	6/30/2021	3 Years	.00 None	Not Committed	Y	Deposits - Bank	Banks	NEDBANK	Variable	Monthly	3.35	9 986	1 206 490	-69 187		1 147 289
	5 4#040	9/10/2018	8/30/2020	2 Years	.00 None	Not Committed	Y	Deposits - Bank	Banks	NEDBANK	Variable	Monthly	3.35					
	03/788104428 6 4#042	2/22/2019	8/30/2020	2 Years	.00 None	Not Committed	Y	Deposits - Bank	Banks	NEDBANK	Variable	Monthly	3.35					
	8 028606817#70	8/2/2017	6/30/2021	4 Years	.00 None	Not Committed	Y	Deposits - Bank	Banks	Standard Bank	Variable	Monthly	1.05					
	9 028606817#77	3/31/2020	6/30/2021	1 Years	.00 None	Not Committed	Y	Deposits - Bank	Banks	Standard Bank	Variable	Monthly	3.50	196	22 659			22 855
	10 028606817#76	4/4/2019	6/30/2021	2 Years	.00 None	Not Committed	Y	Deposits - Bank	Banks	Standard Bank	Variable	Monthly	3.50					
	11 028606817#73	11/30/2016	6/30/2021	5 Years	.00 None	Not Committed	Y	Deposits - Bank	Banks	Standard Bank	Fixed	Annually	3.50					
	12 9297192701	4/4/2019	6/30/2021	2 Years	.00 None	Not Committed	Y	Deposits - Bank	Banks	ABSA	Variable	Monthly	2.30	3	654	-489		168
	14 62791255469	8/22/2017	6/30/2021	4 Years	.00 None	Not Committed	Y	Deposits - Bank	Banks	FNB	Variable	Monthly	3.35	135	18 730	-3 838		15 027
	15 9208236189 03/788104428	7/1/2013	6/30/2021	8 Years	.00 None	Not Committed	Y	Deposits - Bank	Banks	ABSA	Variable	Monthly	2.30	3 294	579 754			583 048
	16 4#043 03/788104428	2/19/2019	6/30/2021	2 Years	.00 None	Not Committed	Υ	Deposits - Bank	Banks	NEDBANK	Variable	Monthly	3.35					
	17 4#044	2/15/2019	6/30/2021	2 Years	.00 None	Not Committed	Y	Deposits - Bank	Banks	NEDBANK	Variable	Monthly	3.35					
	18 028606817#72	7/9/2018	6/30/2021	3 Years	.00 None	Not Committed	Y	Deposits - Bank	Banks	Standard Bank	Variable	Monthly	7.05	2 175	124 434			126 609
			6/30/2021	2 Years	.00 None	Not Committed		Deposits - Bank	Banks	Standard Bank	Variable	Monthly	3.20		435			435
	21 62825314181 03/788104428	9/6/2019	6/30/2021	2 Years	.00 None	Not Committed	Y	Deposits - Bank	Banks	FNB	Variable	Monthly	3.35	40	4 907			4 947
	22 4#015	8/28/2020	6/30/2021	10 Months	.00 None	Not Committed	Y	Deposits - Bank	Banks	NEDBANK	Variable	Monthly	3.35	6 242	755 688	-6 242		755 688
	23 028606817#62	3/30/2020	6/30/2021	1 Years	.00 None	Not Committed	Y	Deposits - Bank	Banks	Standard Bank	Variable	Monthly	3.50	190 734	22 037 754			22 228 488
Figures																		

Gauteng: Midvaal(GT422) - Investment Monitoring for 3rd Quarter ended 31 March 2021

Invest	Muni ment Investment No Ref No		Planned End Date	Investment Term Term Number Unit	Commission Commission Paid Recipient	Committed	Capital Guarantee Investment	ype Investment Group	Investment Institution	Type of Interest	Timing of Interest Payment	Interest Rate per Annum	Interest Accrued this Qrt	Balance at Begin of Qrt	Partial/Premature Withdrawal this Qrt	Investment Top Up this Qrt	Balance at End of Qrt
	1 7288516210	7/9/2020	6/9/2021	11 Months	.00 0	Self Imposed Committed	Y Deposits - Ba	nk Banks	NEDBANK	Variable	Monthly	3.90	870 085	50 957 717			51 827 802
	2 74867248517 628471688-	9/14/2020	5/14/2021	8 Months	00.	Self Imposed Committed	Y Deposits - Ba	nk Banks	FNB	Fixed	Monthly	3.72	464 465	50 556 979			51 021 444
	3 010 628471688-	7/14/2020	5/20/2021	10 Months	00.	Self Imposed Committed	Y Deposits - Ba	nk Banks	Standard Bank	Variable	Monthly	4.10	511 506	50 934 438			51 445 944
	4 012 628471688-	7/14/2020	5/25/2021	10 Months	00.	Self Imposed Committed	Y Deposits - Ba	nk Banks	Standard Bank	Variable	Monthly	3.90	509 402	50 980 478			51 489 880
	5 013	7/14/2020	4/25/2021	9 Months	.00 0	Self Imposed Committed	Y Deposits - Ba	nk Banks	Standard Bank	Variable	Monthly	4.10	513 493	51 009 849			51 523 342
	6 9359024251	7/17/2020	4/1/2021	8 Months	.00 0	Self Imposed Committed	Y Deposits - Ba	nk Banks	ABSA	Variable	Monthly	3.50	232 292	50 810 404	-30 000 000		21 042 696
	7 74880402140	12/19/2020	4/23/2021	4 Months	.00 0	Self Imposed Committed	Y Deposits - Ba	nk Banks	FNB	Fixed	Monthly	3.86	382 347	40 046 531			40 428 878
	8 2079300489	7/9/2020	5/17/2021	10 Months	.00 0	Self Imposed Committed	Y Deposits - Ba	nk Banks	ABSA	Fixed	Monthly	4.19	523 457	51 006 121			51 529 578
	11003114415																
	90	8/12/2020	4/1/2021	8 Months	.00 0	Self Imposed Committed	Y Deposits - Ba	nk Other	Investec	Variable	Monthly	3.90	478 459	50 813 207			51 291 666
	10 2079723203	3/29/2021	5/31/2021	2 Months	.00 0	Self Imposed Committed	Y Deposits - Ba	nk Banks	ABSA	Fixed	Monthly	4.21	10 381			30 000 000	30 010 381
Figures																	

Gauteng: Sedibeng(DC42) - Investment Monitoring for 3rd Quarter ended 31 March 2021


Muni			Investment							Timing of	Interest	Interest	Balance	Partial/Premature	Investment	Balance
Investment Investment	Start	Planned	Term Term	Commission Commission		Capital		Investment	Type of	Interest	Rate	Accrued	at Begin	Withdrawal	Top Up	at End
No Ref No	Date	End Date	Number Unit	Paid Recipient	Committed	Guarantee Investment Type	Investment Group	Institution	Interest	Payment	per Annum	this Qrt	of Qrt	this Qrt	this Qrt	of Qrt
0.0	1/1/20	021 3/31/2021	3 Months	.00 0	Self Imposed Committee	ed Y Deposits - Bank	Other	0	Variable	Monthly	.00					
Elauroo																

Gauteng: Merafong City(GT484) - Investment Monitoring for 3rd Quarter ended 31 March 2021

Muni			nvestment							Timing of	Interest	Interest	Balance	Partial/Premature	Investment	Balance
Investment Investment	Start	Planned	Term Term	Commission Commission		Capital		Investment	Type of	Interest	Rate	Accrued	at Begin	Withdrawal	Top Up	at End
No Ref No	Date	End Date	Number Unit	Paid Recipient	Committed	Guarantee Investment Type	Investment Group	Institution	Interest	Payment	per Annum	this Qrt	of Qrt	this Qrt	this Qrt	of Qrt
VBSMUTUAL	В															
1 ANK	8/22/20	15 8/22/2017	2 Years	.00 0	Not Committed	N Deposits - Bank	Banks	Other	Fixed	Annually	8.15					

Gauteng: Mogale City(GT481) - Investment Monitoring for 3rd Quarter ended 31 March 2021

Muni			Investment								Timing of	Interest	Interest	Balance	Partial/Premature	Investment
Investment Investment	Start	Planned	Term Term	Commission Commission		Capital			Investment	Type of	Interest	Rate	Accrued	at Begin	Withdrawal	Top Up
No Ref No	Date	End Date	Number Unit	Paid Recipient	Committed		Investment Type	Investment Group	Institution	Interest	Payment	per Annum	this Qrt	of Qrt	this Qrt	this Qrt
10000131507	0															
1 103	6/30/2020	6/30/2021	1 Years	.00 No	Not Committed	N	Listed Corporate Bonds	Insurance Companies and Private Pension Funds	Sanlam	Variable	Annually	.00	7 613	573 400		
2 ISTD362710	6/30/2020	6/30/2021	1 Years	.00 No	Not Committed	N	Deposits - Bank	Banks	Standard Bank	Variable	Annually	3.50	100 147	934 986	-80 000 000	80 000 000
3 CBGSAP05	6/30/2020	6/30/2021	1 Years	.00 No	Not Committed	N	Deposits - Bank	Banks	Standard Bank	Variable	Annually	3.20	6 492	820 482		
INVESTECM											-					
4 GCALL	6/30/2020	6/30/2021	1 Years	.00 No	Not Committed	N	Deposits - Bank	Other	Other	Variable	Annually	3.35		71 000		
INVESTECN																
5 PGCAL	6/30/2020	6/30/2021	1 Years	.00 No	Not Committed	N	Deposits - Bank	Other	Other	Variable	Annually	3.35		53 092 000		
STDHSDGC																
6 LL	6/30/2020	6/30/2021	1 Years	.00 No	Not Committed	N	Deposits - Bank	Banks	Standard Bank	Variable	Annually	3.50	17 703	2 045 362		
CAPITALRE																
7 ERVE	6/30/2020	6/30/2021	1 Years	.00 No	Not Committed	N	Deposits - Bank	Banks	Standard Bank	Fixed	Annually	4.45	39 527	3 589 244		
10378815406																
8 0	6/30/2020	6/30/2021	1 Years	.00 No	Not Committed	N	Deposits - Bank	Banks	NEDBANK	Variable	Annually	3.50	234			20 655 000
Figures																



Kwazulu-Natal: eThekwini(ETH) - Investment Monitoring for 3rd Quarter ended 31 March 2021

Muni			Investment							Timing of	Interest	Interest	Balance	Partial/Premature	Investment	Balance
		Planned	Term Term	Commission Commission	Capita			Investment	Type of	Interest	Rate	Accrued	at Begin	Withdrawal	Top Up	at End
No Ref No NEDBANK 64	Date	End Date	Number Unit	Paid Recipient	Committed Guara	intee Investment Type	Investment Group	Institution	Interest	Payment	per Annum	this Qrt	of Qrt	this Qrt	this Qrt	of Qrt
1 days	11/26/2020	1/29/2021	2 Months	.00 0	Not Committed Y	Deposits - Bank	Banks	NEDBANK	Fixed	Monthly	3.99	918 247	301 016 630	-301 934 877		
NEDBANK 59 2 days	11/27/2020	1/25/2021	2 Months	.00 0	Not Committed Y	Deposits - Bank	Banks	NEDBANK	Fixed	Monthly	3.98	1 046 795	401 352 110	-402 398 905		
3 ABSA 50 days	12/10/2020	1/29/2021	2 Months	.00 0	Not Committed Y	Deposits - Bank	Banks	ABSA	Fixed	Monthly	4.28	328 329	100 257 973	-100 586 302		
4 ABSA 78 days	12/10/2020	2/26/2021	3 Months	.00 0	Not Committed Y	Deposits - Bank	Banks	ABSA	Fixed	Monthly	4.35	3 336 986	501 310 959	-504 647 945		
NEDBANK 57 5 days	12/3/2020	1/29/2021	2 Months	.00 0	Not Committed Y	Deposits - Bank	Banks	NEDBANK	Fixed	Monthly	4.21	2 583 671	802 675 945	-805 259 616		
6 ABSA 83 days NEDBANK 78	12/4/2020	2/25/2021	3 Months	.00 0	Not Committed Y	Deposits - Bank	Banks	ABSA	Fixed	Monthly	4.35	1 966 438	301 001 096	-302 967 534		
7 days NEDBANK 79	12/9/2020	2/25/2021	3 Months	.00 0	Not Committed Y	Deposits - Bank	Banks	NEDBANK	Fixed	Monthly	4.29	1 940 219	300 811 364	-302 751 583		
8 days NEDBANK 85	12/9/2020	2/26/2021	3 Months	.00 0	Not Committed Y	Deposits - Bank	Banks	NEDBANK	Fixed	Monthly	4.29	4 610 564	701 893 625	-706 504 189		
9 days	12/30/2020	3/25/2021	3 Months	.00 0	Not Committed Y	Deposits - Bank	Banks	NEDBANK	Fixed	Monthly	4.45	3 037 800	300 073 200	-303 111 000		
10 ABSA 79 days	1/5/2021	3/25/2021	3 Months	.00 0	Not Committed Y	Deposits - Bank	Banks	ABSA	Fixed	Monthly	4.25	2 759 589		-302 759 589	300 000 000	
11 FNB 76 days	1/14/2021	3/31/2021	3 Months	.00 0	Not Committed Y	Deposits - Bank	Banks	FNB	Fixed	Monthly	4.19	2 614 192		-302 614 192	300 000 000	
12 FNB 64 days	1/26/2021	3/31/2021	2 Months	.00 0	Not Committed Y	Deposits - Bank	Banks	FNB	Fixed	Monthly	4.20	2 206 685		-302 206 685	300 000 000	
13 FNB 61 days	1/29/2021	3/31/2021	2 Months	.00 0	Not Committed Y	Deposits - Bank	Banks	FNB	Fixed	Monthly	4.19	2 100 740		-302 100 740	300 000 000	
NEDBANK 74 14 days	2/8/2021	4/23/2021	3 Months	.00 0	Not Committed Y	Deposits - Bank	Banks	NEDBANK	Fixed	Monthly	4.25	2 119 677		-856 023	350 000 000	351 263 654
15 ABSA 78 days	2/11/2021	4/30/2021	3 Months	.00 0	Not Committed Y	Deposits - Bank	Banks	ABSA	Fixed	Monthly	4.30	2 309 041		-848 219	400 000 000	401 460 822
16 ABSA 44 days	2/15/2021	3/31/2021	2 Months	.00 0	Not Committed Y	Deposits - Bank	Banks	ABSA	Fixed	Monthly	3.95	714 247		-150 714 247	150 000 000	
17 FNB 65 days		4/23/2021	2 Months	.00 0	Not Committed Y	Deposits - Bank	Banks	FNB	Fixed	Monthly	4.20	1 237 870		-345 452	250 000 000	250 892 418
18 ABSA 70 days	2/19/2021	4/30/2021	2 Months	.00 0	Not Committed Y	Deposits - Bank	Banks	ABSA	Fixed	Monthly	4.26	1 196 301		-291 781	250 000 000	250 904 520
19 ABSA 63 days	2/26/2021	4/30/2021	2 Months	.00 0	Not Committed Y	Deposits - Bank	Banks	ABSA	Fixed	Monthly	4.25	989 726		-87 329	250 000 000	250 902 397
20 ABSA 84 days	3/2/2021	5/25/2021	3 Months	.00 0	Not Committed Y	Deposits - Bank	Banks	ABSA	Fixed	Monthly	4.27	1 052 137			300 000 000	301 052 137
NEDBANK 81 21 days	3/5/2021	5/25/2021	3 Months	.00 0	Not Committed Y	Deposits - Bank	Banks	NEDBANK	Fixed	Monthly	4.25	942 263			300 000 000	300 942 263
NEDBANK 87 22 days	3/5/2021	5/31/2021	3 Months	.00 0	Not Committed Y	Deposits - Bank	Banks	NEDBANK	Fixed	Monthly	4.26	2 203 274			700 000 000	702 203 274
INVESTEC 84 23 days	3/8/2021	5/31/2021	3 Months	.00 0	Not Committed Y	Deposits - Bank	Banks	Other	Fixed	Monthly	4.40	867 945			300 000 000	300 867 945
INVESTEC	2/42/2024	0.05.0004	0.00-00-0		Not Committed Y	Denselte Dente	Darder	0.0	Thursd	A de ante la	4.45	704 507			300 000 000	300 731 507
24 105 days		6/25/2021	3 Months	0 00.		Deposits - Bank	Banks	Other	Fixed	Monthly	4.45	731 507				
25 FNB 100 days INVESTEC		6/25/2021	3 Months	.00 0	Not Committed Y	Deposits - Bank	Banks	FNB	Fixed	Monthly	4.32	355 151			200 000 000	200 355 151
26 105 days STANDARD		6/30/2021	3 Months	.00 0	Not Committed Y	Deposits - Bank	Banks	Other	Fixed	Monthly	4.48	1 472 877			800 000 000	801 472 877
27 BANK 93day NEDBANK 114		6/30/2021	3 Months	.00 0	Not Committed Y	Deposits - Bank	Banks	Standard Bank	Fixed	Monthly	4.34	303 485			850 000 000	850 303 485
28 days	3/31/2021	7/23/2021	4 Months	0 00.	Not Committed Y	Deposits - Bank	Banks	NEDBANK	Fixed	Monthly	4.54	62 164			500 000 000	500 062 164

Kwazulu-Natal: Umdoni(KZN212) - Investment Monitoring for 3rd Quarter ended 31 March 2021

Muni		Planned	Investment Term Term	Commission Commission		0				T	Timing of	Interest Rate	Interest Accrued	Balance	Partial/Premature Withdrawal	Investment	Balance
Investment Investment No Ref No	Start Date	End Date	Number Unit	Paid Recipient	Committed	Capital Guarantee	Investment Type	Investment Group	Investment Institution	Type of Interest	Interest Payment	per Annum	this Qrt	at Begin of Ort	this Ort	Top Up this Qrt	at End of Qrt
																this Qrt	
1 92-3600-6170	1/1/2	019 12/31/2021	3 Years	00.	Not Committed	Y	Deposits - Bank	Banks	ABSA	Fixed	Monthly	5.00	114 019	19 229 276	-144		19 343 151
2 92-0488-05952	2 1/1/20	12/31/2021	3 Years	.00 0	Not Committed	Y	Deposits - Bank	Banks	FNB	Variable	Monthly	5.00	146 133	19 295 117			19 441 250
3 71093831661	1/1/20	019 12/31/2021	3 Years	00.	Not Committed	Y	Deposits - Bank	Banks	FNB	Variable	Monthly	7.75	22 772	2 837 316			2 860 088
4 58762116-007	1/1/2	019 12/31/2021	3 Years	.00 0	Not Committed	Y	Deposits - Bank	Banks	Standard Bank	Variable	Monthly	6.50					
5 58762116-007	1/1/2	019 12/31/2021	3 Years	00.	Not Committed	Y	Deposits - Bank	Banks	Standard Bank	Variable	Monthly	5.70	18 235	11 778 187			11 796 422
6 58262116-008	1/1/2	019 12/31/2021	3 Years	.00 0	Not Committed	Y	Deposits - Bank	Banks	Standard Bank	Variable	Monthly	3.35	1 005	327 200	-1 005		327 200
7 58762116-010	1/1/2	019 12/31/2021	3 Years	00.	Not Committed	Y	Deposits - Bank	Banks	Standard Bank	Variable	Monthly	5.70	37 854	3 708 611			3 746 465
8 58762116-014	1/1/2	019 12/31/2021	3 Years	.00 0	Not Committed	Y	Deposits - Bank	Banks	Standard Bank	Variable	Monthly	6.50	5 006	1 198 103	-5 006		1 198 103
9 58762116-015	1/1/2	019 12/31/2021	3 Years	00.	Not Committed	Y	Deposits - Bank	Banks	Standard Bank	Variable	Monthly	5.70	172 858	7 360 880			7 533 738
10 58762116-021	1/1/2	019 12/31/2021	3 Years	.00 0	Not Committed	Y	Deposits - Bank	Banks	Standard Bank	Variable	Monthly	8.00		27 084 690			27 084 690
11 54417996	1/1/20	12/31/2021	3 Years	.00 0	Not Committed	Y	Deposits - Bank	Banks	Standard Bank	Variable	Monthly	5.00	35	76 585			76 620
78810577559-											-						
12 94	1/1/20	019 12/31/2021	3 Years	0 00.	Not Committed	Y	Deposits - Bank	Banks	NEDBANK	Variable	Monthly	5.75	306 639	51 018 013			51 324 652
7881017759-																	
13 129	1/1/2	019 12/31/2021	3 Years	00.	Not Committed	Y	Deposits - Bank	Banks	NEDBANK	Variable	Monthly	8.35	341 954	41 559 744			41 901 698

Kwazulu-Natal: Umzumbe(KZN213) - Investment Monitoring for 3rd Quarter ended 31 March 2021

Muni Investment Investment No Ref No		Planned	Investment Term Term Number Unit	Commission Commission Paid Recipient		Capital Guarantee Investment Type	Investment Group	Investment	Type of Interest	Timing of Interest Payment	Interest Rate per Annum	Interest Accrued this Qrt	Balance at Begin of Ort	Partial/Premature Withdrawal this Ort	Investment Top Up this Qrt
1 62089580156 2 74089581050	1/1/202	1 3/31/2021	3 Months 3 Months	.00 0 .00 0	Not Committed	Y Deposits - Bank	Banks	FNB	Variable Variable	Monthly Monthly	4.40 5.37	31 031 54 556	4 566 039 5 683 686	-54 556	



Kwazulu-Natal: uMuziwabantu(KZN214) - Investment Monitoring for 3rd Quarter ended 31 March 2021

Muni			Investment							Timing of	Interest	Interest	Balance	Partial/Premature	Investment	Balance
Investment Investment	Start	Planned	Term Term	Commission Commission		Capital		Investment	Type of	Interest	Rate	Accrued	at Begin	Withdrawal	Top Up	at End
No Ref No	Date	End Date	Number Unit	Paid Recipient	Committed	Guarantee Investme	nt Type Investment Grou	p Institution	Interest	Payment	per Annum	this Qrt	of Qrt	this Qrt	this Qrt	of Qrt
1 61240006266	5/1/2020	8/30/2020	4 Months	.00 1	Not Committed	N Deposits -	Bank Banks	FNB	Variable	Monthly	9.50	415	551 012			551 427
2 62618238655	5/1/2020	8/30/2020	4 Months	.00 0	Self Imposed Committe	ed Y Deposits -	Bank Banks	FNB	Variable	Monthly	3.60	2 0 2 4	669 922			671 946
3 62605479767	5/1/2020	8/30/2020	4 Months	.00 0	Self Imposed Committe	ed Y Deposits -	Bank Banks	FNB	Variable	Monthly	3.60	856	20 167 008			20 167 864
4 62766746542 03/716501480	4/1/2020	9/30/2020	6 Months	00.	Self Imposed Committe	ed Y Deposits -	Bank Banks	FNB	Variable	Monthly	3.60	23	7 637			7 660
5 2/000001 03/716501480	4/1/2020	8/30/2020	5 Months	.00 0	Self Imposed Committe	ed Y Deposits -	Bank Banks	NEDBANK	Variable	Monthly	5.10	59 241	9 852 285			9 911 526
6 2000016 03/716501300	3/15/2020	9/15/2020	6 Months	00.	Self Imposed Committe	ed Y Deposits -	Bank Banks	NEDBANK	Variable	Monthly	3.60	2 839	472 231			475 070
7 8/000077 03/716502616	4/1/2020	7/30/2020	4 Months	.00 0	Self Imposed Committe	ed Y Deposits -	Bank Banks	NEDBANK	Variable	Monthly	4.10	11 852	1 517			13 369
8 9/000001 03/716501300	5/1/2020	9/30/2020	5 Months	.00 0	Self Imposed Committe	ed Y Deposits -	Bank Banks	NEDBANK	Variable	Monthly	4.10	67 999	51 331 603			51 399 602
9 8/000079 258884908-	5/1/2020	8/30/2020	4 Months	.00 0	Self Imposed Committe	ed Y Deposits -	Bank Banks	NEDBANK	Fixed	Monthly	7.05		30 000 000			30 000 000
10 003 110052980350	4/3/2020	8/5/2020	4 Months	.00 0	Self Imposed Committe	ed Y Deposits -	Bank Banks	Standard Bank	Fixed	Monthly	7.20		18 468 544			18 468 544
11 0	5/1/2020	8/30/2020	4 Months	.00 I NEDBANK CALL	Self Imposed Committe	ed Y Deposits -	Bank Banks	Other	Variable	Monthly	4.10	59 726	19 765 587			19 825 313
12 037165015337 037165018956		10/30/2020	4 Months	.00 ACCOUNT	Self Imposed Committe	ed Y Deposits -	Bank Banks	NEDBANK	Variable	Monthly	6.00		55			55
13 /01 037165018956	7/1/2020	10/30/2020	4 Months	.00 NEDBANK	Self Imposed Committe	ed Y Deposits -	Bank Banks	NEDBANK	Variable	Monthly	6.00		1			1
14 /18 037165018956	7/1/2020	10/30/2020	4 Months	.00 NEDBANK	Self Imposed Committe	ed N Deposits -	Bank Banks	NEDBANK	Variable	Monthly	6.00		107			107
15 /18 037165013415		8/30/2020	5 Months	.00 0	Self Imposed Committe	ed Y Deposits -	Bank Banks	NEDBANK	Variable	Monthly	6.00					
16 /03 037165013008	4/1/2020	8/30/2020	5 Months	00.	Self Imposed Committe	ed Y Deposits -	Bank Banks	NEDBANK	Variable	Monthly	6.00		23			23
17 /80 037165013008	4/1/2020	8/30/2020	5 Months	.00 0	Self Imposed Committe	ed Y Deposits -	Bank Banks	NEDBANK	Variable	Monthly	6.00	117 205	30 000 000			30 117 205
18 /80 037165013008	4/1/2020	8/30/2020	5 Months	.00 0	Self Imposed Committe	ed Y Deposits -	Bank Banks	NEDBANK	Variable	Monthly	6.00					
19 /81 037165026169		8/30/2020	5 Months	.00 0	Self Imposed Committe	ed Y Deposits -	Bank Banks	NEDBANK	Fixed	Monthly	4.00	113 315	40 000 000			40 113 315
20 /14	4/1/2020	8/30/2020	5 Months	00.0	Self Imposed Committe	ed Y Deposits -	Bank Banks	NEDBANK	Variable	Monthly	6.00	123 745	31 000 000			31 123 745

Figures Finalised as

at 2021/05/05

Kwazulu-Natal: Impendle(KZN224) - Investment Monitoring for 3rd Quarter ended 31 March 2021

Muni			Investment							Timing of	Interest	Interest	Balance	Partial/Premature	Investment	Balance
Investment Investment	Start	Planned	Term Term	Commission Commission		Capital		Investment	Type of	Interest	Rate	Accrued	at Begin	Withdrawal	Top Up	at End
No Ref No	Date	End Date	Number Unit	Paid Recipient	Committed	Guarantee Investment Type	Investment Group	Institution	Interest	Payment	per Annum	this Qrt	of Qrt	this Qrt	this Qrt	of Qrt
1 62868167547	9/21/202	6/30/2021	10 Months	.00 [Self Imposed Committed	Y Deposits - Bank	Banks	FNB	Fixed	Monthly	3.00	3 834	643 030	-336 374		310 490
2 9359247801	8/5/202	6/30/2021	11 Months	.00 1	Self Imposed Committed	Y Deposits - Bank	Banks	ABSA	Fixed	Monthly	2.95	22 185	2 953 294	-4 045 848	2 033 906	963 537
3 62869319402	9/30/202	6/30/2021	9 Months	.00 0	Self Imposed Committed		Banks	FNB	Fixed	Monthly	3.00	7 613	1 148 494	-255 686		900 421
03/788101246										· ·						
4 3/00050	8/14/202	6/30/2021	10 Months	.00 1	Self Imposed Committed	Y Deposits - Bank	Banks	NEDBANK	Fixed	Monthly	2.75	1 902	411 569	-325 421		88 050
03/788101246																
5 3/00051	8/7/202	6/30/2021	11 Months	.00 0	Self Imposed Committed	Y Deposits - Bank	Banks	NEDBANK	Fixed	Monthly	2.75	6 843	1 009 582	-147 570		868 855
6 9360281220	9/30/202	6/30/2021	9 Months	.00 0	Self Imposed Committed	Y Deposits - Bank	Banks	ABSA	Fixed	Monthly	2.95	266	46 733	-40 793		6 206
7 9360040040	9/17/202	0 6/30/2021	10 Months	.00 0	Self Imposed Committed	Y Deposits - Bank	Banks	ABSA	Fixed	Monthly	2.95	37 325	6 106 477	-158 518		5 985 284
8 9359042263	7/17/202	0 6/30/2021	12 Months	.00 0	Self Imposed Committed	Y Deposits - Bank	Banks	ABSA	Fixed	Monthly	3.25	16 334	1 823 155	-7 128 515	5 300 000	10 974
9 62862521004	8/11/202	6/30/2021	11 Months	.00 1	Self Imposed Committed	Y Deposits - Bank	Banks	FNB	Fixed	Monthly	3.00	3 3 16	447 115			450 431
03/788101246																
10 3/00052	9/21/202	0 6/30/2021	10 Months	.00 1	Self Imposed Committed	Y Deposits - Bank	Banks	NEDBANK	Fixed	Monthly	3.00	4 106	171 614	-1 200 000	1 251 326	227 046
258541326-																
11 024	8/14/202	0 6/30/2021	11 Months	.00 0	Self Imposed Committed	Y Deposits - Bank	Banks	Standard Bank	Fixed	Monthly	3.50	1 111	128 321			129 432
258541326-																
12 025	9/29/202	6/30/2021	9 Months	.00 0	Self Imposed Committed	Y Deposits - Bank	Banks	Standard Bank	Fixed	Monthly	3.50	26 079	4 612 024	-3 245 041		1 393 062
258541326- 13 023	8/24/202	6/30/2021	10 Months	.00 0	Self Imposed Committed	Y Deposits - Bank	Banks	Standard Bank	Fixed	Monthly	4.53	21 991	5 656 500	-5 678 491		
03/788101246		0/30/2021	10 Months	.001	Sen imposed Committed	Deposits - Bank	Dalins	Stanuard Barrk	Fixed	wonuty	4.53	71,991	3 030 500	-5 6/6 491		
14 3/00053	3/23/202	6/30/2021	4 Months	.00 0	Self Imposed Committed	Y Deposits - Bank	Banks	NEDBANK	Fixed	Monthly	2.75			-1 427 412	9 427 000	7 999 588

Kwazulu-Natal: Mkhambathini(KZN226) - Investment Monitoring for 3rd Quarter ended 31 March 2021

	Start Date	Planned End Date	Investment Term Term Number Unit	Commission Commission Paid Recipient	Committed	Capital Guarantee Investment Type	Investment Group	Investment Institution	Type of Interest	Timing of Interest Payment	Interest Rate per Annum	Interest Accrued this Qrt	Balance at Begin of Qrt	Partial/Premature Withdrawal this Qrt	Investment Top Up this Qrt	Balance at End of Qrt
358478944- 1 028 2 62831920766		0 6/25/2021 0 6/25/2021	10 Months 10 Months	00. 00.	Legally Committe Legally Committe		Banks Banks	FNB FNB	Fixed Variable	Quarterly Monthly	4.28 5.75	304 269	30 000 000 45 938 526	-20 000 000		30 000 000 26 242 795

Kwazulu-Natal: Mpofana(KZN223) - Investment Monitoring for 3rd Quarter ended 31 March 2021

Mun Investment Inve No Ref	stment Start	Plan End	ined	ivestment Term Term Number Unit	Commission Commission Paid Recipient	Committed	Capital Guarantee Investment Type	Investment Group	Investment Institution	Type of Interest	Timing of Interest Payment	Interest Rate per Annum	Interest Accrued this Qrt	Balance at Begin of Qrt	Partial/Premature Withdrawal this Qrt	Investment Top Up this Qrt	Balance at End of Qrt
1 Hous	sing 7/	1/2002 6/	/30/2018	16 Years	.00 0	Legally Committed	I Y Deposits - Bank	Other	Bank	Fixed	Monthly	.00	4 785	330 262			335 047
2 MAP	7/	1/2005 6/	/30/2018	13 Years	.00 0	Legally Committed	I Y Deposits - Bank	Other	Bank	Fixed	Monthly	.00	18 124	178 578	-15 827 448	15 668 776	38 030
3 FMG	7/	1/2005 6/	/30/2018	13 Years	.00 0	Legally Committed	I Y Deposits - Bank	Other	Bank	Fixed	Monthly	.00	1 825	97 329	-8 016 847	8 000 000	82 307
4 Rese	arve 7/	1/2005 6/	/30/2018	13 Years	.00 0	Legally Committed	I Y Deposits - Bank	Other	Bank	Fixed	Monthly	.00	2 193	32 026	-300 000	595 261	329 480
5 INEP	7/*	1/2005 6/	/30/2018	13 Years	.00 0	Legally Committed	I Y Deposits - Bank	Other	Bank	Fixed	Monthly	.00	15 348	17 530	-10 992 826	10 981 000	21 052
Libra																	
6 Muse			/30/2018	12 Months	.00 0	Legally Committee	I Y Deposits - Bank	Other	Bank	Variable	Monthly	.00	1 447		-261 583	308 000	47 864
7 EPW	/P 7/*	1/2005 6/	/30/2018	13 Years	.00 0	Legally Committed	I Y Deposits - Bank	Other	Bank	Fixed	Monthly	.00	8			5 000	5 008
8 Muse	em 7/1	1/2005 6/	/30/2018	13 Years	.00 0	Legally Committed	I Y Deposits - Bank	Other	Bank	Variable	Monthly	.00	8			5 000	5 008
9 Inves	stment 7/1	1/2005 6/	/30/2018	13 Years	.00 0	Legally Committed	I Y Deposits - Bank	Other	Bank	Fixed	Monthly	.00	8			5 000	5 008
10 MIG	7/	1/2005 6/	/30/2018	13 Years	.00 0	Legally Committed	I Y Deposits - Bank	Other	Bank	Fixed	Monthly	.00	8			5 000	5 008
11 Disas	ster 7/	1/2005 6/	/30/2018	13 Years	.00 0	Legally Committed	I Y Deposits - Bank	Other	Bank	Fixed	Monthly	.00					
Figures																	

Kwazulu-Natal: Richmond(KZN227) - Investment Monitoring for 3rd Quarter ended 31 March 2021

Muni Investment Investme No Ref No	nt Start Date	Planne End Di		Term Co	ommission Commission Paid Recipient	Committed	Capital Guarantee Inve	stment Type	Investment Group	Investment Institution	Type of Interest	Timing of Interest Payment	Interest Rate per Annum	Interest Accrued this Qrt	Balance at Begin of Qrt	Partial/Premature Withdrawal this Qrt	Investment Top Up this Qrt	Balance at End of Qrt
1 61356002	695 7/1	2020 6/30	2021 12	Months	.00 0	Not Committed	N Depo	osits - Bank	Banks	FNB	Variable	Monthly	6.05	74 022	18 063 306	-16 500 000		1 637 328
2 62117170	407 7/1	2020 6/30	2021 12	Months	.00 0	Not Committed	N Depo	osits - Bank	Banks	FNB	Variable	Monthly	.00	1 052	166 220			167 272
3 62134473	280 7/1	2020 6/30	2021 12	Months	.00 0	Not Committed	N Depo	osits - Bank	Banks	FNB	Variable	Monthly	.00	4 886	698 238			703 124
4 62155682	844 7/1	2020 6/30	2021 12	Months	.00 0	Not Committed	N Depo	osits - Bank	Banks	FNB	Variable	Monthly	.00	2 643	369 559			372 202
5 62176174	383 7/1	2020 6/30	2021 12	Months	.00 0	Not Committed	N Depo	osits - Bank	Banks	FNB	Variable	Monthly	.00	2 194	313 557			315 751
6 62810019	217 7/1	/2020 6/30	2021 12	Months	.00 0	Not Committed	N Depo	osits - Bank	Banks	FNB	Variable	Monthly	.00	14 933	2 157 872			2 172 805
7 62299629	116 7/1	2020 6/30	2021 12	Months	.00 0	Not Committed	N Depo	osits - Bank	Banks	FNB	Variable	Monthly	.00	7 540	1 089 649	-1 097 189		
8 62241817	537 7/1	/2020 6/30	2021 12	Months	.00 0	Not Committed	N Depo	osits - Bank	Banks	FNB	Variable	Monthly	.00		1 535 624	-99 452		1 436 172
9 62833569	900 7/1	/2020 6/30	2021 12	Months	.00 0	Not Committed	N Depo	osits - Bank	Banks	FNB	Variable	Monthly	.00	14 137	2 292 412	-362 461		1 944 088
10 62833571	385 7/1	2020 6/30	2021 12	Months	.00 0	Not Committed	N Depo	osits - Bank	Banks	FNB	Variable	Monthly	.00	45 956	7 829 563	-2 214 556		5 660 963
Figures																		

Kwazulu-Natal: uMshwathi(KZN221) - Investment Monitoring for 3rd Quarter ended 31 March 2021

Muni Investment Investmer No Ref No	nt Start Date	l Planned End Date	Investment Term Term Number Unit	Commission Commission Paid Recipient	Committed	Capital Guarantee Investment Ty	e Investment Group	Investment Institution	Type of Interest	Timing of Interest Payment	Interest Rate per Annum	Interest Accrued this Qrt	Balance at Begin of Qrt	Partial/Premature Withdrawal this Qrt	Investment Top Up this Qrt	Balance at End of Qrt
1 BAA03001	3/1/201	4 3/31/2014	1 Months	.00 0	Not Committed	Y Deposits - Bank	Banks	Other	Variable	Monthly	5.80	339	21 324			21 663
5 BAA02001	3/1/201	4 3/31/2014	1 Months	.00 0	Not Committed	Y Deposits - Bank	Banks	FNB	Variable	Monthly	4.40	393	84 997			85 390
6 BAA02002	3/1/201	4 3/31/2014	1 Months	.00 0	Not Committed	Y Deposits - Bank	Banks	FNB	Variable	Monthly	4.79	664	139 889			140 553
7 BAA02003	3/1/201	4 3/31/2014	1 Months	.00 0	Not Committed	Y Deposits - Bank	Banks	FNB	Variable	Monthly	4.91	349 829	79 641 730	-34 035 000	32 000 000	77 956 559
8 BAA02004	3/1/201	4 3/31/2014	1 Months	.00 0	Not Committed	Y Deposits - Bank	Banks	FNB	Variable	Monthly	4.41	150 936	33 144 740		4 091 000	37 386 676
9 BAA01003	4/20/201	3 10/21/2013	6 Months	.00 0	Not Committed	Y Deposits - Bank	Banks	ABSA	Variable	Monthly	6.47	40 720	5 187 698			5 228 418

Kwazulu-Natal: uMgungundlovu(DC22) - Investment Monitoring for 3rd Quarter ended 31 March 2021

	Muni nvestment Investment	Start		Investment Term Term	Commission Commission		Capital		Investment	Type of	Timing of Interest	Interest Rate	Interest Accrued	Balance at Begin	Partial/Premature Withdrawal	Investment Top Up	Balance at End
	No Ref No	Date	End Date	Number Unit	Paid Recipient	Committed	Guarantee Investment Type	Investment Group		Interest	Payment	per Annum	this Qrt	of Qrt	this Qrt	this Qrt	of Qrt
	1 71101199555	9/1/20	20 8/31/2021	1 Years	.00 0	Legally Committed	I Y Deposits - Bank	Banks	FNB	Fixed	Annually	8.00	38 188	3 760 184			3 798 372
F	TURES																

Kwazulu-Natal: Alfred Duma(KZN238) - Investment Monitoring for 3rd Quarter ended 31 March 2021

Muni Investment Investmen No Ref No	Date	Planned End Date	Investment Term Term Number Unit	Commission Commission Paid Recipient	Committed	Capital Guarantee	Investment Type	Investment Group	Investment Institution	Type of Interest	Timing of Interest Payment	Interest Rate per Annum	Interest Accrued this Qrt	Balance at Begin of Qrt	Partial/Premature Withdrawal this Qrt	Investment Top Up this Qrt	Balance at End of Qrt
1 060199970	6/17/202		4 Months	.00 0	Not Committed	Y	Deposits - Bank	Banks	Standard Bank	Fixed	Monthly	4.72	72 494	72 494	-72 494		72 494
2 176600002	1/23/202		6 Months	.00 0	Not Committed	Y	Deposits - Bank	Banks	NEDBANK	Fixed	Monthly	7.60					
3 620858242			2 Months	.00 0	Not Committed	Y	Deposits - Bank	Banks	FNB	Fixed	Monthly	4.46					
4 176600002			3 Months	.00 0	Not Committed	Y	Deposits - Bank	Banks	NEDBANK	Fixed	Monthly	4.60					
5 060199970	6/17/202	0 11/16/2020	5 Months	.00 0	Not Committed	Y	Deposits - Bank	Banks	Standard Bank	Fixed	Monthly	4.83	401 863	401 863	-401 863		401 863
6 405330275		0 12/17/2020	6 Months	.00 0	Not Committed	Y	Deposits - Bank	Banks	ABSA	Fixed	Monthly	5.30	531 452	531 452	-531 452		531 452
7 060199970	8/13/202	0 10/12/2020	2 Months	.00 0	Not Committed	Y	Deposits - Bank	Banks	Standard Bank	Fixed	Monthly	3.98	130 685	130 685	-130 685		130 685
8 620858242	8/13/202	0 11/11/2020	3 Months	.00 0	Not Committed	Y	Deposits - Bank	Banks	FNB	Fixed	Monthly	3.96	195 288	195 288	-195 288		195 288
9 060199970	8/13/202	0 12/11/2020	4 Months	.00 0	Not Committed	Y	Deposits - Bank	Banks	Standard Bank	Fixed	Monthly	4.03	262 452	262 452	-262 452		262 452
10 176600002	8/13/202	0 1/11/2021	5 Months	.00 0	Not Committed	Y	Deposits - Bank	Banks	NEDBANK	Fixed	Monthly	4.05	22 192	20 312 904	-20 335 096		
11 405330275	8/13/202	0 2/9/2021	6 Months	.00 0	Not Committed	Y	Deposits - Bank	Banks	ABSA	Fixed	Monthly	4.08	89 425	20 312 986	-20 402 411		
12 060199970	6/17/202	0 10/15/2020	4 Months	.00 0	Not Committed	Y	Deposits - Bank	Banks	Standard Bank	Fixed	Monthly	4.72	238 191	238 191	-238 191		238 191
13 176600002	11/19/202		7 Months	.00 0	Not Committed	Y	Deposits - Bank	Banks	NEDBANK	Fixed	Monthly	4.05	204 599	20 583 480			20 788 079
14 405330275	2/11/202	1 4/12/2021	2 Months	.00 0	Not Committed	Y	Deposits - Bank	Banks	ABSA	Fixed	Monthly	4.04	108 472			20 000 000	20 108 472
15 620858242	9 2/11/202	1 4/12/2021	2 Months	.00 0	Not Committed	Y	Deposits - Bank	Banks	FNB	Fixed	Monthly	3.93	105 786			20 000 000	20 105 786
16 176600002	2/11/202	1 5/12/2021	3 Months	.00 0	Not Committed	Y	Deposits - Bank	Banks	NEDBANK	Fixed	Monthly	4.29	115 183			20 000 000	20 115 183
17 176600002	2/11/202	1 6/11/2021	4 Months	.00 0	Not Committed	Y	Deposits - Bank	Banks	NEDBANK	Fixed	Monthly	4.42	118 674			20 000 000	20 118 674
18 405330275	2/11/202	1 7/11/2021	5 Months	.00 0	Not Committed	Y	Deposits - Bank	Banks	ABSA	Fixed	Monthly	4.34	116 526			20 000 000	20 116 526
19 620858242	9 2/11/202	1 7/11/2021	5 Months	.00 0	Not Committed	Y	Deposits - Bank	Banks	FNB	Fixed	Monthly	4.33	116 258			20 000 000	20 116 258
20 176600002	2/11/202	1 8/10/2021	6 Months	.00 0	Not Committed	Y	Deposits - Bank	Banks	NEDBANK	Fixed	Monthly	4.62	124 044			20 000 000	20 124 044
21 060199970	3/25/202	1 6/23/2021	3 Months	.00 0	Not Committed	Y	Deposits - Bank	Banks	Standard Bank	Fixed	Monthly	4.30					
22 405330275	3/25/202	1 7/23/2021	4 Months	.00 0	Not Committed	Y	Deposits - Bank	Banks	ABSA	Fixed	Monthly	4.47	42 863			50 000 000	50 042 863
23 060199970	3/25/202	1 8/23/2021	5 Months	.00 0	Not Committed	Y	Deposits - Bank	Banks	Standard Bank	Fixed	Monthly	4.63	44 349			50 000 000	50 044 349
24 176600002	3/25/202	1 9/21/2021	6 Months	.00 0	Not Committed	Y	Deposits - Bank	Banks	NEDBANK	Variable	Monthly	4.80	46 027			50 000 000	50 046 027

Kwazulu-Natal: Inkosi Langalibalele(KZN237) - Investment Monitoring for 3rd Quarter ended 31 March 2021

Investment	Muni Investment Ref No		Planned End Date	Investment Term Term Number Unit	Commission Commission Paid Recipient	Committed	Capital Guarantee Investment Type	Investment Group	Investment	Type of Interest	Timing of Interest Payment	Interest Rate per Annum	Interest Accrued this Ort	Balance at Begin of Qrt	Partial/Premature Withdrawal this Qrt	Investment Top Up this Ort	Balance at End of Qrt
	19542952	7/1/2020	6/30/2021	1 Years	.00 0	Legally Committed		Banks	NEDBANK	Fixed	Annually	7.68	uno der	32 234	dillo dire	uno que	32 234
	71048724530	7/1/2020		1 Years	.00 0	Legally Committed		Banks	FNB	Fixed	Annually	.00		11 000			11 000
	62299691686	7/1/2020	6/30/2021	1 Years	.00 0	Legally Committed		Banks	FNB	Fixed	Annually	8.09	12 958	2 761 593			2 774 551
	62033811995	7/1/2020	6/30/2021	1 Years	.00 0	Legally Committed		Banks	FNB	Fixed	Annually	4.40		4 546	-1 496	486	3 536
	62347582050	7/1/2020	6/30/2021	1 Years	.00 0	Legally Committed		Banks	FNB	Fixed	Annually	8.09	2 226	479 632	-1455	400	481 858
	62232266991	7/1/2020	6/30/2021	1 Years	.00 0	Legally Committed		Banks	FNB	Fixed	Annually	8.12	815	173 764			174 579
	62216024737	7/1/2020	6/30/2021	1 Years	.00 0	Legally Committed		Banks	FNB	Fixed	Annually	.00		-402	-285	600	-87
	62216019019	7/1/2020	6/30/2021	1 Years	.00 0	Legally Committed		Banks	FNB	Fixed	Annually	7.60	281	90 929	-919	1 000	91 291
	71021254116	7/1/2020	6/30/2021	1 Years	.00 0	Legally Committed		Banks	FNB	Fixed	Annually	5.50		51 537			51 537
	71066697123	7/1/2020	6/30/2021	1 Years	.00 0	Legally Committed		Banks	FNB	Fixed	Annually	.00		14 000			14 000
	62281385130	7/1/2020	6/30/2021	1 Years	.00 0	Legally Committed		Banks	FNB	Fixed	Annually	.00	102	32 817	-285	1 000	33 634
	62347581060	7/1/2020	6/30/2021	1 Years	.00 0	Legally Committed		Banks	FNB	Fixed	Annually	8.09	1 065	229 420			230 485
	62778010969	7/1/2020	6/30/2021	1 Years	.00 0	Legally Committed		Banks	FNB	Fixed	Annually	.87	25	4 377	-2 000		2 402
	62778019200	7/1/2020	6/30/2021	1 Years	.00 0	Legally Committed		Banks	FNB	Fixed	Annually	8.07	411 008	85 018 063	-40 000 000	35 000 000	80 429 071
	62778013369	7/1/2020	6/30/2021	1 Years	.00 0	Legally Committed		Banks	FNB	Fixed	Annually	8.07	10 241	2 217 057	-1 200 000		1 027 298
	62778018517	7/1/2020	6/30/2021	1 Years	.00 0	Legally Committed		Banks	FNB	Fixed	Annually	8.07	87	14 242	-600		13 729
18	62778011529	7/1/2020	6/30/2021	1 Years	.00 0	Legally Committed		Banks	FNB	Fixed	Annually	8.07	120	19 092			19 212
	62778015589	7/1/2020	6/30/2021	1 Years	.00 0	Legally Committed		Banks	FNB	Fixed	Annually	8.07	791	128 144			128 935
	62778017650	7/1/2020	6/30/2021	1 Years	.00 0	Legally Committed		Banks	FNB	Fixed	Annually	8.09	392	63 502			63 894
	62778014648	7/1/2020	6/30/2021	1 Years	.00 0	Legally Committed		Banks	FNB	Fixed	Annually	8.09	315	50 957			51 272
	62778016743	7/1/2020	6/30/2021	1 Years	.00 0	Legally Committed		Banks	FNB	Fixed	Annually	8.09	10 211	1 653 024			1 663 235
	62778016115	7/1/2020	6/30/2021	Years	.00 0	Legally Committed		Banks	FNB	Fixed	Annually	8.07	90	14 553			14 643
	75075646	7/1/2020	6/30/2021	Years	.00 0	Legally Committed		Banks	Standard Bank	Fixed	Annually	8.07		15 321			15 321
Figures						5,000											

Kwazulu-Natal: Okhahlamba(KZN235) - Investment Monitoring for 3rd Quarter ended 31 March 2021

Muni Investment Investment No Ref No	Start Date	Planned End Date	Investment Term Term Number Unit	Commission Commission Paid Recipient	Committed	Capital Guarantee Investment Type	Investment Group	Investment Institution	Type of Interest	Timing of Interest Payment	Interest Rate per Annum	Interest Accrued this Qrt	Balance at Begin of Qrt	Partial/Premature Withdrawal this Qrt	Investment Top Up this Qrt	Balance at End of Qrt
1 2014514859	9/1/20	17 10/14/2019	2 Years	.00 0	Self Imposed Committed	Y Deposits - Bank	Banks	ABSA	Fixed	Quarterly	.05	138 189	15 531 194			15 669 383
2 7448448527	9/1/20	17 10/23/2019	2 Years	0 00.	Self Imposed Committed	Y Deposits - Bank	Banks	FNB	Fixed	Monthly	.07	44 924	4 624 406			4 669 330
3 110463208500	9/1/20	17 10/31/2019	2 Years	.00 0	Self Imposed Committed	Y Deposits - Bank	Banks	Other	Fixed	Monthly	.04	37 230	4 494 705			4 531 935
4 62752942063	6/1/20	18 9/30/2019	1 Years	.00 0	Self Imposed Committed	Y Deposits - Bank	Banks	FNB	Fixed	Semi-annually	.00	1 952	625 827	-285	100 000	727 494
03/788115496																
5 9/000001	9/1/20	19 2/28/2020	6 Months	.00 0	Self Imposed Committed	Y Deposits - Bank	Banks	NEDBANK	Fixed	Semi-annually	.06	104 305	5 393 300			5 497 605

Kwazulu-Natal: Uthukela(DC23) - Investment Monitoring for 3rd Quarter ended 31 March 2021

	Muni			Investment								Timing of	Interest	Interest	Balance	Partial/Premature	Investment	Balance
	Investment Investment	Start	Planned	Term Term	Commission Commission		Capital			Investment	Type of	Interest	Rate	Accrued	at Begin	Withdrawal	Top Up	at End
	No Ref No	Date	End Date	Number Unit	Paid Recipient	Committed	Guarante	e Investment Type	Investment Group	Institution	Interest	Payment	per Annum	this Qrt	of Qrt	this Qrt	this Qrt	of Qrt
	1 62283176644	7/1/2020	6/30/2021	12 Months	.00 0	Not Committed	N	Deposits - Bank	Banks	FNB	Variable	Monthly	1.90	34 522	365 984	-30 000 000	30 000 000	400 506
	2 62600579679	7/1/2020	6/30/2021	12 Months	.00 0	Not Committed	N	Deposits - Bank	Banks	FNB	Variable	Monthly	3.35	576 014	2 545 799	-125 000 000	130 000 000	8 121 813
	3 62600812102	7/1/2020	6/30/2021	12 Months	.00 0	Not Committed	N	Deposits - Bank	Banks	FNB	Variable	Monthly	3.35	523 312	9 162 966	-169 000 000	165 000 000	5 686 278
	4 7881006110	7/1/2020	6/30/2021	12 Months	.00 0	Not Committed	N	Deposits - Bank	Banks	NEDBANK	Variable	Monthly	3.60	646 165	20 511 542	-66 146 545	60 000 000	15 011 162
	11004337665)																
	5 1	7/1/2020	6/30/2021	12 Months	.00 0	Not Committed	N	Deposits - Bank	Banks	Other	Variable	Monthly	3.60	218 072	21 147 448	-36 153 932	30 311 949	15 523 537
	11004337664																	
	6 0	7/1/2020	6/30/2021	12 Months	.00 1	Not Committed	N	Deposits - Bank	Banks	Other	Variable	Monthly	4.11	545 311		-30 311 949	60 000 000	30 233 362
	7 9358978118	7/1/2020	6/30/2021	12 Months	.00 0	Not Committed	N	Deposits - Bank	Banks	ABSA	Variable	Monthly	6.17	514 195		-30 514 098	30 000 000	97
	8 9349109796	7/1/2020	6/30/2021	12 Months	.00 0	Not Committed	N	Deposits - Bank	Banks	ABSA	Variable	Monthly	3.60	2 639	132 256			134 895
	9 06845536400	7/1/2020	6/30/2021	12 Months	.00 0	Not Committed	N	Deposits - Bank	Banks	Standard Bank	Variable	Monthly	6.40	458 759		-30 309 021	60 000 000	30 149 738
	10 936819521	12/15/2020	6/30/2021	7 Months	.00 0	Not Committed	Y	Deposits - Bank	Banks	ABSA	Variable	Monthly	6.17	215 789		-20 000 000	30 000 000	10 215 789
F	in me																	

Kwazulu-Natal: Msinga(KZN244) - Investment Monitoring for 3rd Quarter ended 31 March 2021

Muni Investment Investment No Ref No		Planned End Date	Investment Term Term Number Unit	Commission Commission Paid Recipient	Committed	Capital Guarantee Investment Type	Investment Group	Investment Institution	Type of Interest	Timing of Interest Payment	Interest Rate per Annum	Interest Accrued this Qrt	Balance at Begin of Qrt	Partial/Premature Withdrawal this Qrt	Investment Top Up this Qrt	Balance at End of Qrt
348466013- 1 030 348466013-	7/1/2020	9/14/2020	3 Months	.00 0	Not Committed	Y Deposits - Bank	Banks	Standard Bank	Fixed	Monthly	7.50					
2 031	7/1/2020	9/17/2020	3 Months	.00 0	Not Committed	Y Deposits - Bank	Banks	Standard Bank	Fixed	Monthly	7.40					
3 6249959177	7 7/1/2020	10/31/2020	4 Months	.00 0	Not Committed	Y Deposits - Bank	Banks	FNB	Fixed	Monthly	4.90		1 348 463			1 348 463
4 6277881930	3 6/30/2020	10/31/2020	4 Months	.00 0	Not Committed	N Deposits - Bank	Banks	FNB	Fixed	Monthly	5.75		6 288 031			6 288 031
5 7483619842	0 6/30/2020	10/10/2020	3 Months	.00 0	Not Committed	N Deposits - Bank	Banks	FNB	Fixed	Monthly	6.84		5 204 138			5 204 138
6 7482003665	2 7/1/2020	10/31/2020	4 Months	.00 0	Not Committed	N Deposits - Bank	Banks	FNB	Fixed	Monthly	7.00		16 020 254			16 020 254
7 7486088446	7 7/1/2020	10/31/2020	4 Months	.00 1	Not Committed	N Deposits - Bank	Banks	FNB	Fixed	Monthly	4.28		15 161 818			15 161 818
348466013-																
8 029	7/1/2020	8/31/2020	2 Months	.00 0	Not Committed	Y Deposits - Bank	Banks	Standard Bank	Fixed	Monthly	3.87					
Figures																

Kwazulu-Natal: Nquthu(KZN242) - Investment Monitoring for 3rd Quarter ended 31 March 2021

Inve	Muni stment Investment		Planned	Investment Term Term	Commission Commission		Capital			Investment	Type of	Timing of Interest	Interest Rate	Interest Accrued	Balance at Begin	Partial/Premature Withdrawal	Investment Top Up	Balance at End
	No Ref No		End Date	Number Unit	Paid Recipient	Committed	Guarante	e Investment Type	Investment Group	Institution	Interest	Payment	per Annum	this Qrt	of Qrt	this Qrt	this Qrt	of Qrt
	1 21	12/13/2018	6/30/2021	2 Years	.00 0	Not Committed	N	Deposits - Bank	Banks	ABSA	Fixed	Monthly	7.30					
	2 22	1/31/2019		2 Years	.00 0	Not Committed	N	Deposits - Bank	Banks	ABSA	Fixed	Monthly	6.57	4 898	862 034			866 932
	3 23	1/31/2019		2 Years	.00 0	Not Committed	N	Deposits - Bank	Banks	ABSA	Fixed	Monthly	6.20	293	53 907			54 200
	4 24	1/31/2019		2 Years	.00 0	Not Committed	N	Deposits - Bank	Banks	NEDBANK	Fixed	Monthly	6.55	381 101	24 812 991			25 194 092
	5 25	7/1/2018		3 Years	.00 0	Not Committed	N	Deposits - Bank	Banks	NEDBANK	Fixed	Monthly	8.00					
	6 26	7/1/2018	6/30/2021	3 Years	.00 0	Not Committed	N	Deposits - Bank	Banks	NEDBANK	Fixed	Monthly	8.00					
	7 27	11/29/2018		2 Years	.00 0	Not Committed	N	Deposits - Bank	Banks	FNB	Fixed	Monthly	7.27	76 978	8 184 459			8 261 437
	8 28	1/31/2019		2 Years	.00 0	Not Committed	N	Deposits - Bank	Banks	FNB	Fixed	Monthly	6.47	60 884	8 354 038			8 414 922
	9 29	12/28/2018		2 Years	.00 0	Not Committed	N	Deposits - Bank	Banks	FNB	Fixed	Monthly	7.32	65 094	6 920 933			6 986 027
	10 30	7/1/2018		3 Years	.00 0	Not Committed	N	Deposits - Bank	Banks	FNB	Fixed	Monthly	7.20	128 081	13 292 356			13 420 437
	11 31	7/1/2018		3 Years	.00 0	Not Committed	N	Deposits - Bank	Banks	Other	Fixed	Monthly	7.86		1 325 538			1 325 538
	12 32	7/1/2018	6/30/2021	3 Years	.00 0	Not Committed	N	Deposits - Bank	Banks	Other	Fixed	Monthly	7.86		14 009 085			14 009 085
	13 33	11/20/2018	6/30/2021	2 Years	.00 0	Not Committed	N	Deposits - Bank	Banks	Other	Fixed	Monthly	7.56		12 660 281			12 660 281
	14 34	1/31/2019	6/30/2021	2 Years	.00 0	Not Committed	N	Deposits - Bank	Banks	Other	Fixed	Monthly	6.60		13 231 957			13 231 957
	15 35	7/1/2018	6/30/2021	3 Years	.00 0	Not Committed	N	Deposits - Bank	Banks	Other	Fixed	Monthly	7.86	462 062	14 557 487			15 019 549
	16 36	1/28/2019	6/30/2021	2 Years	.00 0	Not Committed	N	Deposits - Bank	Banks	Standard Bank	Fixed	Monthly	7.33	129 685	14 054 599			14 184 284
	17 37	1/9/2019	6/30/2021	2 Years	.00 0	Not Committed	N	Deposits - Bank	Banks	Standard Bank	Fixed	Monthly	7.38					
	18 38	1/31/2019	6/30/2021	2 Years	.00 0	Not Committed	N	Deposits - Bank	Banks	Standard Bank	Fixed	Monthly	4.05	30	6 298			6 328
	19 39	7/1/2018	6/30/2021	3 Years	.00 0	Not Committed	N	Deposits - Bank	Banks	ABSA	Fixed	Monthly	6.70	502 880	58 947 534			59 450 414
	20 40	7/16/2019	6/30/2021	2 Years	.00 0	Legally Committe	dΥ	Deposits - Bank	Banks	Standard Bank	Fixed	Monthly	7.80	156 018	20 649 219			20 805 237
	21 41	7/16/2019	6/30/2021	2 Years	.00 0	Legally Committe	dY	Deposits - Bank	Banks	ABSA	Fixed	Monthly	7.57	570 216	68 000 000	-45 000 000		23 570 216
	22 42	7/16/2019	6/30/2021	2 Years	.00 0	Legally Committe	dΥ	Deposits - Bank	Banks	NEDBANK	Fixed	Monthly	7.80		21 895 980			21 895 980
Figure	8																	

Kwazulu-Natal: Umvoti(KZN245) - Investment Monitoring for 3rd Quarter ended 31 March 2021

In	Muni estment Investment	Start	Planned	Investment Term Term	Commission Commission		Capital		Investment	Type of	Timing of Interest	Interest Rate	Interest Accrued	Balance at Begin	Partial/Premature Withdrawal	Investment Top Up	Balance at End
	No Ref No	Date	End Date	Number Unit	Paid Recipient	Committed	Guarantee Investment Type	Investment Group	Institution	Interest	Payment	per Annum	this Qrt	of Qrt	this Qrt	this Qrt	of Qrt
	268530947-										,						
	1 046	3/1/202	3/31/2021	1 Months	.00 0	Legally Committee	I Y Deposits - Bank	Banks	Standard Bank	Fixed	Monthly	3.30	49 193	6 029 283			6 078 476
	268530947-																
	2 042	3/1/202	3/25/2021	1 Months	00.	Legally Committee	I Y Deposits - Bank	Banks	Standard Bank	Fixed	Monthly	3.78	141 288	10 841 264	-2 176 722		8 805 830
	268530947- 3 047	3/1/202	3/25/2021	1 Months	.00 0	Legally Committee	Y Deposits - Bank	Banks	Standard Bank	Fixed	Monthly	3.78	77 672	10 038 470			10 116 142
	03716501556		3/23/2021	1 MOTUS	.00 8	Legally Commuted	Deposits - Dalik	Daliks	Stanuaru barik	Fixed	Monuny	3.76	11 012	10 030 470			10 110 142
	4 144	3/1/202	3/31/2021	1 Months	.00 1	Legally Committee	Y Deposits - Bank	Banks	NEDBANK	Fixed	Monthly	3.60	838	94 113			94 951
	03716501556					5,1					,						
	5 161	2/3/202	3/5/2021	1 Months	.00 0	Legally Committee	I Y Deposits - Bank	Banks	NEDBANK	Fixed	Monthly	3.70	11 994	1 182 089	-4 793		1 189 290
	03716501556																
	6 162 03716501556	2/3/202	3/5/2021	1 Months	00.	Legally Committee	I Y Deposits - Bank	Banks	NEDBANK	Fixed	Monthly	3.70	23 112	2 272 361	-973 352		1 322 121
	7 163	2/3/202	3/5/2021	1 Months	.00 0	Legally Committee	Y Deposits - Bank	Banks	NEDBANK	Fixed	Monthly	3.70	27 253	2 754 121	-169 273		2 612 101
	03716501556		0.0/2021	1 Months	.00 1	Logany commute	beposis-bank	Danks	THE DEFUTIT	1 1000	monuny	0.70	21 200	2104121	-105 275		2 012 101
	8 164	2/3/202	3/5/2021	1 Months	.00 1	Legally Committee	I Y Deposits - Bank	Banks	NEDBANK	Fixed	Monthly	3.70	7 825	810 710	-69 000		749 535
	03716501556																
	9 165	2/3/202	3/5/2021	1 Months	00.	Legally Committee	I Y Deposits - Bank	Banks	NEDBANK	Fixed	Monthly	3.70	15 429	1 756 694	-621 960		1 150 163
	03716501556 10 202	3- 2/11/202 ⁻	3/16/2021	1 Months	.00 0	Legally Committee	N Describe Deals	Banks	NEDBANK	Fixed	Monthly	4.05	73 354	20 144 384			20 217 738
		2/11/202	3/10/2021	1 Months	.001	Legally Committee	I Y Deposits - Bank	banks	NEDBANK	Fixed	Monthly	4.05	/3 354	20 144 304			20 217 736
Figu	res																

Finalised as

at 2021/05/05

Kwazulu-Natal: Umzinyathi(DC24) - Investment Monitoring for 3rd Quarter ended 31 March 2021

		Planned	Term Term							Timing of						
1 9330621802	Date			Commission Commission	Capit			Investment	Type of	Interest	Rate	Accrued	at Begin	Withdrawal	Top Up	at End
		End Date	Number Unit	Paid Recipient	Committed Guara	antee Investment Type	Investment Group	Institution	Interest	Payment	per Annum	this Qrt	of Qrt	this Qrt	this Qrt	of Qrt
	7/1/2020		12 Months	.00 00.	Self Imposed Committed Y	Deposits - Bank	Banks	ABSA	Variable	Monthly	6.83	305 295	210	-68 596 477	73 762 076	5 471 104
	7/1/2020		12 Months	.00 0	Self Imposed Committed Y	Deposits - Bank	Banks	ABSA	Variable	Monthly	6.83	22 675			18 000 000	18 022 675
3 74321014438		6/30/2021	12 Months	.00 00.	Self Imposed Committed Y	Deposits - Bank	Banks	FNB	Variable	Monthly	3.50	27 200	631	-3 202 436	3 178 823	4 218
4 62353578564		6/30/2021	12 Months	.00 0	Self Imposed Committed Y	Deposits - Bank	Banks	FNB	Variable	Monthly	3.50	14 785	474	-3 672 278	3 804 292	147 273
5 62821498476	7/1/2020	6/30/2021	12 Months	.00 0	Self Imposed Committed Y	Deposits - Bank	Banks	FNB	Variable	Monthly	3.70	85	13 425	-13 575	65	
6 62861386194 1100-461826-	7/1/2020	6/30/2021	12 Months	0 00.	Self Imposed Committee Y	Deposits - Bank	Banks	FNB	Variable	Monthly	3.70	61 796		-30 061 870	30 000 000	-74
7 502	7/1/2020	6/30/2021	12 Months	.00 0	Self Imposed Committed Y	Deposits - Bank	Banks	Other	Variable	Monthly	3.60		9 760	-9 760		
1100-461826-																
8 503 1100-461-826-	7/1/2020	6/30/2021	12 Months	0 00.	Self Imposed Committed Y	Deposits - Bank	Banks	Other	Variable	Monthly	3.60	37 658	120	-350 000	4 994 067	4 681 845
9 500 1100-461-826-	7/1/2020	6/30/2021	12 Months	0 00.	Self Imposed Committee Y	Deposits - Bank	Banks	Other	Variable	Monthly	3.75		34			34
10 450 1100-461-826-	7/1/2020	6/30/2021	12 Months	.00 0	Self Imposed Committee Y	Deposits - Bank	Banks	Other	Variable	Monthly	3.90	101 185		-15 101 185	15 000 000	
11 451	7/1/2020	6/30/2021	12 Months	.00 0	Self Imposed Committee Y	Deposits - Bank	Banks	Other	Variable	Monthly	3.85	156 905		-15 156 905	15 000 000	
7337000049- 12 0001	7/1/2020	6/30/2021	12 Months	.00 0	Self Imposed Committed Y	Deposits - Bank	Banks	NEDBANK	Variable	Monthly	3.25	1 408	10 879	-10 936	2 326 000	2 327 351
7337000049-																
13 0015 7337000049-	7/1/2020	6/30/2021	12 Months	0 00.	Self Imposed Committed Y	Deposits - Bank	Banks	NEDBANK	Variable	Monthly	3.60	58 521		-15 058 521	15 000 000	
14 0016	7/1/2020	6/30/2021	12 Months	.00 0	Self Imposed Committed Y	Deposits - Bank	Banks	NEDBANK	Variable	Monthly	3.65	23 534		-3 000 000	3 110 000	133 534
7337000049- 15 0018	7/1/2020	6/30/2021	12 Months	.00 0	Self Imposed Committed Y	Deposits - Bank	Banks	NEDBANK	Variable	Monthly	3.65	12 773			18 000 000	18 012 773
308632095-	11112020	0/00/2021	12 montais		Con imposed committee	Deposito - Dank	Danks	HEDDRIN .	Valiable	manary	0.00	12110			10 000 000	10 012 110
16 006	7/1/2020	6/30/2021	12 Months	.00 0	Self Imposed Committed Y	Deposits - Bank	Banks	Standard Bank	Variable	Monthly	3.40		173			173
308632095- 17 009	7/4/0000	6/30/2021	12 Months	.00 0	Self Imposed Committed Y	Deposits - Bank	Banks	Standard Bank	Variable	Monthly	3.50	317 589		-20 317 589	20 000 000	
308632095-	//1/2020	6/30/2021	12 Months	.00 0	Sell Imposed Committee 1	Deposits - barik	banks	Standard bank	vanable	wonuniy	3.50	31/ 209		-20 3 17 389	20 000 000	
18 010	7/1/2020	6/30/2021	12 Months	.00 0	Self Imposed Committed Y	Deposits - Bank	Banks	Standard Bank	Variable	Monthly	3.60	284 643		-50 059 690	80 743 751	30 968 704
308632095-																
19 011 308632095-	7/1/2020	6/30/2021	12 Months	.00 0	Self Imposed Committed Y	Deposits - Bank	Banks	Standard Bank	Variable	Monthly	3.60	36 515		-4 768 186	4 738 000	6 329
20 012 308632095-	7/1/2020	6/30/2021	12 Months	.00 0	Self Imposed Committee Y	Deposits - Bank	Banks	Standard Bank	Variable	Monthly	4.30	58 079		-17 058 079	17 000 000	
21 013	7/1/2020	6/30/2021	12 Months	.00 0	Self Imposed Committed Y	Deposits - Bank	Banks	Standard Bank	Variable	Monthly	4.33	124 892		-17 124 892	17 000 000	
308632095-																
22 014 308632095-	7/1/2020	6/30/2021	12 Months	.00 0	Self Imposed Committed Y	Deposits - Bank	Banks	Standard Bank	Variable	Monthly	4.43	185 486		-17 185 486	17 000 000	
23 015	7/1/2020	6/30/2021	12 Months	.00 0	Self Imposed Committed Y	Deposits - Bank	Banks	Standard Bank	Variable	Monthly	4.43				18 000 000	18 000 000

Kwazulu-Natal: Dannhauser(KZN254) - Investment Monitoring for 3rd Quarter ended 31 March 2021

Muni Investment Investment No Ref No	Start Date	Planned End Date	Investment Term Term Number Unit	Commission Commission Paid Recipient		apital iuarantee Investment Type	Investment Group	Investment	Type of Interest	Timing of Interest Payment	Interest Rate per Annum	Interest Accrued this Qrt	Balance at Begin of Qrt	Partial/Premature Withdrawal this Qrt	Investment Top Up this Qrt	Balance at End of Qrt
068480520-										,						
1 003 068480520-	7/1/2	019 6/30/2020	1 Years	00.0	Self Imposed Committed Y	Deposits - Bank	Banks	Standard Bank	Variable	Monthly	4.50	16 792	3 593	-10 000 000	10 000 000	20 385
2 001	7/1/2	019 6/30/2020	1 Years	.00 JOE	Self Imposed Committed Y	Deposits - Bank	Banks	Standard Bank	Variable	Monthly	6.25	60 585	5 423	-19 000 000	20 000 000	1 066 008
268436894-										,						
3 001	7/1/2	019 6/30/2020	1 Years	.00 JOE	Legally Committed Y	Deposits - Bank	Banks	Standard Bank	Variable	Monthly	6.25	12 487	1 530 560			1 543 047
068480520-																
4 002	7/1/2	019 6/30/2020	1 Years	.00 JOE	Self Imposed Committed Y	Deposits - Bank	Banks	Standard Bank	Variable	Monthly	5.75	412	59 636			60 048
068480520-																
5 004	7/1/2		1 Years	.00 JOE	Legally Committed Y	Deposits - Bank	Banks	Standard Bank	Variable	Monthly	5.75	20 032	1 212 617		2 000 000	3 232 649
6 7165020829		019 6/30/2020	1 Years	.00 JOE	Legally Committed Y	Deposits - Bank	Banks	NEDBANK	Variable	Monthly	6.55	32 001	266 817	-1 500 000	5 000 000	3 798 818
7 7165022015		019 6/30/2020	1 Years	.00 JOE	Legally Committed Y	Deposits - Bank	Banks	NEDBANK	Variable	Monthly	6.55	341	41 918			42 259
7881147458 8 01 7881147458	7/1/2	019 6/30/2020	1 Years	.00 JOE	Legally Committed Y	Deposits - Bank	Banks	NEDBANK	Variable	Monthly	6.55	926	113 617			114 543
9 02 1100-532894	7/1/2	019 6/30/2020	1 Years	.00 JOE	Self Imposed Committed Y	Deposits - Bank	Banks	NEDBANK	Variable	Monthly	6.55					
10 450 1100-832894		019 6/30/2020	1 Years	.00 JOE	Self Imposed Committed Y	Deposits - Bank	Other	INVESTEC	Variable	Monthly	7.30	60	10 422	-10 481		1
11 500	7/1/2	019 6/30/2020	1 Years	.00 JOE	Self Imposed Committed Y	Deposits - Bank	Other	INVESTEC	Variable	Monthly	6.60					
12 6208406289	4 7/1/2	019 6/30/2020	1 Years	.00 JOE	Self Imposed Committed Y	Deposits - Bank	Banks	FNB	Variable	Monthly	5.65	53	8 878			8 931
13 6239288585	5 7/1/2	019 6/30/2020	1 Years	.00 JOE	Legally Committed Y	Deposits - Bank	Banks	FNB	Variable	Monthly	5.65	12	2 020			2 032
14 6239288465	9 7/1/2	019 6/30/2020	1 Years	.00 JOE	Legally Committed Y	Deposits - Bank	Banks	FNB	Variable	Monthly	5.75	2 390	398 556			400 946
15 6242272568	2 7/1/2	019 6/30/2020	1 Years	.00 JOE	Self Imposed Committed Y	Deposits - Bank	Banks	FNB	Variable	Monthly	5.75	2 282	384 890			387 172
16 2072034421	7/1/2	019 6/30/2020	1 Years	.00 JOE	Legally Committed Y	Deposits - Bank	Banks	ABSA	Variable	Monthly	6.89	35 843	3 775 608			3 811 451
17 9259916188	7/1/2	019 6/30/2020	1 Years	.00 JOE	Legally Committed Y	Deposits - Bank	Banks	ABSA	Variable	Monthly	4.30	3 179	559 282			562 461
18 2074015596	7/1/2	019 6/30/2020	1 Years	.00 JOE	Self Imposed Committed Y	Deposits - Bank	Banks	ABSA	Variable	Monthly	6.89					
7165020829										,						
19.2	7/1/2	019 6/30/2020	1 Years	.00 0	Self Imposed Committed Y	Deposits - Bank	Banks	NEDBANK	Variable	Monthly	4.00					

Kwazulu-Natal: Emadlangeni(KZN253) - Investment Monitoring for 3rd Quarter ended 31 March 2021

Muni Investment Investment No Ref No		Planned End Date	Investment Term Term Number Unit	Commission Commission Paid Recipient		Capital Guarantee Investment Type	Investment Group	Investment Institution	Type of Interest	Timing of Interest Payment	Interest Rate per Annum	Interest Accrued this Qrt	Balance at Begin of Qrt	Partial/Premature Withdrawal this Qrt	Investment Top Up this Qrt	Balance at End of Qrt
068500947- 1 083	8/21/20	20 8/21/2021	1 Years	.00 1	Legally Committed	Y Deposits - Bank	Banks	Standard Bank	Fixed	Annually	7.68	30 470	405 256			435 726

Kwazulu-Natal: Newcastle(KZN252) - Investment Monitoring for 3rd Quarter ended 31 March 2021

Muni			Investment								Timing of	Interest	Interest	Balance	Partial/Premature	Investment	Balance
Investment Investment	Start	Planned	Term Term	Commission Commission		Capital			Investment	Type of	Interest	Rate	Accrued	at Begin	Withdrawal	Top Up	at End
No Ref No	Date	End Date	Number Unit	Paid Recipient	Committed		e Investment Type	Investment Group	Institution	Interest	Payment	per Annum	this Qrt	of Qrt	this Qrt	this Qrt	of Qrt
1 68450354015	5/7/200		13 Years	.00 0	Self Imposed Committee	ΙY	Deposits - Bank	Banks	Standard Bank	Variable	Monthly	6.60	9 176	1 107 794			1 116 970
2 68450354016	5/7/200		13 Years	.00 00.	Legally Committed	Y	Deposits - Bank	Banks	Standard Bank	Variable	Monthly	6.60	241 255	29 126 682			29 367 937
3 9288456248	10/4/201	3 6/30/2016	3 Years	.00 00.	Legally Committed	Y	Deposits - Bank	Banks	ABSA	Variable	Monthly	6.60		64 619			64 619
4 9300506428	10/23/201		2 Years	.00 00.	Self Imposed Committee	ΙY	Deposits - Bank	Banks	ABSA	Variable	Monthly	6.20	3 067	539 760			542 827
5 68450354035	12/9/201	6 6/30/2021	5 Years	.00 00.	Legally Committed	Y	Deposits - Bank	Banks	Standard Bank	Variable	Monthly	6.60	60	43 378			43 438
6 68450354036	12/9/201	6 6/30/2021	5 Years	.00 0	Legally Committed	Y	Deposits - Bank	Banks	Standard Bank	Variable	Monthly	6.60	5 039	608 352			613 391
7 68450354037	7/24/201	7 6/30/2021	4 Years	.00 0	Legally Committed	Y	Deposits - Bank	Banks	Standard Bank	Variable	Monthly	6.60	3 557	429 475			433 032
8 68450354038	8/18/201	7 6/30/2021	4 Years	.00 0	Legally Committed	Y	Deposits - Bank	Banks	Standard Bank	Variable	Monthly	6.60	157	60 590			60 747
9 68450354039	8/18/201	7 6/30/2021	4 Years	.00 0	Legally Committed	Y	Deposits - Bank	Banks	Standard Bank	Variable	Monthly	4.95	204	78 858			79 062
378648555441																	
10 046		8 6/30/2021	3 Years	.00 00.	Legally Committed	Y	Deposits - Bank	Banks	NEDBANK	Variable	Monthly	6.25	1	115			116
378648555441																	
11 047	8/1/201	8 6/30/2021	3 Years	.00 0	Legally Committed	Y	Deposits - Bank	Banks	NEDBANK	Variable	Monthly	6.25	1	115			116
378648555441			3 Years							Variable							
12 048 378648555441	8/1/201	8 6/30/2021	3 Years	.00 0	Legally Committed	Ŷ	Deposits - Bank	Banks	NEDBANK	Vanable	Monthly	6.25	1	115			116
13 049	8/1/201	8 6/30/2021	3 Years	.00 0	Legally Committed	~	Deposits - Bank	Banks	NEDBANK	Variable	Monthly	6.25	1	115			116
14 68450354040	1/5/201		2 Years	.00 0	Legally Committed		Deposits - Bank	Banks	Standard Bank	Variable	Monthly	6.35	46 785	5 648 377			5 695 162
376485554415		5 0/30/2021	2 10415	.00 0	Legally Commuted		Deposits - Dalik	Daliks	Standal d Dank	valiable	woneny	0.35	40765	5 046 577			5 055 102
15 2	, 1/3/202	0 6/30/2021	1 Years	.00 0	Legally Committed	Y	Deposits - Bank	Banks	NEDBANK	Variable	Monthly	3.85	392 235	60 426 686	-85 500 000	110 432 000	85 750 921
376485554415																	
16 3	1/5/202	0 6/30/2021	1 Years	.00 0	Legally Committed	Y	Deposits - Bank	Banks	NEDBANK	Variable	Monthly	3.85		47			47
376485554415											,						
17 4	1/5/202	0 6/30/2021	1 Years	.00 00.	Legally Committed	Y	Deposits - Bank	Banks	NEDBANK	Variable	Monthly	5.25	4 705	375 927			380 632

Kwazulu-Natal: Amajuba(DC25) - Investment Monitoring for 3rd Quarter ended 31 March 2021

Muni Investment Investmen	Start	Planned	Investment Term Term	Commission Commission		Capital		Investment	Turn of	Timing of Interest	Interest Rate	Interest Accrued	Balance	Partial/Premature Withdrawal	Investment Top Up	Balance at End
No Ref No	Date	End Date	Number Unit	Paid Recipient		Japitai Guarantee Investment Type	Investment Group	Investment	Type of Interest	Payment	per Annum	this Qrt	at Begin of Qrt	this Qrt	this Qrt	of Qrt
1 14	8/15/201		2 Years	.00	Self Imposed Committed		Banks	NEDBANK	Fixed	Monthly	6.35	995	250 715	-131 085		120 625
2 15	8/23/201	9 6/30/2021	2 Years	.00 0	Self Imposed Committed	Deposits - Bank	Banks	NEDBANK	Fixed	Monthly	6.35	53 022	6 401 330			6 454 352
3 17	7/1/201	B 6/30/2021	2 Years	.00 1	Not Committed	Deposits - Bank	Banks	Standard Bank	Fixed	Monthly	6.70	23 020	2 816 695	-2 839 715		
4 18	7/1/201	B 6/30/2021	2 Years	.00 1	Not Committed	Deposits - Bank	Banks	Standard Bank	Fixed	Monthly	6.70	9	1 034	-1 043		
5 19	7/1/201	B 6/30/2021	2 Years	.00 0	Not Committed	I Deposits - Bank	Banks	Standard Bank	Fixed	Monthly	6.70	6716	821 723	-828 439		
6 20	7/1/201	B 6/30/2021	2 Years	.00 1	Not Committed	Deposits - Bank	Banks	Standard Bank	Fixed	Monthly	6.70					
7 21	7/1/201	B 6/30/2021	2 Years	.00 0	Not Committed M	I Deposits - Bank	Banks	Standard Bank	Fixed	Monthly	6.70	20 434	2 427 504	-1 200 000		1 247 938
8 22	7/1/201	B 6/30/2021	2 Years	.00 0	Not Committed M	I Deposits - Bank	Banks	Standard Bank	Fixed	Monthly	6.70	51 520	5 952 682			6 004 202
9 23	7/1/201	B 6/30/2021	2 Years	.00 0	Not Committed M	I Deposits - Bank	Banks	Standard Bank	Fixed	Monthly	6.70	48 444		-9 500 000	38 000 000	28 548 444
10 24	7/1/201	B 6/30/2021	2 Years	.00 0	Not Committed M	I Deposits - Bank	Banks	Standard Bank	Fixed	Monthly	6.70	123 013	14 544 117	-905 046	9 807 571	23 569 655
11 25	7/1/201	B 6/30/2021	2 Years	00.	Not Committed M	I Deposits - Bank	Banks	Standard Bank	Fixed	Monthly	6.70	10 944	1 339 138	-1 350 083		-1
12 26	7/1/201	B 6/30/2021	2 Years	.00 0	Not Committed M	I Deposits - Bank	Banks	Standard Bank	Fixed	Monthly	6.70	5 003	612 165	-617 168		
13 27	7/1/201		2 Years	00.	Not Committed M	I Deposits - Bank	Banks	Standard Bank	Fixed	Monthly	6.70	21 239	2 598 787	-2 620 026		
14 28	7/1/201		2 Years	.00 1	Not Committed N	I Deposits - Bank	Banks	Standard Bank	Fixed	Monthly	6.60	212 117	17 120 713	-15 175 208	24 946 000	27 103 622
15 29		8 6/30/2021	2 Years	.00 0	Not Committed	I Deposits - Bank	Banks	Other	Fixed	Monthly	6.60	61 027	7 210 643			7 271 670
16 30	7/1/201		2 Years	.00 1	Not Committed N	I Deposits - Bank	Banks	Other	Fixed	Monthly	6.60	3 840	445 208	-3 840		445 208
17 31	7/1/201		2 Years	.00 1	Not Committed N	I Deposits - Bank	Banks	Other	Fixed	Monthly	6.60	5 925	715 283			721 208
18 32	7/1/201		2 Years	.00 1	Not Committed N	I Deposits - Bank	Banks	Other	Fixed	Monthly	6.60	314	194 286			194 600
19 33	7/1/201		2 Years	.00 1	Not Committed N	I Deposits - Bank	Banks	Other	Fixed	Monthly	6.60	1 320	164 866	-166 186		
20 34	7/1/201		2 Years	.00 0	Not Committed M	Deposits - Bank	Banks	Other	Fixed	Monthly	6.60	3 741	451 618			455 359
21 35	7/1/201		2 Years	.00 1	Not Committed N	I Deposits - Bank	Banks	Other	Fixed	Monthly	6.60	2 561	309 206			311 767
22 36		8 6/30/2021	2 Years	.00 0	Not Committed M	Deposits - Bank	Banks	Other	Fixed	Monthly	6.60	4 950	287 071	-623 284		-331 263
23 37	7/1/201		2 Years	.00 0	Not Committed M	Deposits - Bank	Banks	Other	Fixed	Monthly	6.60	14 673	1 672 701			1 687 374
24 38	7/1/201		2 Years	.00 0	Not Committed M	Deposits - Bank	Banks	Other	Fixed	Monthly	6.60	647	86 597	-87 244		
25 40	11/8/201		2 Years	.00 0	Self Imposed Committed		Banks	Standard Bank	Variable	Monthly	6.45		189	-189		
26 45	2/3/202		1 Years	.00 0	Self Imposed Committed		Banks	Standard Bank	Fixed	Monthly	6.20	18 045	2 149 448	-2 721 493	554 000	
27 47	2/6/202		1 Years	.00 0	Self Imposed Committed		Banks	Standard Bank	Fixed	Monthly	6.20					
28 65	2/19/202		4 Months	.00 0	Self Imposed Committed		Banks	Standard Bank	Fixed	Monthly	3.50	44 711	11 000 000	-3 374 861		7 669 850
29 67	3/19/202	1 6/30/2021	3 Months	.00 1	Self Imposed Committed Y	C Deposits - Bank	Banks	NEDBANK	Fixed	Monthly	3.50		20 000 000			20 000 000

Kwazulu-Natal: Abaqulusi(KZN263) - Investment Monitoring for 3rd Quarter ended 31 March 2021

Muni Investment Investment No Ref No	Start Date	Planned End Date	Investment Term Term Number Unit	Commission Commission Paid Recipient	Committed	Capital Guarantee Investment Type	Investment Group	Investment Institution	Type of Interest	Timing of Interest Payment	Interest Rate per Annum	Interest Accrued this Qrt	Balance at Begin of Qrt	Partial/Premature Withdrawal this Qrt	Investment Top Up this Qrt	Balance at End of Qrt
06 846 176 3- 1 003 06 846 176 3-	7/1/201	0 7/1/2025	15 Years	.00 0	Not Committed	N Deposits - Bank	Banks	Standard Bank	Fixed	Monthly	1.50		4 467			4 467
2 011	7/1/201	0 7/1/2025	15 Years	.00 [Not Committed	N Deposits - Bank	Banks	Standard Bank	Fixed	Monthly	2.80		67 329			67 329
3 9195460586	7/1/201	0 7/1/2025	15 Years	00.	Not Committed	N Deposits - Bank	Banks	ABSA	Fixed	Monthly	3.30		243			243
03/716502078																
4 0/000030 03/716502078	7/7/201	0 7/1/2025	15 Years	00.	Not Committed	N Deposits - Bank	Banks	NEDBANK	Fixed	Monthly	3.30		3 967 686			3 967 686
5 0/000039	7/1/201	0 7/1/2025	15 Years	.00 0	Not Committed	N Deposits - Bank	Banks	NEDBANK	Fixed	Monthly	3.30		990 591			990 591
03/716502078																
6 0/000040	7/1/201	0 7/1/2025	15 Years	00.	Not Committed	N Deposits - Bank	Banks	NEDBANK	Fixed	Monthly	3.30		3 992			3 992
03/716502078 7 0/000042	7/1/201	0 7/1/2025	15 Years	.00 0	Not Committed	N Deposits - Bank	Banks	NEDBANK	Fixed	Monthly	3.30		716 359			716 359
03/716502078 8 0/000043	7/1/201	0 7/1/2025	15 Years	.00 0	Not Committed	N Deposits - Bank	Banks	NEDBANK	Fixed	Monthly	3.30		7 029 212			7 029 212
9 9122861337	7/1/201		15 Years	00.	Not Committed		Banks	ABSA	Fixed	Monthly	3.00		2 247			2 247
5 5 12200 1001	1111201		.5 10415								0.00		- 241			2 241

Kwazulu-Natal: Nongoma(KZN265) - Investment Monitoring for 3rd Quarter ended 31 March 2021

Muni Investment Investment No Ref No	Start Date	Planned End Date	Investment Term Term Number Unit	Commission Commission Paid Recipient	Committed	Capital Guarantee Investment Type	Investment Group	Investment Institution	Type of Interest	Timing of Interest Payment	Interest Rate per Annum	Interest Accrued this Qrt	Balance at Begin of Qrt	Partial/Premature Withdrawal this Qrt	Investment Top Up this Qrt	Balance at End of Qrt
1 62373063222	7/1/20	20 6/30/2021	1 Years	.00 0	Self Imposed Committ	ted N Deposits - Bank	Banks	FNB	Variable	Monthly	6.45	139	43 182			43 321
2 62370638573	7/1/20	20 6/30/2021	1 Years	.00 0	Self Imposed Committ	ted N Deposits - Bank	Banks	FNB	Variable	Monthly	5.75	10	16 095			16 105
3 62370639373	7/1/20	20 6/30/2021	1 Years	.00 0	Self Imposed Committ	ted N Deposits - Bank	Banks	FNB	Variable	Monthly	2.90					
4 61315000549	7/1/20	20 6/30/2021	1 Years	.00 0	Self Imposed Committ	ted N Deposits - Bank	Banks	FNB	Variable	Monthly	6.85					
5 62203761962	7/1/20	20 6/30/2021	1 Years	.00 0	Self Imposed Committ	ted N Deposits - Bank	Banks	FNB	Variable	Monthly	6.85	320	97 745	-100 329	212 360	210 096
6 62202226751	7/1/20	20 6/30/2021	1 Years	.00 0	Self Imposed Committ	ted N Deposits - Bank	Banks	FNB	Variable	Monthly	6.85	9 779	8 821 736	-18 147 899	11 500 000	2 183 616
7 74427065468	7/1/20	20 6/30/2021	1 Years	.00 0	Self Imposed Committ	ted N Deposits - Bank	Banks	FNB	Fixed	Semi-annually	2.10	158 089	30 181 418	-33 558 601	33 000 000	29 780 906

Kwazulu-Natal: Ulundi(KZN266) - Investment Monitoring for 3rd Quarter ended 31 March 2021

Muni			Investment								Timing of	Interest	Interest	Balance	Partial/Premature	Investment	Balance
Investment Investme	nt Start	Planned	Term Term	Commission Commission		Capital			Investment	Type of	Interest	Rate	Accrued	at Begin	Withdrawal	Top Up	at End
No Ref No	Date	End Date	Number Unit	Paid Recipient	Committed	Guarante	e Investment Type	Investment Group	Institution	Interest	Payment	per Annum	this Qrt	of Qrt	this Qrt	this Qrt	of Qrt
1 62062833	339 7/1/20	19 6/30/2020	12 Months	.00 0	Legally Committed	Y	Deposits - Bank	Banks	FNB	Variable	Monthly	6.20	26 981	8 613 286	-12 243 587	3 827 892	224 572
2 62062936	093 7/1/20	19 6/30/2020	12 Months	.00 0	Self Imposed Committe	ed Y	Deposits - Bank	Banks	FNB	Variable	Monthly	6.20	276	61 390			61 666
3 62067492	943 7/1/20	19 6/30/2020	12 Months	.00 0	Legally Committed	Y	Deposits - Bank	Banks	FNB	Variable	Monthly	6.20	7 453	1 601 520	-6 612 059	20 336 000	15 332 914
4 62067492	302 7/1/20	19 6/30/2020	12 Months	.00 0	Self Imposed Committe	ed Y	Deposits - Bank	Banks	FNB	Variable	Monthly	6.20	8 882	27 623	-3 200 000	4 972 500	1 809 005
5 62064936	340 7/1/20	19 6/30/2020	12 Months	.00 0	Self Imposed Committe	ed Y	Deposits - Bank	Banks	FNB	Variable	Monthly	6.20	23 449	1 186 725	-10 362 387	13 742 507	4 590 294
6 62179391	190 7/1/20	19 6/30/2020	12 Months	.00 1	Self Imposed Committe	d Y	Deposits - Bank	Banks	FNB	Variable	Monthly	6.20	67 953	9 293 524	-56 687 572	95 666 385	48 340 290
7 62261683	71 7/1/20	19 6/30/2020	12 Months	.00 1	Self Imposed Committe	d Y	Deposits - Bank	Banks	FNB	Variable	Monthly	6.20		408			408
8 62328066	76 7/1/2	19 6/30/2020	12 Months	.00 [Self Imposed Committe	d Y	Deposits - Bank	Banks	FNB	Variable	Monthly	6.20	3 229	1 569	-4 583 500	4 579 403	701
9 62324120	261 7/1/20	19 6/30/2020	12 Months	.00 0	Legally Committed	Y	Deposits - Bank	Banks	FNB	Variable	Monthly	6.20	2 827	1 171 635	-967 317		207 145
Eiguroo					5,1												

Kwazulu-Natal: uPhongolo(KZN262) - Investment Monitoring for 3rd Quarter ended 31 March 2021

Muni Investment Investment		Planned	Investment Term Term	Commission Commission		0				Timing of Interest	Interest Rate	Interest	Balance at Begin	Partial/Premature Withdrawal	Investment Top Up	Balance at End
No Ref No	Start Date	End Date	Number Unit	Paid Recipient		Capital Guarantee Investment Type	Investment Group	Investment Institution	Type of Interest	Payment	per Annum	Accrued this Qrt	of Qrt	this Ort	this Qrt	of Qrt
1 62253771896			12 Months		Legally Committed			FNB	Variable		per Annum 00	uns Qu		unis Qirt	unis Qit	
	7/1/20:		12 Months 12 Months	0 00.			Banks			Monthly			3 025 50 034			3 025
2 74275780911	7/1/202		12 Months 12 Months	0 00.	Legally Committed		Banks	FNB	Variable	Monthly	.34	222			131 652	50 256
3 62305239718				.00 0	Legally Committed		Banks	FNB	Variable	Monthly	.36	1 951	345 954	-3 292	131 652	476 265
4 62230436405	7/1/202		12 Months	0 00.	Legally Committed		Banks	FNB	Variable	Monthly	.00		22			22
5 62375342377	7/1/202		12 Months	0 00.	Legally Committed		Banks	FNB	Variable	Monthly	.00		94			94
6 62377992104	7/1/202		12 Months	.00 0	Legally Committed		Banks	FNB	Variable	Monthly	.00		182			182
7 62389585286	7/1/202		12 Months	0 00.	Legally Committed		Banks	FNB	Variable	Monthly	.00		895			895
8 62389586507	7/1/202		12 Months	.00 0	Legally Committed		Banks	FNB	Variable	Monthly	.06	5	7 888			7 893
9 62404561377	7/1/202		12 Months	.00 0	Legally Committed		Banks	FNB	Variable	Monthly	.00		87			87
10 62404287345	7/1/202		12 Months	.00 0	Legally Committed	Y Deposits - Bank	Banks	FNB	Variable	Monthly	.47	256	56 962			57 218
11 62596797559	7/1/202	6/30/2021	12 Months	.00 0	Legally Committed	Y Deposits - Bank	Banks	FNB	Variable	Monthly	.00		4			4
12 62658357001	7/1/202	6/30/2021	12 Months	.00 0	Legally Committed	Y Deposits - Bank	Banks	FNB	Variable	Monthly	.06	3	5 153			5 156
		0 11/12/2020	4 Months							Monthly	4.72					
13 Standard Bank	K 7/13/202	20 11/12/2020	4 Months	0 00.	Legally Committed	Y Deposits - Bank	Banks	Standard Bank	Fixed	Monthly	4.72	246 606	15 000 000	-15 246 606		
14 Standard Bank	k 7/1/202	6/30/2021	12 Months	.00 0	Legally Committed	Y Deposits - Bank	Banks	Standard Bank	Fixed	Monthly	5.09		10 000 000			10 000 000
re otandara ban			12 1001010	.00 0	Logany Committee	Deposito - Darie	Danies	Clandara Barik	1 1000	monany	0.00		10 000 000			10 000 000
15 Standard Bank	k 12/15/202	0 1/14/2021	1 Months	.00 0	Legally Committed	Y Deposits - Bank	Banks	Standard Bank	Fixed	Monthly	4.25	36 096	10 000 000	-10 036 096		
16 Nedbank	7/1/202	0 10/31/2020	4 Months	.00 0	Legally Committed		Banks	NEDBANK	Fixed	Monthly	4.55	200 075	15 000 000	-15 200 075		
17 Nedbank	12/15/202	0 1/29/2021	2 Months	.00 0	Legally Committed	Y Deposits - Bank	Banks	NEDBANK	Fixed	Monthly	4.08	50 30 1	10 000 000	-10 050 301		
18 Nedbank	12/15/202	6/25/2021	6 Months	.00 0	Legally Committed	Y Deposits - Bank	Banks	NEDBANK	Fixed	Monthly	4.48		10 000 000			10 000 000
19 ABSA	12/15/202		2 Months	0 00.	Legally Committed		Banks	ABSA	Fixed	Monthly	3.90	69 392	10 000 000	-10 069 392		
										.,						
20 Standard Bank	k 12/15/202	0 5/14/2021	5 Months	.00 0	Legally Committed	Y Deposits - Bank	Banks	Standard Bank	Fixed	Monthly	4.58		15 000 000			15 000 000
21 FNB	12/15/202	2/26/2021	2 Months	.00 0	Legally Committed	Y Deposits - Bank	Banks	FNB	Fixed	Monthly	3.96	79 200	10 000 000	-10 079 200		

Kwazulu-Natal: Zululand(DC26) - Investment Monitoring for 3rd Quarter ended 31 March 2021

Muni Investment Investment No Ref No	Start Date	Planned End Date	Investment Term Term Number Unit	Commission Commission Paid Recipient	Committed	Capital Guarantee Investment Type	Investment Group	Investment Institution	Type of Interest	Timing of Interest Payment	Interest Rate per Annum	Interest Accrued this Qrt	Balance at Begin of Qrt	Partial/Premature Withdrawal this Qrt	Investment Top Up this Qrt
1 9361850333	12/17/20	20 3/17/2021	2 Months	.00 ABSA	Legally Committed	I N Guaranteed Endowment Policies (sinking)	Banks	ABSA	Variable	Monthly	.04	100 272 891	481 359	-100 754 250	
2 60344970	3/31/20	21 4/30/2021	2 Months	.00 ABSA	Legally Committed	I N Guaranteed Endowment Policies (sinking)	Banks	Standard Bank	Variable	Monthly	.04				60 000 000
3 9364065202	3/31/20	21 4/30/2021	2 Months	.00 ABSA	Legally Committee	I N Guaranteed Endowment Policies (sinking)	Banks	ABSA	Variable	Monthly	.04				50 000 000



Kwazulu-Natal: Hlabisa Big Five(KZN276) - Investment Monitoring for 3rd Quarter ended 31 March 2021

Inv	Muni estment Investment No Ref No	Start Date	Planned End Date	Investment Term Term Number Unit	Commission Commission Paid Recipient	Committed	Capital Guarant	ee Investment Type	Investment Group	Investment Institution	Type of Interest	Timing of Interest Payment	Interest Rate per Annum	Interest Accrued this Qrt	Balance at Begin of Qrt	Partial/Premature Withdrawal this Qrt	Investment Top Up this Qrt	Balance at End of Qrt
	1 4100167725	7/1/20	20 6/30/2021	12 Months	.00 0	Not Committed	Y	Deposits - Bank	Banks	ABSA	Variable	Quarterly	6.75	187	20 215			20 402
	2 03/716506708	7/1/20	20 6/30/2021	12 Months	.00 0	Not Committed	Y	Deposits - Bank	Banks	NEDBANK	Variable	Quarterly	2.50	220	103 488			103 708
	3 4053709558	7/1/20	20 6/30/2021	12 Months	.00 0	Not Committed	Y	Deposits - Bank	Banks	ABSA	Variable	Quarterly	1.50	26 331	7 097 281	-308	1 108 607	8 231 911
	4 62641675890	7/1/20	20 6/30/2021	12 Months	.00 0	Not Committed	Y	Deposits - Bank	Banks	FNB	Variable	Quarterly	7.00	233 858	28 387 262	-3 000 000	24 000 000	49 621 120
	5 62641677466	7/1/20	20 6/30/2021	12 Months	.00 0	Not Committed	Y	Deposits - Bank	Banks	FNB	Variable	Quarterly	7.00	64 926	8 755 469			8 820 395
	6 62641681251	7/1/20	20 6/30/2021	12 Months	.00 0	Not Committed	Y	Deposits - Bank	Banks	FNB	Variable	Quarterly	7.00	53 287	7 075 014		5 000 000	12 128 301
	7 62641679123	7/1/20	20 6/30/2021	12 Months	.00 0	Not Committed	Y	Deposits - Bank	Banks	FNB	Variable	Quarterly	7.00	11 857	1 551 216	-19 742	86 085	1 629 416

Kwazulu-Natal: Jozini(KZN272) - Investment Monitoring for 3rd Quarter ended 31 March 2021

Muni Investment Investment No Ref No	Start Date	Planned End Date	Investment Term Term Number Unit	Commission Commission Paid Recipient	Committed	Capital Guarantee Investment Type	Investment Group	Investment Institution	Type of Interest	Timing of Interest Payment	Interest Rate per Annum	Interest Accrued this Qrt	Balance at Begin of Qrt	Partial/Premature Withdrawal this Qrt	Investment Top Up this Qrt	Balance at End of Qrt
ABSA 1 2078608636 FNB74892649	1/1/202	1 3/21/2021	3 Months	.00 0	Self Imposed Commit	tted N Deposits - Bank	Banks	ABSA	Variable	Monthly	4.00	46 132	5 083 761			5 129 893
2 938 FNB62406733	10/1/202	0 3/31/2021	6 Months	.00 0	Self Imposed Commit	tted N Deposits - Bank	Banks	ABSA	Variable	Monthly	4.00	4 252			5 000 000	5 004 252
3 164 FNB	10/1/202	0 3/31/2021	6 Months	.00 0	Self Imposed Commit	tted N Deposits - Bank	Banks	FNB	Variable	Monthly	3.00	1 747	235 566		33 000 000	33 237 313
4 6242077403	10/1/202	0 3/31/2021	6 Months	.00 0	Self Imposed Commit	tted N Deposits - Bank	Banks	FNB	Variable	Monthly	2.50	85 133	12 350 215	-12 350 215		85 133

Kwazulu-Natal: Mtubatuba(KZN275) - Investment Monitoring for 3rd Quarter ended 31 March 2021

Muni Investment Investment No Ref No	Start Date	Planned End Date	Investment Term Term Number Unit	Commission Commission Paid Recipient		apital uarantee Investment Type	Investment Group	Investment Institution	Type of Interest	Timing of Interest Payment	Interest Rate per Annum	Interest Accrued this Qrt	Balance at Begin of Qrt	Partial/Premature Withdrawal this Qrt	Investment Top Up this Qrt	Balance at End of Qrt
1 71044025057	1/1/202	3/31/2021	3 Months	.00 0	Legally Committed Y	Deposits - Bank	Banks	FNB	Variable	Monthly	.00		191 600			191 600
2 62424097831	1/1/202	3/31/2021	3 Months	.00 0	Legally Committed Y	Deposits - Bank	Banks	FNB	Variable	Monthly	.00	22 593	1 556 717			1 579 310
3 62424098376	3 1/1/202	3/31/2021	3 Months	.00 0	Legally Committed Y	Deposits - Bank	Banks	FNB	Variable	Monthly	.00	55 698	3 837 743			3 893 441
4 62424094986	5 1/1/202	3/31/2021	3 Months	.00 0	Legally Committed Y	Deposits - Bank	Banks	FNB	Variable	Monthly	.00	3 898	1 864 466	-1 600 000		268 364
5 62848429511	1/1/202	3/31/2021	3 Months	.00 0	Legally Committed Y	Deposits - Bank	Banks	FNB	Variable	Monthly	.00	58 283	7 062 138	-8 505 792	3 500 000	2 114 629
6 62848428117	1/1/202	3/31/2021	3 Months	.00 0	Legally Committed Y	Deposits - Bank	Banks	FNB	Variable	Monthly	.00	186 939	12 327 934		3 500 000	16 014 873
7 62848428480	1/1/202	3/31/2021	3 Months	.00 0	Legally Committed Y	Deposits - Bank	Banks	FNB	Variable	Monthly	.00	105 652	3 111 684	-19 147 206	17 850 157	1 920 287
8 37165025375	5 1/1/202	3/31/2021	3 Months	.00 1	Legally Committed Y	Deposits - Bank	Banks	NEDBANK	Variable	Monthly	.00	3 688	146 303			149 991
9 62869585128	3 1/1/202	3/31/2021	3 Months	.00 1	Legally Committed Y	Deposits - Bank	Banks	FNB	Variable	Monthly	.00	66 537		-9 097 404	14 654 274	5 623 407
10 62451696995	5 1/1/202	3/31/2021	3 Months	.00 0	Legally Committed Y	Deposits - Bank	Banks	FNB	Variable	Monthly	.00	706 087	2 626 141	-99 269 715	138 695 416	42 757 929
Figures																

Kwazulu-Natal: Umhlabuyalingana(KZN271) - Investment Monitoring for 3rd Quarter ended 31 March 2021

Muni			Investment								Timing of	Interest	Interest	Balance	Partial/Premature	Investment	Balance
Investment Investment	Start	Planned	Term Term	Commission Commission		Capital			Investment	Type of	Interest	Rate	Accrued	at Begin	Withdrawal	Top Up	at End
No Ref No	Date	End Date	Number Unit	Paid Recipient	Committed	Guarante	 Investment Type 	Investment Group	Institution	Interest	Payment	per Annum	this Qrt	of Qrt	this Qrt	this Qrt	of Qrt
1 068824491	7/1/202	6/30/2021	12 Months	.00 0	Legally Committe	ed Y be	Deposits - Bank	Banks	Standard Bank	Variable	Monthly	4.55	129	20 901			21 030
2 28702097	7/1/202	6/30/2021	12 Months	.00 0	Legally Committe	ed Y be	Deposits - Bank	Banks	NEDBANK	Variable	Monthly	5.50	230	37 309			37 539
3 74275256516	7/1/202	6/30/2021	12 Months	.00 0	Legally Committe	ed Y	Deposits - Bank	Banks	FNB	Variable	Monthly	10.25	34 551	5 172 496			5 207 047
4 62266899825	7/1/202	6/30/2021	12 Months	.00 0	Legally Committe	ed Y be	Deposits - Bank	Banks	FNB	Variable	Monthly	10.25	6 392	1 362 158			1 368 550
5 74622621601	7/1/202	6/30/2021	12 Months	.00 0	Legally Committe	ed Y be	Deposits - Bank	Banks	FNB	Variable	Monthly	10.25	75 531	7 573 858			7 649 389
6 62424086785	7/1/202	6/30/2021	12 Months	.00 0	Legally Committe	ed Y	Deposits - Bank	Banks	FNB	Variable	Monthly	10.25		516			516
7 62055161146	7/1/202	6/30/2021	12 Months	.00 0	Legally Committe	ed Y be	Deposits - Bank	Banks	FNB	Variable	Monthly	10.25					

Kwazulu-Natal: Mfolozi(KZN281) - Investment Monitoring for 3rd Quarter ended 31 March 2021

Muni Investment Investment No Ref No	Planned	Commission Commission Paid Recipient	Committed	Capital	Investment Type	Investment Group	Investment	Type of Interest	Timing of Interest Payment	Interest Rate per Annum	Interest Accrued this Ort	Balance at Begin of Qrt	Partial/Premature Withdrawal this Ort	Investment Top Up this Ort	Balance at End of Qrt
1 9338482339		.00 0			Deposits - Bank		ABSA		Monthly	.00	506 159	77 608 510	-30 868 283	50 000 000	97 246 386
Figures															

Kwazulu-Natal: Mthonjaneni(KZN285) - Investment Monitoring for 3rd Quarter ended 31 March 2021

Muni Investment Investmen No Ref No		Planned End Date	Investment Term Term Number Unit	Commission Commission Paid Recipient	Committed	Capital Guarantee Investment Type	Investment Group	Investment Institution	Type of Interest	Timing of Interest Payment	Interest Rate per Annum	Interest Accrued this Qrt	Balance at Begin of Qrt	Partial/Premature Withdrawal this Qrt	Investment Top Up this Qrt	Balance at End of Qrt
1 71245	7/1/2020	6/30/2021	12 Months	.00 0	Legally Committed	Y Deposits - Bank	Banks	FNB	Fixed	Quarterly	6.45	10 202	1 540 000	-10 202		1 540 000
2 62532	7/1/2020	6/30/2021	12 Months	.00 0	Legally Committed	Y Deposits - Bank	Banks	FNB	Variable	Monthly	6.00	9	1 194			1 203
3 62051	7/1/2020	6/30/2021	12 Months	.00 0	Legally Committed	Y Deposits - Bank	Banks	FNB	Variable	Monthly	.50		23	-41		-18
4 11004	7/1/2020	6/30/2021	12 Months	.00 0	Legally Committed	Y Deposits - Bank	Banks	Other	Fixed	Monthly	6.60	389	47 263	-389		47 263
5 806092	7/1/2020	6/30/2021	12 Months	.00 0	Legally Committed	Y Deposits - Bank	Banks	FNB	Variable	Monthly	6.00	19	2 555			2 574
6 807016	7/1/2020	6/30/2021	12 Months	.00 0	Legally Committed	Y Deposits - Bank	Banks	FNB	Variable	Monthly	6.00	22	2 925			2 947

Kwazulu-Natal: Nkandla(KZN286) - Investment Monitoring for 3rd Quarter ended 31 March 2021

Inve	Muni stment Investment No Ref No	Start Date	Planned End Date	Investment Term Term Number Unit	Commission Commission Paid Recipient	Committed	Capital Guarantee Investment Type	Investment Group	Investment Institution	Type of Interest	Timing of Interest Payment	Interest Rate per Annum	Interest Accrued this Qrt	Balance at Begin of Qrt	Partial/Premature Withdrawal this Qrt	Investment Top Up this Qrt	Balance at End of Qrt
	1 4053858355	1/1/20	21 3/31/2021	3 Months	.00 0	Not Committed	Y Deposits - Bank	Banks	ABSA	Variable	Quarterly	3.70	564	11 317			11 881
	2 62720610717	1/1/20	21 3/31/2021	3 Months	.00 0	Not Committed	Y Deposits - Bank	Banks	FNB	Variable	Quarterly	1.75	50 535	101 944			152 479
	37881151609																
	3 00017	1/1/20	21 3/31/2021	3 Months	.00 0	Not Committed	Y Deposits - Bank	Banks	NEDBANK	Variable	Quarterly	4.05	96 534	51 913			148 447

Kwazulu-Natal: uMhlathuze(KZN282) - Investment Monitoring for 3rd Quarter ended 31 March 2021

			5 <u>.</u>						_						
Muni Investment Investment	Start Planned	Investment Term Term	Commission Commission	Capital			Investment	Type of	Timing of Interest	Interest Rate	Interest Accrued	Balance at Begin	Partial/Premature Withdrawal	Investment Top Up	Balance at End
No Ref No	Date End Date	Number Unit	Paid Recipient	Committed Guaran	tee Investment Type	Investment Group	Institution	Interest	Payment	per Annum	this Qrt	of Qrt	this Qrt	this Qrt	of Qrt
1 381	3/16/2018 7/16/201		00.	Not Committed N	Deposits - Bank	Banks	Other	Fixed	Monthly	7.90					
2 382 3 383	3/16/2018 5/30/201 3/20/2018 7/30/201		00. 00.	Not Committed N Not Committed N	Deposits - Bank Deposits - Bank	Banks Banks	FNB Other	Fixed Fixed	Monthly Monthly	7.60 7.92					
4 384	3/20/2018 8/15/201	18 5 Months	.00 1	Not Committed N	Deposits - Bank	Banks	Other	Fixed	Monthly	7.94					
5 385	4/3/2018 9/14/201		00.	Not Committed N	Deposits - Bank	Banks	NEDBANK	Fixed	Monthly	7.78					
6 386 7 387	4/3/2018 4/6/201 4/16/2018 8/30/201		00. 00.	Not Committed N	Deposits - Bank Deposits - Bank	Banks Banks	Other ENB	Variable Fixed	Monthly Monthly	6.35					
8 388	4/16/2018 8/30/201 4/16/2018 5/24/201		U 00.	Not Committed N	Deposits - Bank Deposits - Bank	Banks	FNB Standard Bank	Variable	Monthly	7.72 6.45					
9 389	5/10/2018 9/27/201		00.0	Not Committed N	Deposits - Bank	Banks	FNB	Fixed	Monthly	7.71					
10 390	5/16/2018 10/15/201		00.0	Not Committed N	Deposits - Bank	Banks	Standard Bank	Fixed	Monthly	7.80					
11 391	6/18/2018 6/29/201		00.	Not Committed N	Deposits - Bank	Banks	Standard Bank	Variable	Monthly	6.45					
12 392 13 393	7/12/2018 10/30/201 7/12/2018 8/23/201		00. 00.	Not Committed N Not Committed N	Deposits - Bank Deposits - Bank	Banks Banks	NEDBANK Standard Bank	Fixed Variable	Monthly Monthly	7.77 6.50					
14 394	7/17/2018 11/15/201		00.0	Not Committed N	Deposits - Bank	Banks	Other	Fixed	Monthly	7.79					
15 395	8/16/2018 12/14/201		00.0	Not Committed N	Deposits - Bank	Banks	Other	Fixed	Monthly	7.82					
16 396	8/16/2018 9/20/201		00.	Not Committed N	Deposits - Bank	Banks	Standard Bank	Variable	Monthly	6.50					
17 397 18 398	8/21/2018 11/29/201 9/13/2018 6/29/201		00.0	Not Committed N	Deposits - Bank Deposits - Bank	Banks Banks	FNB NEDBANK	Fixed	Monthly	7.66					
19 399	9/18/2018 6/29/201		00.0	Not Committed N	Deposits - Bank	Banks	Standard Bank	Fixed	Monthly	8.52					
20 400	10/16/2018 10/18/201		.00 0	Not Committed N	Deposits - Bank	Banks	Standard Bank	Variable	Monthly	6.45					
21 401	10/16/2018 12/20/201		.00	Not Committed N	Deposits - Bank	Banks	FNB	Fixed	Monthly	7.54					
22 402 23 403	10/19/2018 2/21/201 11/16/2018 5/30/201		00. 00.	Not Committed N Not Committed N	Deposits - Bank Deposits - Bank	Banks Banks	Standard Bank NEDBANK	Variable Fixed	Monthly Monthly	6.45 8.41					
24 404	11/16/2018 12/20/201		00.0	Not Committed N	Deposits - Bank	Banks	ABSA	Fixed	Monthly	7.38					
25 405	12/4/2018 1/15/201	19 1 Months	.00 0	Not Committed N	Deposits - Bank	Banks	Standard Bank	Fixed	Monthly	7.75					
26 406	12/4/2018 12/20/201		.00	Not Committed N	Deposits - Bank	Banks	Standard Bank	Fixed	Monthly	7.55					
27 407 28 408	1/8/2019 2/15/201 1/16/2019 3/15/201		0 00. 0 00.	Not Committed N Not Committed N	Deposits - Bank Deposits - Bank	Banks Banks	NEDBANK NEDBANK	Fixed Fixed	Monthly Monthly	7.82 7.90					
28 408	2/18/2019 3/28/201		.00 1	Not Committed N	Deposits - Bank	Banks	Standard Bank	Variable	Monthly	6.70					
30 410	2/18/2019 4/15/201	9 2 Months	00.0	Not Committed N	Deposits - Bank	Banks	NEDBANK	Fixed	Monthly	7.85					
31 411	3/18/2019 5/15/201		.00	Not Committed N	Deposits - Bank	Banks	NEDBANK	Fixed	Monthly	7.88					
32 412 33 413	3/18/2019 3/28/201 3/19/2019 7/30/201		00.0	Not Committed N Not Committed N	Deposits - Bank Deposits - Bank	Banks Banks	Standard Bank NEDBANK	Variable Fixed	Monthly Monthly	6.70 8.21					
34 414	5/2/2019 6/7/201		.00 0	Not Committed N	Deposits - Bank	Banks	Standard Bank	Variable	Monthly	6.70					
35 415	5/21/2019 8/29/201		.00 1	Not Committed N	Deposits - Bank	Banks	NEDBANK	Fixed	Monthly	8.01					
36 416	6/3/2019 6/27/201		00.	Not Committed N	Deposits - Bank	Banks	FNB	Fixed	Monthly	7.40					
37 417 38 418	6/25/2019 8/15/201 6/25/2019 2/14/202		00. 00.	Not Committed N	Deposits - Bank Deposits - Bank	Banks Banks	Standard Bank NEDBANK	Variable Fixed	Monthly	6.75 8.21					
39 419	6/25/2019 12/19/201		.00 1	Not Committed N	Deposits - Bank	Banks	Standard Bank	Fixed	Monthly	7.86					
40 420	6/25/2019 4/15/202		.00 0	Not Committed N	Deposits - Bank	Banks	NEDBANK	Fixed	Monthly	8.30					
41 421	7/8/2019 12/13/201		00.	Not Committed N	Deposits - Bank	Banks	NEDBANK	Fixed	Monthly	8.08					
42 422 43 423	7/8/2019 8/15/201 7/8/2019 7/15/201		00.0	Not Committed N Not Committed N	Deposits - Bank Deposits - Bank	Banks Banks	ABSA Standard Bank	Fixed Fixed	Monthly Monthly	7.53 7.35					
44 424	7/12/2019 9/16/201		00.0	Not Committed N	Deposits - Bank	Banks	Standard Bank	Fixed	Monthly	7.60					
45 425	7/12/2019 9/30/202		.00 0	Not Committed N	Deposits - Bank	Banks	Standard Bank	Variable	Monthly	6.75					
46 426	8/13/2019 3/16/202		.00 0	Not Committed N	Deposits - Bank	Banks	NEDBANK	Fixed	Monthly	8.11					
47 427 48 428	8/16/2019 10/15/201 8/16/2019 9/19/201		00. 00.	Not Committed N Not Committed N	Deposits - Bank Deposits - Bank	Banks Banks	Standard Bank FNB	Fixed Fixed	Monthly Monthly	7.40					
49 429	9/2/2019 11/4/201		.00 0	Not Committed N	Deposits - Bank	Banks	NEDBANK	Fixed	Monthly	7.55					
50 430	9/17/2019 9/26/201		00.	Not Committed N	Deposits - Bank	Banks	Standard Bank	Variable	Monthly	6.50					
51 431	9/17/2019 1/15/202		.00 0	Not Committed N	Deposits - Bank	Banks	Standard Bank	Fixed	Monthly	7.63					
52 432 53 433	10/16/2019 3/30/202 10/16/2019 11/15/201		0 00. 0 00.	Not Committed N Not Committed N	Deposits - Bank Deposits - Bank	Banks Banks	NEDBANK Standard Bank	Fixed Fixed	Monthly Monthly	7.93 7.20					
54 434	10/16/2019 10/31/201		.00 0	Not Committed N	Deposits - Bank	Banks	Standard Bank	Variable	Monthly	6.50					
55 435	12/2/2019 4/29/202		00.0	Not Committed N	Deposits - Bank	Banks	NEDBANK	Fixed	Monthly	7.90					
56 436	12/2/2019 12/30/201		.00.0	Not Committed N	Deposits - Bank	Banks	Standard Bank	Variable	Monthly	6.50					
57 437 58 438	12/17/2019 2/27/202 12/17/2019 1/15/202		00. 00.	Not Committed N Not Committed N	Deposits - Bank Deposits - Bank	Banks Banks	Standard Bank Standard Bank	Fixed Variable	Monthly Monthly	7.43					
59 439	1/27/2020 5/15/202		.00 0	Not Committed N	Deposits - Bank	Banks	NEDBANK	Fixed	Monthly	7.38					
60 440	2/17/2020 6/15/202		.00 0	Not Committed N	Deposits - Bank	Banks	Standard Bank	Fixed	Monthly	7.48					
61 441	3/2/2020 9/30/202		00.	Not Committed N	Deposits - Bank	Banks	Standard Bank	Variable	Monthly	6.25					
62 442 63 443	3/11/2020 7/15/202 3/23/2020 6/26/202		00.0	Not Committed N Not Committed N	Deposits - Bank Deposits - Bank	Banks Banks	NEDBANK Standard Bank	Fixed Fixed	Monthly Monthly	7.41					
64 444	3/23/2020 8/14/202		.00 0	Not Committed N	Deposits - Bank	Banks	NEDBANK	Fixed	Monthly	6.55					
65 445	4/15/2020 6/26/202		.00 0	Not Committed N	Deposits - Bank	Banks	Standard Bank	Fixed	Monthly	5.22					
66 446	4/15/2020 9/15/202		.00 0	Not Committed N	Deposits - Bank	Banks	Standard Bank	Fixed	Monthly	5.73					
67 447 68 448	4/15/2020 6/18/202 5/4/2020 7/30/202		00. 00.	Not Committed N Not Committed N	Deposits - Bank Deposits - Bank	Banks Banks	NEDBANK NEDBANK	Variable Fixed	Monthly Monthly	4.25 5.25					
69 449	5/21/2020 10/15/202		.00 0	Not Committed N	Deposits - Bank	Banks	NEDBANK	Fixed	Monthly	5.25					
70 450	6/17/2020 8/28/202		00.	Not Committed N	Deposits - Bank	Banks	NEDBANK	Fixed	Monthly	4.60					
71 451	7/16/2020 9/29/202		00.	Not Committed N	Deposits - Bank	Banks	Standard Bank	Fixed	Monthly	4.60					
72 452 73 453	7/16/2020 11/16/202 7/16/2020 9/30/202		00. 00.	Not Committed N Not Committed N	Deposits - Bank Deposits - Bank	Banks Banks	Standard Bank Standard Bank	Fixed Variable	Monthly Monthly	4.65 3.75					
74 454	7/16/2020 2/15/202		.00 0	Not Committed N	Deposits - Bank	Banks	NEDBANK	Fixed	Monthly	4.80	532 603	92 000 219	-92 532 822		
75 455	9/2/2020 12/15/202		.00 0	Not Committed N	Deposits - Bank	Banks	ABSA	Fixed	Monthly	4.07					
76 456	9/16/2020 1/15/202		00.	Not Committed N	Deposits - Bank	Banks	ABSA	Fixed	Monthly	4.00	107 398	70 820 821	-70 928 219		
77 457 78 458	9/16/2020 3/15/202 10/5/2020 12/23/202		00. 00.	Not Committed N Not Committed N	Deposits - Bank Deposits - Bank	Banks Banks	ABSA	Fixed Fixed	Monthly Monthly	4.03 3.97	564 200	70 826 978	-71 391 178		
78 459	10/16/2020 6/15/202		00.0	Not Committed N	Deposits - Bank	Banks	Standard Bank	Fixed	Monthly	4.00	887 671	90 759 452			91 647 123
80 460	11/23/2020 4/15/202		.00 0	Not Committed N	Deposits - Bank	Banks	FNB	Fixed	Monthly	4.09	806 794	80 349 611			81 156 405
81 461	12/14/2020 1/15/202		00.	Not Committed N	Deposits - Bank	Banks	Standard Bank	Variable	Monthly	3.50	431 507	50 086 301			50 517 808
82 462 83 463	12/14/2020 6/25/202 12/14/2020 5/14/202		00.0	Not Committed N	Deposits - Bank Deposits - Bank	Banks Banks	Standard Bank Standard Bank	Fixed	Monthly	4.73	1 048 561	90 209 712 90 205 274			91 258 273 91 231 644
84 464	12/14/2020 5/14/202 12/21/2020 7/15/202		00.0	Not Committed N	Deposits - Bank	Banks	Standard Bank	Fixed	Monthly	4.63	929 687	80 113 628			81 043 315
									-						

85 465	1/21/2021 6/25/2021	5 Months	.00 0	Not Committed N	Deposits - Bank	Banks	NEDBANK	Fixed	Monthly	4.50	690 411	80 000 000	80 690 411
86 466	2/1/2021 8/27/2021	7 Months	.00 0	Not Committed N	Deposits - Bank	Banks	NEDBANK	Fixed	Monthly	4.61	670 660	90 000 000	90 670 660
87 467	2/24/2021 7/29/2021	5 Months	.00 0	Not Committed N	Deposits - Bank	Banks	FNB	Fixed	Monthly	4.56	359 803	80 000 000	80 359 803
88 468	3/18/2021 10/15/2021	7 Months	.00 0	Not Committed N	Deposits - Bank	Banks	Standard Bank	Fixed	Monthly	4.93	170 014	90 000 000	90 170 014
89 469	3/26/2021 8/16/2021	5 Months	.00 0	Not Committed N	Deposits - Bank	Banks	FNB	Fixed	Monthly	4.68	69 238	90 000 000	90 069 238
1 m une e													

Kwazulu-Natal: uMlalazi(KZN284) - Investment Monitoring for 3rd Quarter ended 31 March 2021

Muni			Investment								Timing of	Interest	Interest	Balance	Partial/Premature	Investment	Balance
Investment Investment	Start	Planned	Term Term	Commission Commission		Capital			Investment	Type of	Interest	Rate	Accrued	at Begin	Withdrawal	Top Up	at End
No Ref No	Date	End Date	Number Unit	Paid Recipient	Committed	Guarantee	Investment Type	Investment Group	Institution	Interest	Payment	per Annum	this Qrt	of Qrt	this Qrt	this Qrt	of Qrt
068872208-	714.0	016 6/30/2021	5 Years	.00 0	Self Imposed Committe		Deposits - Bank	Banks	Standard Bank	Variable	Monthly	0.50	6 306	772 940			779 246
068872208-	// 1/2	010 0/30/2021	5 tears	0 00.	Sell Imposed Commite	ed N	Deposits - barik	Danks	Standard bank	variable	Monthly	6.50	0 300	772 940			119 240
2 002	7/1/3	016 6/30/2021	5 Years	.00 0	Self Imposed Committe	ed N	Deposits - Bank	Banks	Standard Bank	Fixed	Monthly	6.50	19 181	1 700 696			1 719 877
068872208-																	
3 005	7/1/2	016 6/30/2021	5 Years	.00 0	Self Imposed Committe	ed N	Deposits - Bank	Banks	Standard Bank	Variable	Monthly	6.50	512 933	62 867 311			63 380 244
068872208-																	
4 005	7/1/2	016 6/30/2021	5 Years	0 00.	Legally Committed	N	Deposits - Bank	Banks	Standard Bank	Variable	Monthly	6.50	222 713	26 447 089		15 333 043	42 002 845
068872208- 5 008	714.0	016 6/30/2021	5 Years	.00 0	Legally Committed	N	Deposits - Bank	Banks	Standard Bank	Variable	Monthly	6.50	31 202	3 782 124			3 813 326
068872208-	// 1/4	010 0/30/2021	5 rears	0.00	Legally Committed	N	Deposits - Dank	Danks	Standard bank	variable	Monthly	6.50	31 202	3 782 124			3 613 320
6 009	7/1/2	016 6/30/2021	5 Years	.00 0	Legally Committed	N	Deposits - Bank	Banks	Standard Bank	Variable	Monthly	6.50	21 544	2 388 633		1 016 000	3 426 177
9 7423812545	1 7/1/2	016 6/30/2021	5 Years	.00 0	Self Imposed Committe		Deposits - Bank	Banks	Standard Bank	Fixed	Monthly	6.50		311 995			311 995
10 6212032008	1 7/1/2	016 6/30/2021	5 Years	.00 0	Self Imposed Committe	ed N	Deposits - Bank	Banks	FNB	Variable	Monthly	6.50	73 995	10 821 981			10 895 976
11 6215131918	6 7/1/2	016 6/30/2021	5 Years	.00 0	Self Imposed Committe	ed N	Deposits - Bank	Banks	FNB	Variable	Monthly	6.50	164 165	27 314 125	-49 200 000	77 379 747	55 658 037
12 6212493724	6 7/1/2	016 6/30/2021	5 Years	.00 0	Legally Committed		Deposits - Bank	Banks	FNB	Variable	Monthly	6.50	13 222	1 981 663			1 994 885
13 6237873659	3 7/1/2	016 6/30/2021	5 Years	.00 0	Self Imposed Committe	ed N	Deposits - Bank	Banks	FNB	Variable	Monthly	6.50	24 549	3 679 268			3 703 817
14 6202428303	8 7/1/2	016 6/30/2021	5 Years	.00 0	Self Imposed Committe	ed N	Deposits - Bank	Banks	FNB	Variable	Monthly	6.50	2 020	299 374			301 394
15 6223967526	0 7/1/2	016 6/30/2021	5 Years	.00 0	Self Imposed Committe	ed N	Deposits - Bank	Banks	FNB	Variable	Monthly	6.50	106 289	16 109 149		2 599 957	18 815 395
1100511779																	
17 0	7/1/2		5 Years	.00 0	Self Imposed Committe		Deposits - Bank	Banks	Other	Variable	Monthly	6.20	309 124	49 293 067	-35 000 000		14 602 191
19 3716502420			5 Years	.00 0	Self Imposed Committe		Deposits - Bank	Banks	Other	Variable	Monthly	7.00	21 326	2 613 784			2 635 110
20 3716502421		016 6/30/2021	5 Years	.00 0	Self Imposed Committe		Deposits - Bank	Banks	Other	Variable	Monthly	7.00	3 280	402 051			405 331
21 3716502418		016 6/30/2021	5 Years	.00 0	Self Imposed Committe	ed N	Deposits - Bank	Banks	Other	Variable	Monthly	7.00	31 980	3 919 604			3 951 584
1100511779																	
24 2 1100511779	11/13/2	018 6/30/2021	3 Years	0 00.	Self Imposed Committe	ed N	Deposits - Bank	Banks	Other	Variable	Monthly	6.70	2 638	318 488			321 126
25 3	11/13/2	018 6/30/2021	3 Years	.00 0	Self Imposed Committe	ed N	Deposits - Bank	Banks	Other	Variable	Monthly	6.70	4 184	505 012			509 196
26 6207169130			17 Years	.00 0	Self Imposed Committe		Deposits - Bank	Banks	FNB	Variable	Monthly	2.70	1 176	173 151	-46 568	29 326	157 085
27 6209458903			16 Years	.00 0	Self Imposed Committe		Deposits - Bank	Banks	FNB	Variable	Monthly	2.70	28	4 082	-22	1 400	5 488
28 5001649300		020 11/30/2021	1 Years	.00 0	Self Imposed Committe		Deposits - Bank	Banks	Other	Variable	Monthly	3.35	9 039	1 091 279	-22	1400	1 100 318
20 000 1040000	0 10/00/2	020 11/00/2021	1 Tours	.00 0	Och imposed Commun		Deposito - Durin	Danko	Outer	vanabic	money	0.00	5 665	1001210			1 100 010

Kwazulu-Natal: King Cetshwayo(DC28) - Investment Monitoring for 3rd Quarter ended 31 March 2021

Muni Investment Investment No Ref No	Start Date	Planned End Date	Investment Term Term Number Unit	Commission Commission Paid Recipient	Committed	Capital Guarantee Investment		Investment Institution	Type of Interest	Timing of Interest Payment	Interest Rate per Annum	Interest Accrued this Qrt	Balance at Begin of Qrt	Partial/Premature Withdrawal this Qrt	Investment Top Up this Qrt	Balance at End of Qrt
1 2079514600	11/19/20		3 Months	.00 0	Not Committed			ABSA	Fixed	Monthly	3.96	254 959	50 233 260			50 488 219
2 2079648493 03/788153844	2/18/20	21 4/19/2021	2 Months	0 00.	Not Committed	Y Deposits - Ba	nk Banks	ABSA	Fixed	Monthly	4.21	242 219	50 000 000			50 242 219
3 9/000179	1/1/20	2/23/2021	2 Months	0 00.	Not Committed	Y Deposits - Ba	nk Banks	NEDBANK	Variable	Monthly	3.55	103 096	20 204 246			20 307 342
4 06870911007	5 12/10/20	20 2/8/2021	2 Months	.00 0	Not Committed	Y Deposits - Ba	nk Banks	Standard Bank	Fixed	Monthly	4.25	221 232	50 128 082			50 349 314
5 06870911007	6 12/10/20	20 3/10/2021	3 Months	.00 0	Not Committed	Y Deposits - Ba	nk Banks	Standard Bank	Fixed	Monthly	4.35	202 603	25 065 548			25 268 151
										· · ·						
6 06870911007	7 1/19/20	21 2/18/2021	29 Days	.00 0	Not Committed	Y Deposits - Ba	nk Banks	Standard Bank	Fixed	Monthly	4.28	70 274	20 000 000			20 070 274
7 06870911007	8 1/19/20	21 4/19/2021	3 Months	.00 0	Not Committed	Y Deposits - Ba	nk Banks	Standard Bank	Fixed	Monthly	4.40	260 384	30 000 000			30 260 384
8 06870911007	9 1/19/20	21 5/19/2021	4 Months	.00 0	Not Committed	Y Deposits - Ba	nk Banks	Standard Bank	Fixed	Monthly	4.53	446 302	50 000 000			50 446 302
9 74867951376	9/18/20	20 1/15/2021	4 Months	.00 0	Not Committed	Y Deposits - Ba	nk Banks	FNB	Fixed	Monthly	4.07	78 055	50 585 411			50 663 466
10 74872765887	10/23/20	20 1/20/2021	3 Months	.00 0	Not Committed	Y Deposits - Ba	nk Banks	FNB	Fixed	Monthly	4.01	41 748	20 153 808			20 195 556
11 74876579713	11/19/20	20 3/19/2021	4 Months	.00 0	Not Committed	Y Deposits - Ba	nk Banks	FNB	Fixed	Monthly	4.11	606 929	70 338 934			70 945 863
12 74879333504	12/10/20	20 4/9/2021	4 Months	.00 0	Not Committed	Y Deposits - Ba	nk Banks	FNB	Fixed	Monthly	4.48	276 164	25 067 507			25 343 671

Kwazulu-Natal: KwaDukuza(KZN292) - Investment Monitoring for 3rd Quarter ended 31 March 2021

	Muni			Investment								Timing of	Interest	Interest	Balance	Partial/Premature	Investment	Balance
		Start	Planned	Term Term	Commission Commission		Capital			Investment	Type of	Interest	Rate	Accrued	at Begin	Withdrawal	Top Up	at End
	No Ref No		End Date	Number Unit	Paid Recipient	Committed	Guarantee Inv	estment Type	Investment Group	Institution	Interest	Payment	per Annum	this Qrt	of Qrt	this Qrt	this Qrt	of Qrt
	1 ABSA 660072	1/1/2021	6/30/2021	6 Months	.00 0	Not Committed	N Dec	posits - Bank	Banks	ABSA	Variable	Monthly	3.25	537 111	66 855 693			67 392 804
	2 ABSA 660082	1/1/2021	6/30/2021	6 Months	.00 0	Not Committed	N Dep	posits - Bank	Banks	ABSA	Variable	Monthly	3.40	944 762	112 387 781			113 332 543
	ABSA ELEC											-						
	3 ACC	1/1/2021		6 Months	.00 0	Self Imposed Committe			Banks	ABSA	Variable	Monthly	2.95	18 4 18	2 536 915			2 555 333
	4 FNB 660040	1/1/2021		6 Months	.00 0	Self Imposed Committe		posits - Bank	Banks	FNB	Variable	Monthly	1.90	3 098	653 004			656 102
	5 FNB 660041		6/30/2021	6 Months	.00 0	Self Imposed Committe	ed N Dep	posits - Bank	Banks	FNB	Variable	Monthly	1.90	1 546	325 811			327 357
	6 FNB 660055	1/1/2021	6/30/2021	6 Months	.00 0	Not Committed	N Dep	posits - Bank	Banks	FNB	Variable	Monthly	1.90	82 896	17 281 976			17 364 872
	STDBANK																	
	7 SALCLEAR STDBANK	1/1/2021	6/30/2021	6 Months	.00 0	Not Committed	N Dep	posits - Bank	Banks	Standard Bank	Variable	Monthly	4.00	406 636	41 093 678			41 500 314
	8 FIXED COST	1/1/2021	6/30/2021	6 Months	.00 0	Not Committed	N Dec	posits - Bank	Banks	Standard Bank	Variable	Monthly	4.00	476 746	48 178 903			48 655 649
	NEDBANK											,						
	9 TREAS166	1/1/2021	6/30/2021	6 Months	.00 0	Not Committed	N Dep	posits - Bank	Banks	NEDBANK	Variable	Monthly	3.25	77 614	9 659 313			9 736 927
	NEDBANK																	
	10 BOXERS C	1/1/2021	5/27/2021	5 Months	.00 0	Not Committed	N Dep	posits - Bank	Banks	NEDBANK	Variable	Monthly	4.07		23 000 000			23 000 000
	INVESTEC 11 ESKOM INV	4/4/0004	6/30/2021	6 Months	.00 0	Not Committed	N Dec		Danka	Other	Variable	Manakhi .	4.00	411 533	40 570 437			40 981 970
	ABSA	1/1/2021	6/30/2021	6 Montris	1 00.	Not Committed	N Dep	posits - Bank	Banks	Other	variable	Monthly	4.00	411 533	40 5/0 43/			40 961 970
	CLEARING																	
	12 ACC	1/1/2021	6/30/2021	6 Months	.00 0	Not Committed	N Dep	posits - Bank	Banks	ABSA	Variable	Monthly	3.10	1 786 812	196 485 466	-354 000 000	351 133 986	195 406 264
	13 ABSA 660074	1/1/2021	6/30/2021	6 Months	.00 0	Self Imposed Committe	d N Dep	posits - Bank	Banks	ABSA	Variable	Monthly	2.95	29 186	4 007 822			4 037 008
	14 ABSA 660075	1/1/2021	6/30/2021	6 Months	.00 0	Self Imposed Committe	d N Dep	posits - Bank	Banks	ABSA	Variable	Monthly	2.95	1 912	273 159			275 071
	15 ABSA 660076	1/1/2021	6/30/2021	6 Months	.00 0	Self Imposed Committe	d N Dep	posits - Bank	Banks	ABSA	Variable	Monthly	2.95	5 691	791 441			797 132
	16 ABSA 660077	1/1/2021	6/30/2021	6 Months	.00 0	Self Imposed Committe	d N Dep	posits - Bank	Banks	ABSA	Variable	Monthly	2.95	1 651	237 437			239 088
	17 ABSA 660078	1/1/2021	6/30/2021	6 Months	.00 0	Self Imposed Committe	d N Dep	posits - Bank	Banks	ABSA	Variable	Monthly	2.95	6 325	878 467			884 792
	KDM DEV																	
	18 CONT 2	1/1/2021	6/23/2021	6 Months	.00 0	Not Committed	N Dep	posits - Bank	Banks	ABSA	Fixed	Annually	6.51		27 038 524			27 038 524
	NEDBNK 19 000162	4/4/0004	11/26/2021	11 Months	.00 0	Self Imposed Committe		posits - Bank	Banks	NEDBANK	Fixed	Annually	4.26	19	25 076 478			25 076 497
	INVESTEC	1/1/2021	11/20/2021	11 Months	.00.1	Sell Imposed Committe	id in Dep	posits - bank	Danks	NEUDANK	Fixed	Annually	4.20	19	25 0/6 4/8			25 0/6 49/
	20 DEV CONT	1/1/2021	3/4/2021	3 Months	.00 0	Self Imposed Committe	d N Dep	posits - Bank	Banks	Other	Fixed	Annually	7.34	2 208 033	30 000 000	-32 208 033		
	ABSA																	
	21 DEVCONT 3	3/5/2021		1 Years	.00 0	Self Imposed Committe	d N Dep	posits - Bank	Banks	ABSA	Variable	Monthly	4.93				32 000 000	32 000 000
	22 ABSA 660073	1/1/2021	6/30/2021	6 Months	.00 0	Self Imposed Committe	d N Dep	posits - Bank	Banks	ABSA	Variable	Monthly	2.95	21 874	3 010 892			3 032 766
	NEDBANK																	
	23 BBM SETTLE ABSA DEV	1/1/2021	11/27/2021	11 Months	.00 0	Not Committed	N Dep	posits - Bank	Banks	NEDBANK	Fixed	Annually	4.26		26 734 095			26 734 095
	24 CONT	1/1/2021	6/30/2021	6 Months	.00 0	Self Imposed Committe	d N Der	posits - Bank	Banks	ABSA	Variable	Monthly	3.05	104 167	13 827 049			13 931 216
	25 ABSA 660080	1/1/2021		6 Months	.00 0	Self Imposed Committe			Banks	ABSA	Variable	Monthly	3.05	95 624	12 693 910			12 789 534
	26 ABSA 660081		6/30/2021	6 Months	.00 0	Self Imposed Committe			Banks	ABSA	Variable	Monthly	2.95	45 066	6 191 479			6 236 545
	STD BALLITO	./ 1/2021	0/00/2021	o montris		oon imposed commute	o n Del	pouro - oulik	Cramo -	- Louis	vandbie	monutary.	2.55	-5 000	0.014/8			0 230 343
	27 JUNC	1/1/2021	11/18/2021	11 Months	.00 0	Self Imposed Committe	d N Dep	posits - Bank	Banks	Standard Bank	Fixed	Annually	4.13		14 539 872			14 539 872
	ABSA KDM																	
	28 BALL JUN	1/1/2021	6/30/2021	6 Months	.00 0	Self Imposed Committe	d N Dep	posits - Bank	Banks	ABSA	Variable	Monthly	2.95	43 449	5 969 715			6 013 164
F	aures																	

Kwazulu-Natal: Mandeni(KZN291) - Investment Monitoring for 3rd Quarter ended 31 March 2021

Muni Investment Investment No Ref No	Start Date	Planned End Date	Investment Term Term Number Unit	Commission Commission Paid Recipient	Committed	Capital Guarantee Investment Type	Investment Group	Investment Institution	Type of Interest	Timing of Interest Payment	Interest Rate per Annum	Interest Accrued this Qrt	Balance at Begin of Qrt	Partial/Premature Withdrawal this Qrt	Investment Top Up this Qrt	Balance at End of Qrt
1 68637527 23581136/999	7/14/199	8 6/30/2021	23 Years	.00 0	Legally Committee	I Y Deposits - Bank	Banks	Standard Bank	Fixed	Monthly	3.40	13 786	1 689 782			1 703 568
23581136/999	5/7/200	9 6/30/2021	11 Years	.00 0	Legally Committee	Y Deposits - Bank	Banks	NEDBANK	Variable	Monthly	3.50	18 481	1 858 195			1 876 676
3 68637527005		0 6/30/2021	12 Months	.00 0	Legally Committee	Y Deposits - Bank	Banks	Standard Bank	Fixed	Monthly	6.70		95 000 000	-30 000 000		65 000 000
03/788115545 4 0/000010	7/1/202	0 6/30/2021	12 Months	.00 0	Legally Committee	I Y Deposits - Bank	Banks	NEDBANK	Variable	Monthly	7.70		30 000 000		30 000 000	60 000 000

Kwazulu-Natal: Maphumulo(KZN294) - Investment Monitoring for 3rd Quarter ended 31 March 2021

Muni Investment Investment No Ref No	Start Date	Planned End Date	Investment Term Term Number Unit	Commission Commission Paid Recipient	Committed	Capital Guarante	e Investment Type	Investment Group	Investment Institution	Type of Interest	Timing of Interest Payment	Interest Rate per Annum	Interest Accrued this Qrt	Balance at Begin of Qrt	Partial/Premature Withdrawal this Qrt	Investment Top Up this Qrt	Balance at End of Qrt
1 9159847532	7/1/201	9 6/30/2020	12 Months	.00 0	Not Committed	Y	Deposits - Bank	Banks	FNB	Variable	Monthly	4.40	600	93 900			94 500
2 71044342667	7/1/201	9 6/30/2020	12 Months	.00 0	Not Committed	Y	Deposits - Bank	Banks	FNB	Variable	Semi-annually	5.37		520 398			520 398
3 74105603986	7/1/201	9 6/30/2020	12 Months	.00 0	Not Committed	Y	Deposits - Bank	Banks	FNB	Variable	Quarterly	4.35	27 903	2 707 211			2 735 114
4 36988979	7/1/201	9 6/30/2020	12 Months	.00 0	Not Committed	Y	Deposits - Bank	Banks	Standard Bank	Variable	Monthly	4.35	7 012	1 322 948			1 329 960
5 62346755301	7/1/201	9 6/30/2020	12 Months	00.	Not Committed	Y	Deposits - Bank	Banks	FNB	Variable	Monthly	6.50	134	26 988			27 122
6 30955491999	7 7/1/201	9 6/30/2020	12 Months	.00 0	Not Committed	Y	Deposits - Bank	Banks	NEDBANK	Variable	Monthly	6.50	385	77 960			78 345
7 30955491998	1 7/1/201	9 6/30/2020	12 Months	.00 0	Not Committed	Y	Deposits - Bank	Banks	NEDBANK	Variable	Monthly	5.55	2 842	1 002 153			1 004 995
8 9293238154	7/1/201	9 6/30/2020	12 Months	.00 0	Not Committed	Y	Deposits - Bank	Banks	ABSA	Variable	Monthly	6.33	32 384	6 560 594			6 592 978
9 62575688513	7/1/201	9 6/30/2020	12 Months	.00 0	Not Committed	Y	Deposits - Bank	Banks	FNB	Variable	Monthly	4.35					
10 39801217999	6 7/1/201	9 6/30/2020	12 Months	.00 0	Not Committed	Y	Deposits - Bank	Banks	NEDBANK	Variable	Monthly	7.00	1 736	628 889			630 625

Kwazulu-Natal: iLembe(DC29) - Investment Monitoring for 3rd Quarter ended 31 March 2021

	Muni			Investment							Timing of	Interest	Interest	Balance	Partial/Premature	Investment	Balance
	nvestment Investment	Start	Planned	Term Term	Commission Commission		apital		Investment	Type of	Interest	Rate	Accrued	at Begin	Withdrawal	Top Up	at End
	No Ref No	Date	End Date	Number Unit	Paid Recipient	Committed Gu	uarantee Investment Type	Investment Group	Institution	Interest	Payment	per Annum	this Qrt	of Qrt	this Qrt	this Qrt	of Qrt
	1 62796879206	7/1/201	7 6/30/2021	4 Years	.00 1	Legally Committed N	Deposits - Bank	Banks	FNB	Variable	Monthly	6.35	10 033	2 247 253	-1 000 000		1 257 286
	2 9114541258	7/1/201	5 6/30/2021	6 Years	.00 1	Legally Committed N	Deposits - Bank	Banks	ABSA	Variable	Monthly	6.08		506			506
	3 62129309937	7/1/201	8 6/30/2021	3 Years	.00 1	Legally Committed N	Deposits - Bank	Banks	FNB	Variable	Monthly	6.35	80 667	14 876 776	-2 031 205		12 926 238
	4 61085067093	7/1/201	8 6/30/2021	3 Years	.00 0	Legally Committed N	Deposits - Bank	Banks	FNB	Variable	Monthly	6.35	354 352	77 737 554	-43 122 735	28 896 000	63 865 171
	5 62313562309	7/1/201	8 6/30/2021	3 Years	.00 0	Legally Committed N	Deposits - Bank	Banks	FNB	Variable	Monthly	6.35	162 536	22 456 621	-6 337 309	15 000 000	31 281 848
	6 62758088746	7/1/201	8 6/30/2021	3 Years	.00 0	Legally Committed N	Deposits - Bank	Banks	FNB	Variable	Monthly	6.35	20 975	3 868 279			3 889 254
	7 62773446929	7/1/201	8 6/30/2021	3 Years	.00 0	Legally Committed N	Deposits - Bank	Banks	FNB	Variable	Monthly	6.35	9 772	1 243 394		687 000	1 940 166
	8 62773447729	7/1/201	8 6/30/2021	3 Years	.00 0	Legally Committed N	Deposits - Bank	Banks	FNB	Variable	Monthly	6.35	11 098	1 357 971	-1 528 678	1 423 000	1 263 391
	9 62773449965	7/1/201	8 6/30/2021	3 Years	.00 0	Legally Committed N	Deposits - Bank	Banks	FNB	Variable	Monthly	6.35	40 499	7 528 124	-583 478		6 985 145
	10 62773448462	7/1/201	8 6/30/2021	3 Years	.00 0	Legally Committed N	Deposits - Bank	Banks	FNB	Variable	Monthly	6.35	6 392	1 178 829			1 185 221
	11 62773451366	7/1/201	8 6/30/2021	3 Years	.00 1	Legally Committed N	Deposits - Bank	Banks	FNB	Variable	Monthly	6.35	423 967	84 689 322	-39 220 000	57 000 000	102 893 289
	12 62828232520	7/1/201	8 6/30/2021	3 Years	.00 0	Legally Committed N	Deposits - Bank	Banks	FNB	Variable	Monthly	6.35	161 573	69 991 608	-66 200 000	38 416 435	42 369 616
	458544396 -																
	13 005	11/1/201	9 6/30/2021	2 Years	.00 0	Legally Committed N	Deposits - Bank	Banks	Standard Bank	Variable	Monthly	6.35					
	458544396 -																
	14 006	11/1/201	9 6/30/2021	2 Years	.00 0	Legally Committed N	Deposits - Bank	Banks	Standard Bank	Variable	Monthly	6.35					
	458544396 -																
	15 007	11/1/201	9 6/30/2021	2 Years	.00 0	Legally Committed N	Deposits - Bank	Banks	Standard Bank	Variable	Monthly	6.35					
F	gures																

Kwazulu-Natal: Dr Nkosazana Dlamini Zuma(KZN436) - Investment Monitoring for 3rd Quarter ended 31 March 2021

Muni			Investment							Timing of	Interest	Interest	Balance	Partial/Premature	Investment	Balance
		Planned End Date	Term Term Number Unit	Commission Commission Paid Recipient		Capital Guarantee Investment Type	Investment Group	Investment Institution	Type of Interest	Interest Payment	Rate per Annum	Accrued this Ort	at Begin of Qrt	Withdrawal this Ort	Top Up this Qrt	at End of Qrt
1 74165605518	9/22/2020		1 Months	.00 [Not Committed		Banks	FNB	Fixed	Monthly	5.50	13 293	869 931	una Qit	uno cent	883 224
2 62008452071	9/11/2020		7 Days	.00 0	Not Committed		Banks	FNB	Fixed	Monthly	6.60	48 705	2 535 161	-1 000 000		1 583 866
3 62544294987		10/30/2020	1 Months	.00 0	Not Committed		Banks	FNB	Fixed	Monthly	6.25	112 015	5 079 219	-167	264 675	5 455 742
4 62544297436	9/30/2020	10/30/2020	1 Months	.00 0	Not Committed	Y Deposits - Bank	Banks	FNB	Fixed	Monthly	5.50	106 273	5 318 223	-264 841		5 159 655
5 62550105011	9/30/2020	10/30/2020	1 Months	.00 [Not Committed	Y Deposits - Bank	Banks	FNB	Fixed	Monthly	5.50	2 313	110 226	-167		112 372
6 62235619197	9/30/2020	10/30/2020	1 Months	.00 0	Not Committed	Y Deposits - Bank	Banks	FNB	Fixed	Monthly	5.50	365 988	22 757 234	-29 900 000	42 535 000	35 758 222
03/788109863										,						
7 5/000022	9/21/2020	11/22/2020	2 Months	.00 0	Not Committed Y	Y Deposits - Bank	Banks	NEDBANK	Fixed	Monthly	6.00	61 627	13 799 731	-13 861 358		
03/788109863									-							
8 5/000023 03/788109863	9/21/2020	11/22/2020	2 Months	.00 0	Not Committed Y	Y Deposits - Bank	Banks	NEDBANK	Fixed	Monthly	6.00	61 022	13 664 218	-13 725 240		
9 5/000018	9/21/2020	11/22/2020	2 Months	.00 0	Not Committed	Y Deposits - Bank	Banks	NEDBANK	Fixed	Monthly	6.00	232 213	8 481 508	-69 198 208	60 484 487	
1100540834-	0/21/2020	11/22/2020	2 months	.00 1	Hor Committee	Boposio - Dank	Danks	HEDD/HIT	1 Mod	monuny	0.00	202 210	0401000	-05 150 200	00 404 407	
10 500	9/9/2020	11/10/2020	2 Months	.00 0	Not Committed Y	Y Deposits - Bank	Other	Investec Bank	Fixed	Monthly	6.35	508 862	45 928 093	-46 436 955		
11 52070336	9/20/2020	10/21/2020	1 Months	.00 0	Not Committed Y	Y Deposits - Bank	Banks	Standard Bank	Fixed	Monthly	6.00		82 668	-1 807		80 861
12 62810887119	9/20/2020	10/21/2020	1 Months	.00 0	Not Committed Y	Y Deposits - Bank	Banks	FNB	Fixed	Monthly	6.00	3 148	272 192	-855		274 485
13 62810888935	9/20/2020	10/21/2020	1 Months	.00 0	Not Committed Y	Y Deposits - Bank	Banks	FNB	Fixed	Monthly	6.00	5 263	454 856	-855		459 264
14 74859954742	9/20/2020	10/21/2020	2 Months	.00 0	Not Committed h	Y Deposits - Bank	Banks	FNB	Fixed	Monthly	6.00	301 045		-9 000 000	20 000 000	11 301 045
15 74859955617	9/20/2020	10/21/2020	2 Months	.00 0	Not Committed Y	Y Deposits - Bank	Banks	FNB	Fixed	Monthly	6.00	832 944			30 000 000	30 832 944
03/788109863																
16 5/000025	9/1/2020	10/30/2020	1 Months	.00 0	Not Committed h	Y Deposits - Bank	Banks	NEDBANK	Fixed	Monthly	6.00	214 700		-27 752 010	27 537 310	
1100540834- 17 450	10/14/2020	12/30/2020	3 Months	.00 0	Not Committed	Y Deposits - Bank	Other	Investec Bank	Fixed	Monthly	3.35	163 613			10 000 000	10 163 613
18 478735995		12/31/2020	3 Months	.00 0	Not Committed		Banks	Standard Bank	Fixed	Monthly	3.95	426 742			30 000 000	30 426 742
03/788109863	10/10/2020	12/31/2020	5 Montais	.00 1	Not Committee	Deposits - Balik	Daliks	Stanuaru barik	r keu	Monuny	3.85	420 742			30 000 000	30 420 742
19 5/000028	10/14/2020	12/31/2020	3 Months	.00 0	Not Committed h	Y Deposits - Bank	Banks	NEDBANK	Fixed	Monthly	3.00	187 988		-30 187 988	30 000 000	
20 74880182643	12/18/2020	1/18/2021	1 Months	.00 0	Not Committed h	Y Deposits - Bank	Banks	FNB	Fixed	Monthly	3.90	551 645		-55 551 645	55 000 000	
03/788109863										-						
21 5/000032	3/15/2021	5/17/2021	2 Months	.00 0	Not Committed Y	Y Deposits - Bank	Banks	NEDBANK	Fixed	Monthly	4.10				30 441 004	30 441 004
03/788109863 22 5/000033	3/15/2021	5/17/2021	2 Months	.00 0	Not Committeed	Constant Deale	Dealer	NEDBANK	Fixed	Monthly	4.10				30 000 000	30 000 000
22 5/000033 Figures	3/15/2021	5/17/2021	∠ Months	U bu.	Not Committed Y	Y Deposits - Bank	Banks	NEUDANK	rixed	monuly	4.10				30 000 000	30 000 000

Kwazulu-Natal: Greater Kokstad(KZN433) - Investment Monitoring for 3rd Quarter ended 31 March 2021

Muni			Investment							Timing of	Interest	Interest	Balance	Partial/Premature	Investment
Investment Investment	Start	Planned	Term Term	Commission Commission		pital		Investment	Type of	Interest	Rate	Accrued	at Begin	Withdrawal	Top Up
No Ref No	Date	End Date	Number Unit	Paid Recipient		arantee Investment Type	Investment Group	Institution	Interest	Payment	per Annum	this Qrt	of Qrt	this Qrt	this Qrt
1 62191701476			1 Years	00.	Self Imposed Committed N	Deposits - Bank	Banks	FNB	Variable	Monthly	6.75	14 237	1 805 609		
2 62089372868	7/1/201		1 Years	00.	Self Imposed Committed N	Deposits - Bank	Banks	FNB	Variable	Monthly	6.75	77 674	18 053 961		-6 000 000
3 6229528947	7/1/201	9 6/30/2020	1 Years	00.	Self Imposed Committed N	Deposits - Bank	Banks	FNB	Variable	Monthly	6.75	9 556	2 263 149		
4 62089927663	7/1/201	9 6/30/2020	1 Years	00.	Self Imposed Committed N	Deposits - Bank	Banks	FNB	Variable	Monthly	6.75	1 964	1 249 103		
5 62068102682	7/1/201	9 6/30/2020	1 Years	00.	Self Imposed Committed N	Deposits - Bank	Banks	FNB	Variable	Monthly	6.75	173	23 837		
6 62103689230	7/1/201	9 6/30/2020	1 Years	00.	Self Imposed Committed N	Deposits - Bank	Banks	FNB	Variable	Monthly	6.75	7 696	975 957		
7 62190248221	7/1/201	9 6/30/2020	1 Years	00.	Self Imposed Committed N	Deposits - Bank	Banks	FNB	Variable	Monthly	6.75	23 216	2 924 976		
8 62300641611	7/1/201	9 6/30/2020	1 Years	.00 0	Self Imposed Committed N	Deposits - Bank	Banks	FNB	Variable	Monthly	6.75		2 237		
9 62049947825	7/1/201	9 6/30/2020	1 Years	00.	Self Imposed Committed N	Deposits - Bank	Banks	FNB	Fixed	Annually	6.76	49 588	4 886 701		
10 308644085	7/1/201	9 6/30/2020	1 Years	.00 0	Self Imposed Committed N	Deposits - Bank	Banks	Standard Bank	Fixed	Annually	7.58	1 424	107 003		
11 638515580	7/1/201	9 6/30/2020	1 Years	00.	Self Imposed Committed N	Deposits - Bank	Banks	Standard Bank	Fixed	Monthly	7.75	19 4 1 1	1 435 893		
12 638516196	7/1/201	9 6/30/2020	1 Years	.00 0	Self Imposed Committed N	Deposits - Bank	Banks	Standard Bank	Fixed	Annually	7.58	411 878	23 101 436		
13 037165013660	0 7/1/201	9 6/30/2020	1 Years	.00 0	Self Imposed Committed N	Deposits - Bank	Banks	NEDBANK	Variable	Monthly	8.35	18 549	2 221 143		
14 03716502229	5 7/1/201	9 6/30/2020	1 Years	.00 0	Self Imposed Committed N	Deposits - Bank	Banks	NEDBANK	Fixed	Annually	8.35				
14 037 10302225	5 7717201	0/30/2020	1 Teals	.001	Seir Imposed Committee 14	Deposits - Darik	Daliks	NEDDANK	FIXED	Annually	8.55				
15 03716501368	7 7/1/201	9 6/30/2020	1 Years	.00 0	Self Imposed Committed N	Deposits - Bank	Banks	NEDBANK	Variable	Monthly	8.35	1 198	87 288		
										,					
16 037165014276	6 7/1/201	9 6/30/2020	1 Years	.00 0	Self Imposed Committed N	Deposits - Bank	Banks	NEDBANK	Variable	Monthly	8.35	1 594	116 113		
17 037165021256			1 Years	.00 0	Self Imposed Committed N	Deposits - Bank	Banks	NEDBANK	Fixed	Annually	8.35	300 977	21 925 456		
18 2074836979	7/1/201		1 Years	.00 0	Self Imposed Committed N	Deposits - Bank	Banks	ABSA	Fixed	Monthly	6.50	482 466	22 462 133		
19 2075512256	7/1/201	9 6/30/2020	1 Years	.00 0	Self Imposed Committed N	Deposits - Bank	Banks	ABSA	Fixed	Annually	6.50				
20 62086690033	7 7/1/202	0 6/30/2021	12 Months	.00 NONE	Self Imposed Committed N	Deposits - Public Investment Commissioners	Dealer	FNB	Variable	Monthly	45.00	2 588			250 000
20 62086690033	/ ////202	0 6/30/2021	12 Months	.00 NONE	Sell imposed Committee N	Deposits - Public Investment Commissioners	Danks	FIND	variable	Monuniy	45.00	2 500			250 000

Kwazulu-Natal: Ubuhlebezwe(KZN434) - Investment Monitoring for 3rd Quarter ended 31 March 2021

	Muni			Investment							Timing of	Interest	Interest	Balance	Partial/Premature	Investment	Balance
	Investment Investment		Planned	Term Term	Commission Commission		Capital		Investment	Type of	Interest	Rate	Accrued	at Begin	Withdrawal	Top Up	at End
	No Ref No	Date	End Date	Number Unit	Paid Recipient	Committed	Guarantee Investment Type	Investment Group	Institution	Interest	Payment	per Annum	this Qrt	of Qrt	this Qrt	this Qrt	of Qrt
	1 9356939209	12/25/2020	4/25/2021	4 Months	.00 1	Not Committed	N Deposits - Bank	Banks	ABSA	Fixed	Monthly	4.60	691 847	78 233 913	-25 000 342		53 925 418
	2 62143895988	11/15/2020	4/15/2021	5 Months	.00 0	Not Committed	N Deposits - Bank	Banks	FNB	Fixed	Monthly	1.90	1 274	271 429			272 703
	3 62248166218	12/10/2020	6/10/2021	6 Months	.00 0	Not Committed	N Deposits - Bank	Banks	FNB	Fixed	Monthly	3.90	3 373	727 003			730 376
	4 74879892154	12/15/2020	4/15/2021	4 Months	.00 0	Not Committed	N Deposits - Bank	Banks	FNB	Fixed	Monthly	4.08	116 319	11 520 568			11 636 887
	5 74858332303	11/6/2020	5/6/2021	5 Months	.00 0	Not Committed	N Deposits - Bank	Banks	FNB	Fixed	Monthly	4.45	100 169	10 112 164			10 212 333
	6 7489589670 068730276-	3/30/2021	4/30/2021	1 Months	.00 0	Not Committed	N Deposits - Bank	Banks	FNB	Fixed	Monthly	4.30				16 000 000	16 000 000
	7 004 068730276-	12/14/2020	4/14/2021	4 Months	.00 0	Not Committed	N Deposits - Bank	Banks	Standard Bank	Fixed	Monthly	4.50	332 927	30 355 135			30 688 062
	8 001 068730276-	12/26/2020	6/25/2021	6 Months	.00 0	Not Committed	N Deposits - Bank	Banks	Standard Bank	Fixed	Monthly	1.45	405	127 487			127 892
	9 008 7883076763-	11/15/2020	4/15/2021	5 Months	.00 0	Not Committed	N Deposits - Bank	Banks	Standard Bank	Fixed	Monthly	3.90	78	15 911			15 989
	10 118	9/20/2020	2/20/2021	5 Months	00.	Not Committed	N Deposits - Bank	Banks	NEDBANK	Fixed	Monthly	3.20	3 374	1 188	-20 492 190	20 487 628	
	7883076763-	10/15/0000	2/15/2021	2 Months	.00 [Not Committed	N Describe Deals	Banks	NEDBANK	Fluid	Monthly	4.30	148 730	20 338 898	-20 487 628		
	11 148 7883076763-	12/15/2020	2/15/2021	2 Months	.00 1	Not Committed	N Deposits - Bank	Danks	NEUDANK	Fixed	Monuniy	4.30	146 730	20 336 696	-20 467 626		
	12 149 7883076763-	12/18/2020	2/18/2021	2 Months	.00 0	Not Committed	N Deposits - Bank	Banks	NEDBANK	Fixed	Monthly	4.30	85 451	11 500 000	-11 585 451		
	13 150 7883076763-	2/19/2021	4/19/2021	2 Months	.00 0	Not Committed	N Deposits - Bank	Banks	NEDBANK	Fixed	Monthly	4.11				20 492 190	20 492 190
	14 151 7883076763-	2/18/2021	2/19/2021	1 Days	.00 0	Not Committed	N Deposits - Bank	Banks	NEDBANK	Fixed	Monthly	3.00	952		-11 586 403	11 585 451	
	15 152 7883076763-	2/19/2021	2/23/2021	4 Days	.00 0	Not Committed	N Deposits - Bank	Banks	NEDBANK	Fixed	Monthly	4.11	5 219		-11 592 623	11 587 404	
	16 153	2/19/2021	4/19/2021	2 Months	00.	Not Committed	N Deposits - Bank	Banks	NEDBANK	Fixed	Monthly	4.11				11 586 404	11 586 404
	7883076763- 17 154	3/30/2021	6/30/2021	3 Months	.00 [Not Committed	N Deposits - Bank	Banks	NEDBANK	Fixed	Monthly	4.45				20 000 000	20 000 000
	18 62833993060	12/2/2020		4 Months	00.0	Not Committed			FNB			4.45	12 802	2 515 523	-2 500 080	20 000 000	20 000 000
	068730276-							Banks		Fixed	Monthly						20 245
	19 013 068730276-	12/15/2020		2 Months	.00 0	Not Committed		Banks	Standard Bank	Fixed	Monthly	4.50	61 915	9 000 000	-9 061 915		
	20 014 068730276-	12/17/2020	3/17/2021	3 Months	.00 0	Not Committed	N Deposits - Bank	Banks	Standard Bank	Fixed	Monthly	4.50	327 329	30 000 000	-30 327 329		
	21 015 068730276-	2/15/2021	4/15/2021	2 Months	.00 0	Not Committed	N Deposits - Bank	Banks	Standard Bank	Fixed	Monthly	4.50				9 061 915	9 061 915
	22 016	3/31/2021	5/31/2021	2 Months	.00 0	Not Committed	N Deposits - Bank	Banks	Standard Bank	Fixed	Monthly	4.50				20 000 000	20 000 000
1	figures																

Kwazulu-Natal: Umzimkhulu(KZN435) - Investment Monitoring for 3rd Quarter ended 31 March 2021

	Start Date	Planned End Date	investment Term Term Number Unit	Commission Commission Paid Recipient	Committed	Capital Guarante	a Investment Type	Investment Group	Investment Institution	Type of Interest	Timing of Interest Payment	Interest Rate per Annum	Interest Accrued this Qrt	Balance at Begin of Qrt	Partial/Premature Withdrawal this Qrt	Investment Top Up this Qrt	Balance at End of Qrt
1 621321732355	7/1/2020	6/30/2021	12 Months	.00 0	Not Committed	N	Deposits - Bank	Banks	FNB	Fixed	Monthly	5.00	251 696	178 960 797	-77 913 418	128 801 714	230 100 789
2 62123938055	7/1/2020	6/30/2021	12 Months	.00 0	Self Imposed Commit	tted N	Deposits - Bank	Banks	FNB	Fixed	Monthly	5.00	19 255	14 575 952	-8 434 424	17 568 000	23 728 783
3 62174363508	7/1/2020	6/30/2021	12 Months	.00 I	Self Imposed Commit	tted N	Deposits - Bank	Banks	FNB	Fixed	Monthly	5.00	562	1 760 048			1 760 610
4 62814621901	7/1/2020	6/30/2021	12 Months	.00 0	Self Imposed Commit	tted N	Deposits - Bank	Banks	FNB	Fixed	Monthly	5.00	18 145	11 244 277			11 262 422
5 62174358525	7/1/2020	6/30/2021	12 Months	.00 [Self Imposed Commit	tted N	Deposits - Bank	Banks	FNB	Fixed	Monthly	5.00	4 905	3 140 818			3 145 723
037165022759 6 /000005 037165022759	9/2/2019		2 Years	.00 1	Self Imposed Commit	tted N	Deposits - Bank	Banks	NEDBANK	Fixed	Monthly	.00	559 859	44 208 229			44 768 088
7 /000006	2/26/2020	2/18/2021	12 Months	.00 0	Self Imposed Commit	tted N	Deposits - Bank	Banks	NEDBANK	Fixed	Monthly	.00	316 455	32 012 770			32 329 225

Limpopo: Greater Letaba(LIM332) - Investment Monitoring for 3rd Quarter ended 31 March 2021

Mur Investment Inve No Ref	stment \$		I Planned End Date	Investment Term Term Number Unit	Commission Commission Paid Recipient	Committed	Capital Guarantee Investment Type	Investment Group	Investment Institution	Type of Interest	Timing of Interest Payment	Interest Rate per Annum	Interest Accrued this Qrt	Balance at Begin of Qrt	Partial/Premature Withdrawal this Qrt	Investment Top Up this Qrt
1 748	58887176	7/10/202	0 6/30/2021	12 Months	.00 0	Legally Committe	d N Deposits - Bank	Banks	FNB	Variable	Monthly	4.12		10 160 733	-5 000 000	
2 748	58887374	7/10/202	0 6/30/2021	12 Months	.00 0	Legally Committe	d N Deposits - Bank	Banks	FNB	Variable	Monthly	3.65				
3 108	356132	7/1/201	0 11/30/2020	10 Years	00.	Legally Committe	d N Deposits - Bank	Insurance Companies and Private Pension Funds	Old Mutual	Variable	Monthly	.00		111 319		
4 20-5	202-3167	7/1/201	0 6/30/2020	10 Years	.00 0	Legally Committe	d N Deposits - Bank	Banks	ABSA	Variable	Monthly	.00		120 418		



Limpopo: Greater Tzaneen(LIM333) - Investment Monitoring for 3rd Quarter ended 31 March 2021

Muni nvestment Investment No Ref No		Planned End Date	Investment Term Term Number Unit	Commission Commission Paid Recipient	Committed	Capital Guarante	e Investment Type	Investment Group	Investment Institution	Type of Interest	Timing of Interest Payment	Interest Rate per Annum	Interest Accrued this Qrt	Balance at Begin of Qrt	Partial/Premature Withdrawal this Qrt	Investment Top Up this Qrt
1 2	7/30/2020	6/30/2021	11 Months	.00 0	Legally Committed	Y	Securities - National Government	Banks	NEDBANK	Fixed	Monthly	3.25		20 165 616		
2 4	7/30/2020	6/30/2021	11 Months	.00 0	Legally Committed	Y	Securities - National Government	Banks	Standard Bank	Fixed	Monthly	3.35		20 170 712		
3 5	7/30/2020	6/30/2021	11 Months	.00 0	Legally Committed	Y	Securities - National Government	Banks	FNB	Fixed	Monthly	3.15		16 041 425		
4 6	7/1/2020	6/30/2021	12 Months	.00 0	Self Imposed Committee	Y	Listed Corporate Bonds	Banks	ABSA	Fixed	Annually	6.00		21 113 398		



Limpopo: Mopani(DC33) - Investment Monitoring for 3rd Quarter ended 31 March 2021

Muni Investment Investment No Ref No	Start Date	Planned End Date	Investment Term Term Number Unit	Commission Commission Paid Recipient	Committed	Capital Guarantee Inves	stment Type	Investment Group	Investment Institution	Type of Interest	Timing of Interest Payment	Interest Rate per Annum	Interest Accrued this Qrt	Balance at Begin of Qrt	Partial/Premature Withdrawal this Qrt	Investment Top Up this Qrt	Balance at End of Qrt
1 4089370832	7/1/20	19 6/30/2020	1 Years	.00 0	Self Imposed Committ	ed Y Depo	sits - Bank	Banks	ABSA	Variable	Monthly	7.00	37	1 936	-1 481		492
2 4080911671	7/1/20	19 6/30/2020	1 Years	.00 0	Self Imposed Committ	ed Y Depo	sits - Bank	Banks	ABSA	Fixed	Monthly	7.00					
3 4080911613	7/1/20	19 6/30/2020	1 Years	.00 0	Self Imposed Committ	ed Y Depo	sits - Bank	Banks	ABSA	Fixed	Monthly	6.00					
4 2078935081	12/23/20	19 1/23/2020	1 Months	.00 0	Self Imposed Committ	ed N Depo	sits - Bank	Banks	ABSA	Fixed	Monthly	.06					
5 62858453568	3 7/7/20	20 7/7/2024	4 Years	.00 0	Not Committed	N Depo	sits - Bank	Banks	FNB	Variable	Monthly	.00	914 411		-210 500 000	394 000 000	184 414 411
6 93-5597-9404	1/23/20	20 6/30/2020	5 Months	.00 0	Self Imposed Committ	ed N Depo	sits - Bank	Banks	ABSA	Variable	Monthly	.00	1 520 571	104 055 373	-105 575 730		214
7 62858452205	5 7/7/20	20 7/30/2024	4 Years	.00 0	Not Committed	N Depo	sits - Bank	Banks	FNB	Variable	Monthly	.00	904 950		-239 000 000	320 000 000	81 904 950

Limpopo: Musina(LIM341) - Investment Monitoring for 3rd Quarter ended 31 March 2021

Muni			Investment							Timing of	Interest	Interest	Balance	Partial/Premature	Investment	Balance
Investment Investment				Commission Commission		Capital		Investment		Interest	Rate	Accrued	at Begin	Withdrawal	Top Up	at End
No Ref No	Date	End Date	Number Unit	Paid Recipient	Committed	Guarantee Investment Type	Investment Group	Institution	Interest	Payment	per Annum	this Qrt	of Qrt	this Qrt	this Qrt	of Qrt
1 2069887974	1/1/2	019 12/30/2020	2 Years	.00 0	Self Imposed Committed	N Deposits - Bank	Banks	ABSA	Fixed	Monthly	5.70		10 730 933			10 730 933
Figures																

Limpopo: Thulamela(LIM343) - Investment Monitoring for 3rd Quarter ended 31 March 2021

Muni			Investment								Timing of	Interest	Interest	Balance	Partial/Premature	Investment	Balance
Investment Investment	Start	Planned	Term Term	Commission Commission		Capital			Investment	Type of	Interest	Rate	Accrued	at Begin	Withdrawal	Top Up	at End
No Ref No	Date	End Date	Number Unit	Paid Recipient	Committed	Guarant	ee Investment Type	Investment Group	Institution	Interest	Payment	per Annum	this Qrt	of Qrt	this Qrt	this Qrt	of Qrt
1 038589788	9/11/202	0 3/11/2021	6 Months	.00 [Not Committed	N	Deposits - Bank	Banks	Standard Bank	Fixed	Monthly	4.03	532 624	70 864 548	-71 397 171		1
2 2079408316	9/11/202	0 3/10/2021	6 Months	.00 [Not Committed	N	Deposits - Bank	Banks	ABSA	Fixed	Monthly	3.88	361 425	50 595 288	-50 956 712		1
3 74866907198	9/11/202	0 3/10/2021	6 Months	.00 [Not Committed	N	Deposits - Bank	Banks	FNB	Fixed	Monthly	4.04	610 981	80 991 737	-81 602 718		
4 74892927706	3/25/202	1 6/25/2021	3 Months	.00 I	Not Committed	N	Deposits - Bank	Banks	FNB	Fixed	Monthly	4.27	69 473			90 000 000	90 069 473
5 2079714662	3/25/202	1 6/25/2021	3 Months	.00 [Not Committed	N	Deposits - Bank	Banks	ABSA	Fixed	Monthly	4.44	85 151			100 000 000	100 085 151
6 03788110485	6 3/25/202	1 6/24/2021	3 Months	.00 0	Not Committed	N	Deposits - Bank	Banks	NEDBANK	Fixed	Monthly	4.53	95 564			110 000 000	110 095 564

Limpopo: Blouberg(LIM351) - Investment Monitoring for 3rd Quarter ended 31 March 2021

Muni			Investment								Timing of	Interest	Interest	Balance	Partial/Premature	Investment	Balance
nvestment Investment	Start	Planned	Term Term	Commission Commission		Capital			Investment	Type of	Interest	Rate	Accrued	at Begin	Withdrawal	Top Up	at End
No Ref No	Date	End Date	Number Unit	Paid Recipient	Committed	Guarante	e Investment Type	Investment Group	Institution	Interest	Payment	per Annum	this Qrt	of Qrt	this Qrt	this Qrt	of Qrt
10	7/1/20	020 6/30/2021	12 Months	.00 FNB	Not Committed	N	Deposits - Bank	Banks	FNB	Fixed	Monthly	.00					

Limpopo: Lepelle-Nkumpi(LIM355) - Investment Monitoring for 3rd Quarter ended 31 March 2021

Muni Investment Investment No Ref No		Planned End Date	Investment Term Term Number Unit	Commission Commission Paid Recipient		apital uarantee Investment Type	Investment Group	Investment Institution	Type of Interest	Timing of Interest Payment	Interest Rate per Annum	Interest Accrued this Qrt	Balance at Begin of Qrt	Partial/Premature Withdrawal this Qrt	Investment Top Up this Qrt	Balance at End of Qrt
1 38606003001	1/1/20	21 3/31/2021	1 Months	.00 No	Legally Committed Y	Deposits - Bank	Banks	Standard Bank	Variable	Monthly	3.50	257 300	51 675 096			51 932 396
2 2079148752	1/1/20	21 2/28/2021	1 Months	.00 No	Legally Committed Y	Deposits - Bank	Banks	ABSA	Variable	Monthly	4.07	357 497	50 889 817			51 247 314
3 03788115927	B 1/1/20	21 2/28/2021	1 Months	.00 No	Legally Committed Y	Deposits - Bank	Banks	NEDBANK	Variable	Monthly	4.28	375 178	51 665 660			52 040 838

Limpopo: Molemole(LIM353) - Investment Monitoring for 3rd Quarter ended 31 March 2021

Muni			Investment							Timing of	Interest	Interest	Balance	Partial/Premature	Investment	Balance
Investment Investment	Start	Planned	Term Term	Commission Commission		Capital		Investment	Type of	Interest	Rate	Accrued	at Begin	Withdrawal	Top Up	at End
No Ref No	Date	End Date	Number Unit	Paid Recipient	Committed	Guarantee Investment Type	Investment Group	Institution	Interest	Payment	per Annum	this Qrt	of Qrt	this Qrt	this Qrt	of Qrt
1 7411508977	7/1/2	020 6/30/2021	12 Months	.00 NEDBANK	Not Committed	Y Deposits - Bank	Banks	NEDBANK	Variable	Monthly	2.60	382 299	116 416 471	-70 000 000		46 798 770
Figures																

Finalised as at 2021/05/05

Limpopo: Capricorn(DC35) - Investment Monitoring for 3rd Quarter ended 31 March 2021

Muni		_	Investment						_	Timing of	Interest	Interest	Balance	Partial/Premature	Investment	Balance
Investment Investmen No Ref No	t Start Date	Planned End Date	Term Term Number Unit	Commission Commission Paid Recipient	Capital Committed Guaran	tee Investment Type	Investment Group	Investment Institution	Type of Interest	Interest Payment	Rate per Annum	Accrued this Qrt	at Begin of Qrt	Withdrawal this Qrt	Top Up this Qrt	at End of Qrt
1 CDM001		1 3/31/2021	1 Months	.00 0	Not Committed Y	Deposits - Bank	Banks	FNB	Fixed	Monthly	2.15	21 778	306 090	-92 006 090	92 178 786	500 564
2 CDM002	11/29/201		2 Months	.00 0	Not Committed Y	Deposits - Bank	Banks	NEDBANK	Fixed	Monthly	7.48	21770	1	-52 000 050	52 110 100	1
3 CDM003	12/3/201		3 Months	.00 0	Not Committed Y	Deposits - Bank	Banks	NEDBANK	Fixed	Monthly	7.58					
4 CDM004	12/17/201		1 Months	.00 0	Not Committed Y	Deposits - Bank	Banks	NEDBANK	Fixed	Monthly	7.35					
5 CDM005	12/3/201	9 2/2/2020	2 Months	.00 0	Not Committed Y	Deposits - Bank	Banks	Standard Bank	Fixed	Monthly	6.78					
6 CDM006	12/13/201	9 1/13/2020	1 Months	.00 0	Not Committed Y	Deposits - Bank	Banks	Standard Bank	Fixed	Monthly	7.13		1			1
7 CDM007	12/20/201	9 1/9/2020	21 Days	.00 0	Not Committed Y	Deposits - Bank	Banks	Standard Bank	Fixed	Monthly	6.68					
8 CDM008	4/24/202		7 Days	.00 0	Not Committed Y	Deposits - Bank	Banks	NEDBANK	Fixed	Monthly	4.00					
9 CDM009	1/7/202		1 Months	.00 0	Not Committed Y	Deposits - Bank	Banks	Standard Bank	Fixed	Monthly	7.08					
10 CDM010	7/31/202		25 Days	.00 0	Not Committed Y	Deposits - Bank	Banks	Standard Bank	Variable	Annually	3.50		-1			-1
11 CDM011	1/20/202		1 Months	00.	Not Committed Y	Deposits - Bank	Banks	NEDBANK	Fixed	Monthly	7.07					
12 CDM012	5/12/202		21 Days	.00 0	Not Committed Y	Deposits - Bank	Banks	Standard Bank	Fixed	Monthly	4.45		1			1
13 CDM013	1/31/202		8 Days	00.	Not Committee Y	Deposits - Bank	Banks	Standard Bank	Fixed	Monthly	6.68 6.78					
14 CDM014 15 CDM015	2/3/202 7/20/202		21 Days	00. 00.	Not Committed Y Not Committed Y	Deposits - Bank Deposits - Bank	Banks Banks	Standard Bank FNB	Fixed Fixed	Monthly	4.20					
16 CDM015	3/26/202		14 Days 1 Months	00.0	Not Committed Y	Deposits - Bank	Banks	Standard Bank	Fixed	Annually Monthly	4.20					
17 CDM017		0 7/12/2020	2 Months	.00 0	Not Committed Y	Deposits - Bank	Banks	NEDBANK	Fixed	Annually	5.18					
18 CDM018	4/1/202		1 Months	.00 0	Not Committed Y	Deposits - Bank	Banks	FNB	Fixed	Annually	6.00					
19 CDM019	5/26/202		7 Days	00.0	Not Committed Y	Deposits - Bank	Banks	NEDBANK	Fixed	Annually	3.50					
20 CDM 020	5/15/202		7 Days	00.0	Not Committed Y	Deposits - Bank	Banks	FNB	Fixed	Annually	4.65		-1			-1
21 CDM021	6/12/202		14 Days	.00 0	Not Committed Y	Deposits - Bank	Banks	NEDBANK	Fixed	Monthly	4.16					
22 CDM 022	7/31/202	0 8/6/2020	7 Days	.00 0	Not Committed Y	Deposits - Bank	Banks	NEDBANK	Fixed	Annually	3.25		1			1
23 CDM 23	5/11/202	0 7/12/2020	2 Months	.00 0	Not Committed Y	Deposits - Bank	Banks	NEDBANK	Fixed	Annually	5.18					
24 CDM 24	2/9/202	1 4/11/2021	2 Months	.00 0	Not Committed Y	Deposits - Bank	Banks	ABSA	Fixed	Annually	4.28	1 288 757	121 460 374			122 749 131
25 CDM 25		0 10/25/2020	1 Months	.00 0	Not Committed Y	Deposits - Bank	Banks	ABSA	Fixed	Annually	4.08					
26 CDM 26	7/21/202		1 Months	.00 0	Not Committed Y	Deposits - Bank	Banks	NEDBANK	Fixed	Annually	4.55					
27 CDM 27	7/31/202		7 Days	.00 0	Not Committed Y	Deposits - Bank	Banks	FNB	Fixed	Annually	3.95					
28 CDM 28	7/7/202		2 Months	.00 0	Not Committed Y	Deposits - Bank	Banks	Standard Bank	Fixed	Annually	4.64					
29 CDM 29	7/13/202		1 Months	.00 0	Not Committed Y	Deposits - Bank	Banks	Standard Bank	Fixed	Annually	4.55					
30 CDM 30 31 CDM 31	8/4/202		21 Days	00.	Not Committed Y Not Committed Y	Deposits - Bank	Banks	FNB ABSA	Fixed Fixed	Annually	4.00 4.20	145 767	43 878 075	-44 021 678		0.464
32 CDM 32	3/1/202 10/30/202		1 Months 7 Days	.00 I .00 I	Not Committed Y	Deposits - Bank Deposits - Bank	Banks Banks	FNB	Fixed	Annually Annually	4.20	145 /0/	43 8/8 0/5	-44 021 678		2 164
33 CDM033	11/6/202		2 Months	.00 0	Not Committed Y	Deposits - Bank	Banks	FNB	Fixed	Annually	4.13	57 138	101 634 996	-101 692 134		
34 CDM034	9/25/202		4 Months	.00 0	Not Committed Y	Deposits - Bank	Banks	FNB	Fixed	Annually	4.10	179 381	66 815 218	-66 994 598		1
35 CDM035	9/23/202		7 Days	00.0	Not Committed Y	Deposits - Bank	Banks	FNB	Fixed	Annually	3.80		1			1
36 CDM036		0 11/12/2020	1 Months	00.	Not Committed Y	Deposits - Bank	Banks	Standard Bank	Fixed	Annually	3.90		2			2
37 CDM 37	12/11/202	0 12/21/2020	11 Days	.00 0	Not Committed Y	Deposits - Bank	Banks	Standard Bank	Fixed	Annually	3.50		1			1
38 CDM 038	12/4/202	0 12/10/2020	7 Days	.00 0	Not Committed Y	Deposits - Bank	Banks	FNB	Fixed	Annually	3.82					
39 CDM39	12/9/202	0 4/8/2021	4 Months	.00 0	Not Committed Y	Deposits - Bank	Banks	FNB	Fixed	Annually	4.50	1 381 438	124 853 034			126 234 472
40 CDM040	3/9/202		23 Days	.00 0	Not Committed Y	Deposits - Bank	Banks	Standard Bank	Fixed	Annually	4.35	1 016 663	124 841 266	-125 857 930		-1
43 CDM043	3/26/202		1 Months	.00 0	Not Committed Y	Deposits - Bank	Banks	NEDBANK	Fixed	Annually	4.25	799 685		-15 000 000	105 000 000	90 799 685
44 CDM044	3/26/202		22 Days	.00 0	Not Committed Y	Deposits - Bank	Banks	Standard Bank	Fixed	Annually	4.17	95 038		-22 000 000	41 874 543	19 969 581
45 CDM045	1/6/202		14 Days	.00 0	Not Committed Y	Deposits - Bank	Banks	Standard Bank	Fixed	Annually	4.22	165 296		-102 165 296	102 000 000	
46 CDM046 47 CDM047	3/5/202 2/12/202		7 Days	.00 I .00 I	Not Committed Y Not Committed Y	Deposits - Bank	Banks Banks	FNB FNB	Fixed	Annually	3.98 4.00	184 188		-51 184 188 -21 038 212	51 000 000 21 000 000	
47 CDM047 48 CDM048	2/12/202 2/26/202		14 Days 21 Days	00.0		Deposits - Bank			Fixed Fixed	Monthly	4.00	38 212 16 613		-21 038 212 -7 016 613	7 000 000	
48 CDM048 49 CDM049	2/26/202 2/22/202		21 Days 3 Days	00.0	Not Committed Y Not Committed Y	Deposits - Bank Deposits - Bank	Banks Banks	Standard Bank NEDBANK	Fixed	Annually Annually	4.12	2 671		-7 016 613 -15 002 671	15 000 000	
49 CDM049 50 CDM050	3/9/202		2 Months	.001	Not Committed Y	Deposits - Bank	Banks	ABSA	Fixed	Annually	4.31	271 589		-13 002 07 1	100 000 000	100 271 589
51 CDM051	3/18/202		3 Months	.00 0	Not Committed Y	Deposits - Bank	Banks	Standard Bank	Fixed	Annually	4.50	172 603			100 000 000	100 172 603
53 CDM053	3/23/202		9 Days	.00 0	Not Committed Y	Deposits - Bank	Banks	Standard Bank	Fixed	Annually	4.07	24 573		-15 000 000	20 000 000	5 024 573
54 CDM054	3/18/202	1 5/18/2021	2 Months	.00 0	Not Committed Y	Deposits - Bank	Banks	NEDBANK	Fixed	Annually	4.35	96 773			58 000 000	58 096 773
Figures										,						

Limpopo: Lephalale(LIM362) - Investment Monitoring for 3rd Quarter ended 31 March 2021

Muni Investment Investment No Ref No 1 15 2 16	Date 7/1/2020	Planned End Date	Investment Term Term Number Unit 12 Months 12 Months	Commission Commission Paid Recipient .00 II	Committed Legally Committee Legally Committee	d Y Deposits - Bank	Investment Group Banks Banks	Investment Institution Other Other	Type of Interest Variable Variable	Timing of Interest Payment Monthly Monthly	Interest Rate per Annum 5.00 5.00	Interest Accrued this Qrt 140 837 257 834	Balance at Begin of Qrt 86 792 383 41 826 292	Partial/Premature Withdrawal this Qrt	Investment Top Up this Qrt	Balance at End of Qrt 86 933 220 42 084 126
2 10 3 17 4 18	7/1/2020	0 6/30/2021 0 6/30/2021 0 6/30/2021	12 Months 12 Months	00. 00. 00.	Legally Committee Legally Committee	d Y Deposits - Bank	Banks Banks	Other Other	Variable Variable	Monthly Monthly	5.00	97 763	-15 052 6 800 453			-15 052 6 898 216
5 19 6 20	12/1/2020	0 12/31/2021 0 12/31/2021	1 Years 1 Years	00. 00.	Legally Committee Legally Committee	d Y Deposits - Bank	Banks Banks	FNB Other	Variable Variable	Monthly Monthly	6.60 3.00	150 896 370 814	20 000 000 40 000 000			20 150 896 40 370 814
7 21 8 22		0 12/31/2021 0 12/31/2021	1 Years 1 Years	00.00.00.00.00.00.00.00.00.00.00.00.00.	Legally Committee Legally Committee		Banks Banks	NEDBANK	Variable Variable	Monthly Monthly	4.20 4.10	200 395 185 360	20 000 000 20 000 000			20 200 395 20 185 360

Limpopo: Modimolle-Mookgopong(LIM368) - Investment Monitoring for 3rd Quarter ended 31 March 2021

Investment			Planned End Date	Investment Term Term Number Unit	Commission Commission Paid Recipient	Committed	Capital Guarantee Investment Type	Investment Group	Investment Institution	Type of Interest	Timing of Interest Payment	Interest Rate per Annum	Interest Accrued this Qrt	Balance at Begin of Qrt	Partial/Premature Withdrawal this Qrt	Investment Top Up this Qrt	Balance at End of Qrt
1	8835851009	7/1/2020	9/30/2020	3 Months	.00 0	Not Committed	N Deposits - Bank	Banks	Standard Bank	Variable	Monthly	3.50		620 776			620 776
2	059636391	7/1/2019	6/30/2020	1 Years	.00 1	Not Committed	N Deposits - Bank	Banks	ABSA	Variable	Monthly	5.10					
3	255026252	7/1/2019	6/30/2020	1 Years	.00 0	Not Committed	N Deposits - Bank	Banks	ABSA	Variable	Monthly	5.00					
4	286511602	7/1/2019	6/30/2020	1 Years	.00 0	Not Committed	N Deposits - Bank	Banks	ABSA	Variable	Monthly	3.95					
5	8835851007	7/1/2019	6/30/2020	1 Years	.00 0	Not Committed	N Deposits - Bank	Banks	Standard Bank	Variable	Monthly	5.25		44 203 396			44 203 396
6	881103124	7/1/2019	6/30/2020	1 Years	.00 0	Not Committed	N Deposits - Bank	Banks	NEDBANK	Variable	Monthly	5.05					
7	1057220470	7/1/2019	6/30/2020	1 Years	.00 0	Not Committed	N Deposits - Bank	Banks	FNB	Fixed	Monthly	7.10		900 000			900 000
8	2035962720	7/1/2019	6/30/2020	1 Years	.00 0	Not Committed	N Deposits - Bank	Banks	FNB	Variable	Monthly	2.80		714 050			714 050
9	2104425295	7/1/2019	6/30/2020	1 Years	.00 0	Not Committed	N Deposits - Bank	Banks	FNB	Variable	Monthly	.08					
10	2748157056	7/1/2019	6/30/2020	1 Years	.00 0	Not Committed	N Deposits - Bank	Banks	FNB	Variable	Monthly	5.10					
Figures																	

Limpopo: Mogalakwena(LIM367) - Investment Monitoring for 3rd Quarter ended 31 March 2021

Muni			Investment							Timing of	Interest	Interest	Balance	Partial/Premature	Investment	Balance
Investment Investment	Start	Planned	Term Term	Commission Commission		Capital		Investment	Type of	Interest	Rate	Accrued	at Begin	Withdrawal	Top Up	at End
No Ref No	Date	End Date	Number Unit	Paid Recipient	Committed	Guarantee Investment Type	Investment Group	Institution	Interest	Payment	per Annum	this Qrt	of Qrt	this Qrt	this Qrt	of Qrt
0 0	1/1/2	021 3/31/2021	3 Months	.00 1	Self Imposed Committed	Y Deposits - Bank	Other	1	Variable	Monthly	.00					
Elauroo																

Limpopo: Waterberg(DC36) - Investment Monitoring for 3rd Quarter ended 31 March 2021

In	Muni vestment Investment No Ref No	Start Date	Planned End Date	Investment Term Term Number Unit	Commission Commission Paid Recipient	Committed	Capital Guarantee Investment Ty	pe Investment Group	Investment Institution	Type of Interest	Timing of Interest Payment	Interest Rate per Annum	Interest Accrued this Qrt	Balance at Begin of Qrt	Partial/Premature Withdrawal this Qrt	Investment Top Up this Qrt	Balance at End of Qrt
	1 4089054729	6/23/2020	7/23/2020	30 Days	.00 0	Self Imposed Committee	d Y Deposits - Bani	Banks	ABSA	Fixed	Monthly	6.15		18 000 000			18 000 000
	2 74773060526	1/13/2020	7/13/2020	6 Months	.00 0	Self Imposed Committee	d Y Deposits - Bani	Banks	FNB	Fixed	Monthly	7.66		20 000 000			20 000 000
	749757121400)															
	3 0243	1/15/2020	7/15/2020	6 Months	.00 0	Self Imposed Committee	d Y Deposits - Bank	Banks	NEDBANK	Fixed	Monthly	7.82		20 000 000			20 000 000
	4 728855100054	6/22/2020	7/27/2020	1 Months	.00 0	Self Imposed Committee	d Y Deposits - Bani	Banks	Standard Bank	Fixed	Monthly	4.75		10 000 000			10 000 000

Limpopo: Elias Motsoaledi(LIM472) - Investment Monitoring for 3rd Quarter ended 31 March 2021

In	No Ref No	Date	l Planned End Date	nvestment Term Term Number Unit	Commission Commission Paid Recipient	Committed	Capital Guarantee	e Investment Type	Investment Group	Investment Institution	Type of Interest	Timing of Interest Payment	Interest Rate per Annum	Interest Accrued this Qrt	Balance at Begin of Qrt	Partial/Premature Withdrawal this Qrt	Investment Top Up this Qrt	Balance at End of Qrt
	03/788106826 1 4/000057	3/5/2020	4/28/2020	2 Months	.00 I	Not Committed	Y	Deposits - Bank	Banks	NEDBANK	Fixed	Monthly	6.06					
	2 038823527004 03/788106826		9/22/2020	11 Days	.00 0	Self Imposed Committ	ted Y	Deposits - Bank	Banks	Standard Bank	Fixed	Monthly	3.75					
	3 4/0058 037881068264	3/18/2021	4/19/2021	1 Months	00.0	Not Committed	N	Deposits - Bank	Banks	NEDBANK	Fixed	Annually	4.17	47 926			30 000 000	30 047 926
	4 /0059 037881068264	3/8/2021	5/18/2021	2 Months	.00 0	Not Committed	N	Deposits - Bank	Banks	NEDBANK	Fixed	Annually	4.23	32 449			20 000 000	20 032 449
	5 /0060	3/18/2021	6/17/2021	3 Months	.00 0	Not Committed	N	Deposits - Bank	Banks	NEDBANK	Fixed	Annually	4.32	33 101			20 000 000	20 033 101
Fig	6 038823527005	9/11/2020	10/11/2020	30 Days	.00 0	Self Imposed Committ	ted Y	Deposits - Bank	Banks	Standard Bank	Fixed	Monthly	3.95					

Limpopo: Tubatse Fetakgomo(LIM476) - Investment Monitoring for 3rd Quarter ended 31 March 2021

Inv	Muni vestment Investment No Ref No		Planned End Date	Investment Term Term Number Unit	Commission Commission Paid Recipient	Committed	Capital Guarantee Investment Type	Investment Group	Investment Institution	Type of Interest	Timing of Interest Payment	Interest Rate per Annum	Interest Accrued this Qrt	Balance at Begin of Qrt	Partial/Premature Withdrawal this Qrt	Investment Top Up this Qrt	Balance at End of Qrt
	1 61655000887	7/28/199	96 6/30/2019	23 Years	.00 FNB	Not Committed	Y Deposits - Bank	Internal Funds	FNB	Variable	Monthly	.30	61	82 277			82 338
	2 38578492	10/1/201	18 6/30/2019	9 Months	.00 standard bank	Not Committed	Y Deposits - Bank	Internal Funds	standard bank	Variable	Monthly	3.35	1 145 119	153 763 380	-50 000 000		104 908 499
	3 38578492003	10/2/202	20 6/30/2021	9 Months	.00 standard bank	Not Committed	Y Deposits - Bank	Internal Funds	standard bank	Variable	Monthly	2.27	81 686	12 474 148			12 555 834

Figures Finalised as

at 2021/05/05

Limpopo: Sekhukhune(DC47) - Investment Monitoring for 3rd Quarter ended 31 March 2021

I	Muni nvestment Investment No Ref No 238890708-	Start Date	Planned End Date	Investment Term Term Number Unit	Commission Commission Paid Recipient		Capital Guarantee Investment Type	Investment Group	Investment Institution	Type of Interest	Timing of Interest Payment	Interest Rate per Annum	Interest Accrued this Qrt	Balance at Begin of Qrt	Partial/Premature Withdrawal this Qrt	Investment Top Up this Qrt	Balance at End of Qrt
	1 008	7/1/20	19 6/30/2020	12 Months	.00 Standard Bank	Not Committed	N Deposits - Bank	Banks	Standard Bank	Variable	Monthly	3.75	132 970 802	406 334	-136 000 000	40 000 000	37 377 136
	2 4086673663	7/1/20	19 6/30/2020	12 Months	.00 ABSA	Not Committed	N Deposits - Bank	Banks	ABSA	Variable	Monthly	5.20	1 483 818	132 188 669	-64	100 000 000	233 672 423
	3 62662732645	7/1/20	19 6/30/2020	12 Months	.00 FNB	Not Committed	N Deposits - Bank	Banks	FNB	Variable	Monthly	3.60	167 026	80 665 235	-80 665 333	40 000 000	40 166 928
	5 7881071850	7/1/20	19 6/30/2020	12 Months	.00 NEDBANK	Not Committed	N Deposits - Bank	Banks	NEDBANK	Variable	Monthly	3.90	556 656	57 681 149		40 000 000	98 237 805

Mpumalanga: Gert Sibande(DC30) - Investment Monitoring for 3rd Quarter ended 31 March 2021

	Date	Planned End Date	Investment Term Term Number Unit	Commission Commission Paid Recipient	Committed			Investment Institution	Type of Interest	Timing of Interest Payment	Interest Rate per Annum	Interest Accrued this Qrt	Balance at Begin of Qrt	Partial/Premature Withdrawal this Qrt	Investment Top Up this Qrt	Balance at End of Qrt
1 2078611996	7/17/20	19 6/25/2020	11 Months	.00 0	Not Committed	Y Deposits - Bank	Banks	ABSA	Fixed	Monthly	.00	-392 460	65 000 000	-45 000 000	35 000 000	54 607 540
2 03788101064	9 7/17/20	19 6/25/2020	11 Months	.00 0	Not Committed	Y Deposits - Bank	Banks	NEDBANK	Fixed	Monthly	.00	-23 244	25 000 000	-5 000 000	25 000 000	44 976 756
3 71818542097	7/17/20	19 6/25/2020	11 Months	.00 0	Not Committed	Y Deposits - Bank	Banks	FNB	Fixed	Monthly	.00	-101 970	30 000 000	-10 000 000		19 898 030
4 038786826	7/17/20	19 6/22/2020	11 Months	.00 0	Not Committed	Y Deposits - Bank	Banks	Standard Bank	Fixed	Monthly	.00	-406 720	65 000 000	-45 000 000	25 000 000	44 593 280

Mpumalanga: Emakhazeni(MP314) - Investment Monitoring for 3rd Quarter ended 31 March 2021

	Muni			Investment								Timing of	Interest	Interest	Balance	Partial/Premature	Investment	Balance
	Investment Investment	Start	Planned	Term Term	Commission Commission		Capital			Investment	Type of	Interest	Rate	Accrued	at Begin	Withdrawal	Top Up	at End
	No Ref No	Date	End Date	Number Unit	Paid Recipient	Committed	Guarante	e Investment Type	Investment Group	Institution	Interest	Payment	per Annum	this Qrt	of Qrt	this Qrt	this Qrt	of Qrt
	1 74720709953	7/30/2020	6/30/2021	11 Months	.00 0	Not Committed	Y	Deposits - Bank	Banks	FNB	Variable	Monthly	8.60	-28 036	3 138 445	-3 000 000		110 409
	2 627745893801	7/20/2020	6/30/2021	12 Months	.00 0	Not Committed	Y	Deposits - Bank	Banks	FNB	Variable	Monthly	8.60	-69	5 070			5 001
	3 62720717761	7/20/2020	6/30/2021	12 Months	.00 0	Not Committed	Y	Deposits - Bank	Banks	FNB	Variable	Monthly	8.60					
	4 74720708666	7/20/2020	6/30/2021	12 Months	.00 1	Not Committed	Y	Deposits - Bank	Banks	FNB	Variable	Monthly	8.60	2 163	11 741		302 301	316 205
	5 62178430212	7/20/2020	6/30/2021	12 Months	.00 0	Not Committed	Y	Deposits - Bank	Banks	FNB	Variable	Monthly	8.60	-5 787	661 203	-600 000		55 416
	6 62783746070	7/20/2020	6/30/2021	12 Months	.00 0	Not Committed	Y	Deposits - Bank	Banks	FNB	Variable	Monthly	8.60	170	-291			-121
	7 62720719957	7/20/2020	6/30/2021	12 Months	.00 0	Not Committed	Y	Deposits - Bank	Banks	FNB	Variable	Monthly	8.00	-15 497	7 943	-1 000 000	5 795 907	4 788 353
	8 62076419508			12 Months	.00 0	Not Committed		Deposits - Bank	Banks	FNB	Variable	Monthly	8.60		6 980			6 980
	9 62774591385			12 Months	.00 0	Not Committed		Deposits - Bank	Banks	FNB	Variable	Monthly	8.60	-108	-1 806 210			-1 806 318
	10 74720710702			12 Months	.00 0	Not Committed		Deposits - Bank	Banks	FNB	Variable	Monthly	8.60	77 096	11 783 463	-8 500 000		3 360 559
				12 Months	.00 0				Banks	FNB					101 120	-91 278	21 342	31 317
	11 62855646926					Not Committed		Deposits - Bank			Variable	Monthly	8.00	133			21 342	
	12 74720711205	7/20/2020	6/30/2021	12 Months	.00 0	Not Committed	Y	Deposits - Bank	Banks	FNB	Variable	Monthly	8.00	11 110	1 772 057	-1 700 000		83 167
	13 74763982095	7/20/2020	6/30/2021	12 Months	.00 0	Not Committed	Y	Deposits - Bank	Banks	FNB	Variable	Monthly	8.00	-118 377	10 154 631			10 036 254
F	iqures																	

Mpumalanga: Emalahleni (MP)(MP312) - Investment Monitoring for 3rd Quarter ended 31 March 2021

Muni Investment Investment No Ref No	Start Date	I Planned End Date	nvestment Term Term Number Unit	Commission Commission Paid Recipient	Committed	Capital Guarantee Investment Type	Investment Group	Investment Institution	Type of Interest	Timing of Interest Payment	Interest Rate per Annum	Interest Accrued this Qrt	Balance at Begin of Qrt	Partial/Premature Withdrawal this Qrt	Investment Top Up this Qrt	Balance at End of Qrt
1 408137-2218	7/5/20	13 6/30/2016	3 Years	.00 0	Not Committed	Y Deposits - Bank	Banks	ABSA	Fixed	Monthly	5.30	601 086	60 613 675	-228 826 908	222 841 841	55 229 694
2 408088-5959	7/5/20	13 6/30/2016	3 Years	.00 0	Not Committed	Y Deposits - Bank	Banks	ABSA	Fixed	Monthly	5.30	207 833	28 859 067	-24 130 479	30 708 000	35 644 421
3 408088-6078	7/5/20	13 6/30/2016	3 Years	00.0	Not Committed	Y Deposits - Bank	Banks	ABSA	Fixed	Monthly	5.30	85 966	14 098 976	-10 490 780	14 438 000	18 132 162

Mpumalanga: Nkangala(DC31) - Investment Monitoring for 3rd Quarter ended 31 March 2021

		,														
Muni		D1	Investment	0	0			to a star and		Timing of	Interest	Interest	Balance	Partial/Premature	Investment	Balance
Investment Investment No. Ref No.	Start Date	Planned End Date	Term Term Number Unit	Commission Commission Paid Recipient	Capital Committed Guarante	e Investment Type	Investment Group	Investment Institution	Type of Interest	Interest Payment	Rate per Annum	Accrued this Qrt	at Begin of Qrt	Withdrawal this Ort	Top Up this Qrt	at End of Qrt
1 GB18738237		5 9/23/2020	5 Years	.00 0	Legally Committed N	Deposits - Bank	Banks	Other	Fixed	Annually	.00	uno det	59 299 177	and and	uno que	59 299 177
03/788153130	0															
2 4/318 038433834/13		0 1/11/2021	1 Months	.00 0	Legally Committed Y	Deposits - Bank	Banks	NEDBANK	Fixed	Monthly	3.73	-65 620	5 000 000	-5 000 000		-65 620
3 5	12/7/202	0 1/6/2021	30 Days	.00 0	Legally Committed Y	Deposits - Bank	Banks	Standard Bank	Fixed	Monthly	4.03	-84 288	5 000 000			4 915 712
1400-121751-																
4 452	12/7/202		1 Months	.00 0	Legally Committed Y	Deposits - Bank	Banks	Other ABSA	Fixed	Monthly	3.45	-14 651 -266 918	5 000 000	-5 000 000		-14 651
5 2079544861 03/788153130		0 3/11/2021	3 Months	.00 0	Legally Committed Y	Deposits - Bank	Banks	ABSA	Fixed	Monthly	4.33	-266 918	25 000 000	-25 000 000		-266 918
6 4/319		0 3/12/2021	3 Months	.00 0	Legally Committed Y	Deposits - Bank	Banks	NEDBANK	Fixed	Monthly	4.13	-226 253	22 000 000	-22 000 000		-226 253
74879446589																
7 FNB 038433834-	12/11/202	0 3/11/2021	3 Months	.00 0	Legally Committed Y	Deposits - Bank	Banks	FNB	Fixed	Monthly	4.10	-222 411	22 000 000	-22 000 000		-222 411
8 136	12/11/202	0 3/11/2021	3 Months	.00 0	Legally Committed Y	Deposits - Bank	Banks	Standard Bank	Fixed	Monthly	4.35	-278 877	26 000 000	-26 000 000		-278 877
9 JB10507410		0 3/11/2021	3 Months	.00 0	Legally Committed Y	Deposits - Bank	Banks	Other	Fixed	Monthly	3.63	-179 014	20 000 000	-20 000 000		-179 014
10 2079689718 03/788153130		1 5/10/2021	2 Months	.00 0	Legally Committed Y	Deposits - Bank	Banks	ABSA	Fixed	Monthly	3.80				5 000 000	5 000 000
03/78815313U 11 4/ 00032		1 5/12/2021	2 Months	.00 0	Legally Committed Y	Deposits - Bank	Banks	NEDBANK	Fixed	Monthly	4.17				10 000 000	10 000 000
03/788153130	0															
12 4/000320	3/12/202		1 Months	.00 0	Legally Committed Y	Deposits - Bank	Banks	NEDBANK	Fixed	Monthly	4.10				10 000 000	10 000 000
13 74879446589 14 74890966730		1 4/12/2021 1 5/10/2021	1 Months 2 Months	00.0	Legally Committed Y Legally Committed Y	Deposits - Bank Deposits - Bank	Banks Banks	FNB FNB	Fixed Fixed	Monthly Monthly	3.86 4.02				7 000 000 5 000 000	7 000 000 5 000 000
038433834/13		1 5/10/2021	2 Monuns	.00 1	Legally Committee F	Deposits - Barik	Danks	FND	Pixed	woniniy	4.02				5 000 000	5 000 000
15 7		1 4/12/2021	1 Months	.00 0	Legally Committed Y	Deposits - Bank	Banks	Standard Bank	Fixed	Monthly	4.08				10 000 000	10 000 000
038433834 /	0/44/000		0.14	00 l	Levels Completed V	Denville Den	Danka	Otras david David	Final	Manakh.	445				0.000.000	0.000
16 138 1400-121751-	3/11/202	1 5/10/2021	2 Months	.00 0	Legally Committed Y	Deposits - Bank	Banks	Standard Bank	Fixed	Monthly	4.13				6 000 000	6 000 000
17 452	3/11/202	1 4/12/2021	1 Months	.00 0	Legally Committed Y	Deposits - Bank	Banks	Other	Fixed	Monthly	3.63				5 000 000	5 000 000
1400-121751-	- 3/11/202	1 5/11/2021	2 Months	.00 0				Other							10 000 000	10 000 000
18 452 19 2079544861	3/11/202		2 Months 1 Months	.00 0	Legally Committed Y Legally Committed Y	Deposits - Bank Deposits - Bank	Banks Banks	ABSA	Fixed Fixed	Monthly Monthly	3.70 3.65				10 000 000	10 000 000
1400-121751-		4/12/2021	1 Montans	.00 5	Legally committee 1	Deposits - Darik	Daliks	AbbA	FIXED	monuny	3.03				10 000 000	10 000 000
20 500	7/4/201	9 9/30/2020	1 Years	.00 0	Legally Committed Y	Deposits - Bank	Banks	Standard Bank	Variable	Monthly	.00		6 489 747	-15 000 000	10 000 000	1 489 747
1400-121751- 21 452	- 7/9/202	0 10/7/2020	3 Months	.00 0	Legally Committed N	Deposits - Bank	Banks	Other	Fixed	Monthly	4.00					
22 NDCKON	11/27/200		12 Years	.00 0	Legally Committed N	Deposits - Bank	Banks	Other	Variable	Annually	.00		56 920 243			56 920 243
23 2311380	11/27/200		12 Years	.00 0	Legally Committed Y	Deposits - Bank	Banks	Standard Bank	Variable	Annually	.00		94 497 952			94 497 952
24 74794690154	8/17/202	0 11/16/2020	3 Months	.00 0	Not Committed Y	Deposits - Bank	Banks	FNB	Fixed	Monthly	3.81	1 362 836	43 326 732			44 689 568
038433834- 25 128	0/40/2022	0 10/7/2020	27 Days	.00 0	Legally Committed Y	Deposits - Bank	Banks	Standard Bank	Fixed	Monthly	4.55					
25 126 03/788153130		0 10/7/2020	27 Days	.00.1	Legally Committee F	Deposits - Barik	Danks	Standard bank	Pixed	woniniy	4.55					
26 4/000317	10/8/202	0 1/7/2021	3 Months	.00 0	Legally Committed Y	Deposits - Bank	Banks	NEDBANK	Fixed	Monthly	3.76	-18 630	7 000 000	-7 000 000		-18 630
03/788153130 27 4/315	10/8/202	0 11/9/2020	1 Months	.00 0	Legally Committed Y	Deposits - Bank	Banks	NEDBANK	Fixed	Monthly	3.73					
03/788153130		0 11/6/2020	1 Montans	.00 5	Legally committee 1	Deposits - Darik	Daliks	NEDDANK	FIXED	monuny	3.13					
28 4/316	10/8/202	0 12/8/2020	2 Months	.00 0	Legally Committed Y	Deposits - Bank	Banks	NEDBANK	Fixed	Monthly	3.73					
1400-121751- 29 452		0 11/6/2020	30 Davs	.00 0	Legally Committed Y	Deposits - Bank	Banks	Other	Fixed	Monthly	3.33					
1400-121751-		0 11/0/2020	30 Days		Legally committee 1	Deposits - Darik	Daliks	Oulei	FIXED	monuny	3.33					
30 452		0 12/7/2020	2 Months	.00 0	Legally Committed Y	Deposits - Bank	Banks	Other	Fixed	Monthly	3.35					
31 4083615135	5/31/201		3 Years	.00 0	Legally Committed N	Deposits - Bank	Banks	ABSA	Variable	Monthly	.00		10 726 093	-15 000 000	10 000 000	5 726 093
32 2079298131 03/788153130	7/9/202	0 10/7/2020	3 Months	.00 0	Legally Committed Y	Deposits - Bank	Banks	ABSA	Fixed	Monthly	4.39					
33 4/188	7/31/201	9 9/30/2020	1 Years	.00 0	Legally Committed Y	Deposits - Bank	Banks	NEDBANK	Variable	Monthly	.00		5 695 979	-18 000 000	14 000 000	1 695 979
03/788153130																
34 4/313 35 62786703184		0 9/30/2020 8 9/30/2020	3 Months 2 Years	00. 00.	Legally Committed Y Legally Committed Y	Deposits - Bank Deposits - Bank	Banks Banks	NEDBANK FNB	Fixed Variable	Monthly Monthly	4.55		785 972	-15 000 000	15 000 000	785 972
36 74858767542			2 Years 3 Months	.00 0	Legally Committed Y	Deposits - Bank Deposits - Bank	Banks	FNB	Fixed	Monthly	4.43		785 972	-15 000 000	15 000 000	785 972
038433834-										,						
37 081	4/3/201	7 9/30/2020	3 Years	.00 0	Legally Committed Y	Deposits - Bank	Banks	Standard Bank	Variable	Monthly	.00		534 932	-15 000 000	22 000 000	7 534 932
038433834- 38 093	5/11/201	8 9/30/2020	2 Years	00.1	Legally Committed Y	Deposits - Bank	Banks	Standard Bank	Variable	Monthly	00		80 642			80 642
39 2079449924	10/7/202		2 Tears 2 Months	.00.0	Legally Committed Y	Deposits - Bank	Banks	ABSA	Fixed	Monthly	3.65		00 042			00 642
40 2079298131	10/7/202		1 Months	00.	Legally Committed Y	Deposits - Bank	Banks	ABSA	Fixed	Monthly	3.55					
FNB																
41 74858767542 42 74870313901			30 Days 2 Months	00. 00.	Legally Committed Y Legally Committed Y	Deposits - Bank Deposits - Bank	Banks Banks	FNB FNB	Fixed Fixed	Monthly Monthly	3.80 3.87	-15 616	5 000 000	-5 000 000		-15 616
42 /48/0313901 038433834/13		0 12/1/2020	2 Months	.00 0	Legally Committee T	Deposits - Dank	DafiKS	TND .	Fixed	Monthly	3.07					
43 2	10/7/202	0 12/7/2020	2 Months	.00 0	Legally Committed Y	Deposits - Bank	Banks	Standard Bank	Fixed	Monthly	3.92					
038433834/13		0 11/6/2020	20 Dawa	.00 0	Legally Committed Y	Deposits - Bank	Banks	Standard Bank	Fixed	Monthly	3.90					
44 1 038438834/13		0 11/0/2020	30 Days	.00 0	Legally Committee T	Deposits - Dank	DafiKS	Grandard Dank	Fixed	Monthly	3.90					
45 3	10/7/202	0 1/5/2021	3 Months	.00 0	Legally Committed Y	Deposits - Bank	Banks	Standard Bank	Fixed	Monthly	3.92		7 000 000	-12 000 000		-5 000 000
038433834/13		40/7/00000	4.84	00 l	Levels Completed V	Denville Den	Danka	Ohne david David	Final	Manakh.	3.90					
46 4 47 JB10478666	11/6/202 11/6/202		1 Months 1 Months	0 00. 0 00.	Legally Committed Y Legally Committed Y	Deposits - Bank Deposits - Bank	Banks Banks	Standard Bank Other	Fixed Fixed	Monthly Monthly	3.90 3.30					
03/788153130		12/1/2020	1 Monuis	.00 5	cogony commuted in	Dopublis - Dalik	Suling	Guidi	. IAOU	atoriumy	3.30					
48 4/318	12/8/202		1 Months	.00 0	Legally Committed Y	Deposits - Bank	Banks	NEDBANK	Fixed	Monthly	4.00					
49 2079702068	3/19/202	1 6/17/2021	3 Months	.00 0	Legally Committed Y	Deposits - Bank	Banks	ABSA	Fixed	Monthly	4.25				19 000 000	19 000 000
03/788153130 50 4/000322	0 3/19/202	1 6/18/2021	3 Months	.00 0	Legally Committed Y	Deposits - Bank	Banks	NEDBANK	Fixed	Monthly	4.32				21 000 000	21 000 000
51 74892232056			3 Months	.00 0	Legally Committed Y	Deposits - Bank	Banks	FNB	Fixed	Monthly	4.10				17 000 000	17 000 000
52 038433834	3/19/202	1 6/17/2021	3 Months	.00 0	Legally Committed Y	Deposits - Bank	Banks	Standard Bank	Fixed	Monthly	4.28				20 000 000	20 000 000
14001217514 53 2	3/10/202	1 6/17/2021	3 Months	.00 0	Legally Committed Y	Deposits - Bank	Banks	Other	Fixed	Monthly	3.85				13 000 000	13 000 000
53 Z Figures	3/19/202	0/17/2021	3 Monus	.00 0	Legally Committee T	Deposits - Dank	Daliks	Ouldt	Fixed	Monthly	3.00				13 000 000	13 000 000

Mpumalanga: City of Mbombela(MP326) - Investment Monitoring for 3rd Quarter ended 31 March 2021

In	Muni vestment Investment No Ref No	Date	Planned End Date	Investment Term Term Number Unit	Commission Commission Paid Recipient		Capital Guarantee Investment Type	Investment Group	Investment Institution	Type of Interest	Timing of Interest Payment	Interest Rate per Annum	Interest Accrued this Qrt	Balance at Begin of Qrt	Partial/Premature Withdrawal this Qrt	Investment Top Up this Qrt	Balance at End of Qrt
	03/788103090)															
	1 9/000003	9/25/200	8 10/31/2017	8 Years	.00 1	Legally Committed Y	Y Deposits - Bank	Banks	NEDBANK	Variable	Monthly	.00					
	2 20-7400-3363	7/12/201	7 3/28/2018	9 Months	.00 0	Legally Committed	Y Deposits - Bank	Banks	ABSA	Fixed	Monthly	.00					
	3 20-7400-3363	3/27/201	8 3/28/2019	1 Years	.00 0	Legally Committed	Y Deposits - Bank	Banks	ABSA	Fixed	Monthly	.00					

Mpumalanga: Nkomazi(MP324) - Investment Monitoring for 3rd Quarter ended 31 March 2021


Muni			Investment							Timing of	Interest	Interest	Balance	Partial/Premature	Investment	Balance
Investment Investment	Start	Planned	Term Term	Commission Commission		Capital		Investment	Type of	Interest	Rate	Accrued	at Begin	Withdrawal	Top Up	at End
No Ref No	Date	End Date	Number Unit	Paid Recipient	Committed	Guarantee Investment Type	Investment Group	Institution	Interest	Payment	per Annum	this Qrt	of Qrt	this Qrt	this Qrt	of Qrt
0.0	1/1/20	021 3/31/2021	3 Months	.00 0	Self Imposed Committed	Y Deposits - Bank	Other	1	Variable	Monthly	.00					
Figures																

Mpumalanga: Ehlanzeni(DC32) - Investment Monitoring for 3rd Quarter ended 31 March 2021

Muni Investment Investment No Ref No	Start Date	Planned End Date	Investment Term Term Number Unit	Commission Commission Paid Recipient	Committed	Capital Guarante	e Investment Type	Investment Group	Investment Institution	Type of Interest	Timing of Interest Payment	Interest Rate per Annum	Interest Accrued this Qrt	Balance at Begin of Qrt	Partial/Premature Withdrawal this Qrt	Investment Top Up this Qrt	Balance at End of Qrt
1 U00564050	4 9/1/19	99 8/31/2019	20 Years	00.	Not Committed	N	Listed Corporate Bonds	General Public	SANLAM	Variable	Annually	.00		4 479 350			4 479 350
2 438021770	5/21/20	12 5/20/2019	7 Years	00.	Not Committed	Y	Deposits - Bank	Banks	Standard Bank	Fixed	Monthly	.00					
3 3850769200	1 6/20/20	17 6/19/2018	1 Years	00.	Not Committed	Y	Deposits - Bank	Banks	Standard Bank	Variable	Monthly	7.39					
4 20-6059-53	7/1/20	15 6/30/2019	4 Years	.00 0	Not Committed	Y	Deposits - Bank	Banks	ABSA	Fixed	Monthly	.00	35 352	459 175			494 527
5 03/7881136	40 11/4/20	16 11/3/2018	2 Years	.00 0	Not Committed	Y	Deposits - Bank	Banks	NEDBANK	Variable	Monthly	7.66			65 000 000	-35 000 000	30 000 000
6 7173121523	4 10/27/20	17 10/26/2018	1 Years	.00 0	Not Committed	Y	Deposits - Bank	Banks	FNB	Variable	Monthly	8.18					
7 123456789	7/1/20	19 6/30/2021	1 Years	.00 0	Not Committed	Y	Deposits - Bank	Banks	ABSA	Fixed	Monthly	.00	25 411	115 594 616	70 000 000	-80 620 027	105 000 000
8 23456789	7/1/20	19 6/30/2021	1 Years	.00 0	Not Committed	Y	Deposits - Bank	Banks	NEDBANK	Variable	Monthly	.00					
9 3456789	7/1/20	19 6/30/2021	1 Years	.00 0	Not Committed	Y	Deposits - Bank	Banks	FNB	Variable	Monthly	.00	1 680 825	1 175 459	86 500 000	-86 500 000	2 856 284
10 123456781	7/1/20	19 6/30/2021	1 Years	.00 0	Not Committed	Y	Deposits - Bank	Banks	ABSA	Fixed	Monthly	.00					
11 123456782	7/1/20	19 6/30/2021	1 Years	.00 0	Not Committed	Y	Deposits - Bank	Banks	ABSA	Fixed	Monthly	.00		33 200 571	21 000 000	-29 000 000	25 200 571
Figures																	

North West: Madibeng(NW372) - Investment Monitoring for 3rd Quarter ended 31 March 2021

Muni			Investment								Timing of	Interest	Interest	Balance	Partial/Premature	Investment
Investment Investment	Start	Planned	Term Term	Commission Commission		Capital			Investment	Type of	Interest	Rate	Accrued	at Begin	Withdrawal	Top Up
No Ref No	Date	End Date	Number Unit	Paid Recipient	Committed	Guarantee	 Investment Type 	Investment Group	Institution	Interest	Payment	per Annum	this Qrt	of Qrt	this Qrt	this Qrt
1400-189013-																
1 500	6/30/2019	6/30/2023	4 Years	.00 0	Not Committed	Y	Deposits - Bank	Other	Other	Fixed	Monthly	4.75	9 363	1 165 305		
2 62576598323	6/30/2019	6/30/2023	4 Years	.00 0	Not Committed	Y	Deposits - Bank	Banks	FNB	Fixed	Monthly	6.25	627 104	78 064 147	-59 040 398	85 553 552
3 62550510153	6/30/2019	6/30/2023	4 Years	.00 0	Not Committed	Y	Deposits - Bank	Banks	FNB	Fixed	Monthly	6.25	16 211	2 186 078		
4 62564478016	6/30/2019	6/30/2023	4 Years	.00 0	Not Committed	Y	Deposits - Bank	Banks	FNB	Fixed	Monthly	6.25	217 159	7 578 455	-5 000 000	
5 62564475210	6/30/2019	6/30/2023	4 Years	.00 0	Not Committed	Y	Deposits - Bank	Banks	FNB	Fixed	Monthly	6.25	16 993	2 291 703		
6 62564479585	6/30/2019	6/30/2023	4 Years	.00 0	Not Committed	Y	Deposits - Bank	Banks	FNB	Fixed	Monthly	6.25	12 731	1 716 776		
7 2714634168	6/30/2019	6/30/2023	4 Years	.00 0	Not Committed	N	Deposits - Bank	Insurance Companies and Private Pension Funds	Sanlam	Fixed	Monthly	6.25		121 132	-121 132	
8 037881098570	0 10/1/2020	9/30/2021	1 Years	.00 0	Not Committed	Y	Deposits - Bank	Banks	FNB	Fixed	Monthly	6.25		50 078 630	-50 078 630	
9 Other	10/1/2020	9/30/2021	1 Years	.00 0	Not Committed	N	Deposits - Bank	Insurance Companies and Private Pension Funds	Old Mutual	Fixed	Monthly	6.25		529 810	-9 812	
10 U0777078341	6/30/2019	6/30/2023	4 Years	.00 0	Not Committed	N	Deposits - Bank	Insurance Companies and Private Pension Funds	Old Mutual	Fixed	Monthly	6.25	75 618	606 970		
11 7165177	6/30/2019	6/30/2023	4 Years	.00 0	Not Committed	Y	Deposits - Bank	Insurance Companies and Private Pension Funds	Old Mutual	Fixed	Monthly	6.25		132 386		
12 Old Mutual	6/30/2019	6/30/2023	4 Years	.00 0	Not Committed	Y	Deposits - Bank	Insurance Companies and Private Pension Funds	Old Mutual	Fixed	Monthly	6.25		1 682 296		
13 62559313003	6/30/2019	6/30/2023	4 Years	.00 0	Not Committed	Y	Deposits - Bank	Banks	FNB	Fixed	Monthly	6.25	29 582	5 565 701	-5 495 326	3 000 000
Figures											,					



North West: Moretele(NW371) - Investment Monitoring for 3rd Quarter ended 31 March 2021

Muni			Investment								Timing of	Interest	Interest	Balance	Partial/Premature	Investment	Balance
Investment Investment	Start	Planned	Term Term	Commission Commission		Capital			Investment	Type of	Interest	Rate	Accrued	at Begin	Withdrawal	Top Up	at End
No Ref No	Date	End Date	Number Unit	Paid Recipient	Committed	Guarantee	Investment Type	Investment Group	Institution	Interest	Payment	per Annum	this Qrt	of Qrt	this Qrt	this Qrt	of Qrt
1 4079532472	3/1/202	1 3/31/2021	1 Months	.00 0	Self Imposed Commit	ted Y	Listed Corporate Bonds	s Banks	ABSA	Variable	Monthly	.00	14 695	6 385 291			6 399 986
2 4089541558	3/1/202	1 3/31/2021	1 Months	.00 0	Self Imposed Commit	ted Y	Listed Corporate Bonds	s Banks	ABSA	Variable	Monthly	.00	32 550	12 479 763			12 512 313
3 9359270109	3/1/202	1 3/31/2021	1 Months	.00 0	Self Imposed Commit	ted Y	Listed Corporate Bonds	s Banks	ABSA	Variable	Monthly	.00	42 311	13 132 198			13 174 509
4 9361865734	3/1/202	1 3/31/2021	1 Months	.00 0	Self Imposed Commit	ted Y	Listed Corporate Bonds	s Banks	ABSA	Variable	Monthly	.00	90 689	28 147 608			28 238 297
228818389-											,						
5 024	3/1/202	1 3/31/2021	1 Months	.00 0	Legally Committed	Y	Listed Corporate Bonds	s Banks	Standard Bank	Variable	Monthly	.00					
228818389-																	
6 025	3/1/202	1 3/31/2021	1 Months	.00 0	Legally Committed	Y	Listed Corporate Bonds	s Banks	Standard Bank	Variable	Monthly	.00	175 585	28 000 000	-28 330 514		-154 929
228818389-																	
7 026	3/1/202	1 3/31/2021	1 Months	.00 0	Legally Committed	Y	Listed Corporate Bonds	s Banks	Standard Bank	Variable	Monthly	.00	97 732	28 000 000			28 097 732
228818389-																	
8 027	3/1/202	1 3/31/2021	1 Months	.00 0	Legally Committed	Y	Listed Corporate Bonds	s Banks	Standard Bank	Variable	Monthly	.00	100 159	28 000 000			28 100 159
228818389-																	
9 028	3/1/202	1 3/31/2021	1 Months	.00 0	Legally Committed	Y	Listed Corporate Bonds	s Banks	Standard Bank	Variable	Monthly	.00	47 121	28 000 000			28 047 121
Figures																	

North West: Moses Kotane(NW375) - Investment Monitoring for 3rd Quarter ended 31 March 2021

	Start Date	Planned End Date	Investment Term Term Number Unit	Commission Commission Paid Recipient	Committed	Capital Guarantee Invest	tment Type Investme	Investment Institution	Type of Interest	Timing of Interest Payment	Interest Rate per Annum	Interest Accrued this Qrt	Balance at Begin of Qrt	Partial/Premature Withdrawal this Qrt	Investment Top Up this Qrt	Balance at End of Qrt
1 228810957	1/1/20	19 3/31/2019	3 Months	.00 0	Not Committed	N Deposi	its - Bank Banks	Standard Ba	nk Variable	Monthly	.00	593 675	120 016 586	-98 797 056	60 000 000	81 813 205
2 2062250801	7/17/20	18 7/17/2019	1 Years	.00 0	Legally Committed	N Deposi	its - Bank Banks	ABSA	Fixed	Annually	7.75		384 187			384 187
3 228810957	1/1/20	19 3/31/2019	3 Months	.00 0	Not Committed	N Deposi	its - Bank Banks	Standard Ba	nk Variable	Monthly	.00	341 425	49 039 005	-27 499 742	50 516 000	72 396 688
4 228810957	1/1/20	19 3/31/2019	1 Months	0 00.	Not Committed	N Deposi	its - Bank Banks	Standard Bar	nk Variable	Monthly	.00	206 886	28 449 523	-11 372 430	28 025 000	45 308 979

North West: Mafikeng(NW383) - Investment Monitoring for 3rd Quarter ended 31 March 2021

Muni			Investment								Timing of	Interest	Interest	Balance	Partial/Premature	Investment	Balance
Investment Investment	Start	Planned	Term Term	Commission Commission		Capital			Investment	Type of	Interest	Rate	Accrued	at Begin	Withdrawal	Top Up	at End
No Ref No	Date	End Date	Number Unit	Paid Recipient	Committed	Guarante	e Investment Type	Investment Group	Institution	Interest	Payment	per Annum	this Qrt	of Qrt	this Qrt	this Qrt	of Qrt
03/788103445																	
1 9/000031	7/1/202	0 6/30/2021	12 Months	.00 0	Not Committed	N	Deposits - Bank	Banks	NEDBANK	Variable	Monthly	4.00					
03/788103445 2 9/000030		0 6/30/2021	12 Months	.00 0	Not Committed				NEDBANK								
2 9/000030 03/788112083	7/1/202	0 6/30/2021	12 Months	.00 1	Not Committed	N	Deposits - Bank	Banks	NEDBANK	Variable	Monthly	4.00					
3 5/000001	7/1/202	0 6/30/2021	12 Months	.00 0	Not Committed	N	Deposits - Bank	Banks	NEDBANK	Variable	Monthly	3.00	2 679	139 857			142 536
238650863																	
4 025	7/1/202	0 6/30/2021	12 Months	.00 1	Not Committed	N	Deposits - Bank	Banks	Standard Bank	Variable	Monthly	4.00		1 310			1 310
238650863																	
5 036	7/1/202	0 6/30/2021	12 Months	.00 0	Not Committed	N	Deposits - Bank	Banks	Standard Bank	Variable	Monthly	4.00	10 518	4 350 446	-4 000 000		360 964
238650863																	
6 037 238650863	//1/202	0 6/30/2021	12 Months	00.	Not Committed	N	Deposits - Bank	Banks	Standard Bank	Variable	Monthly	4.00		143			143
7 038	7/1/202	0 6/30/2021	12 Months	.00 0	Not Committed	N	Deposits - Bank	Banks	Standard Bank	Variable	Monthly	4.00		135			135
238650863	1111202	0 0/30/2021	12 MOTUIS	.00 8	Not Committee	14	Deposits - Dalik	Daliks	Standard Bank	valiable	Monany	4.00		135			155
8 039	7/1/202	0 6/30/2021	12 Months	.00 0	Not Committed	N	Deposits - Bank	Banks	Standard Bank	Variable	Monthly	4.00	161 079	3 410 970	-42 452 820	58 387 000	19 506 229
238650863											,						
9 040	7/1/202	0 6/30/2021	12 Months	.00 0	Not Committed	N	Deposits - Bank	Banks	Standard Bank	Variable	Monthly	4.00	682 759	4 099 717	-240 940 000	274 000 000	37 842 476
238650863																	
10 046	7/1/202	0 6/30/2021	12 Months	I 00.	Not Committed	N	Deposits - Bank	Banks	Standard Bank	Variable	Monthly	4.00					
238650863																	
11 049 238650863	//1/202	0 6/30/2021	12 Months	00.	Not Committed	N	Deposits - Bank	Banks	Standard Bank	Variable	Monthly	4.00					
12 052	7/1/202	0 6/30/2021	12 Months	.00 1	Not Committed	N	Deposits - Bank	Banks	Standard Bank	Fixed	Monthly	6.00					
238650863																	
13 053	7/1/202	0 6/30/2021	12 Months	.00 0	Not Committed	N	Deposits - Bank	Banks	Standard Bank	Fixed	Monthly	6.00					
238650863																	
14 054	7/1/202		12 Months	.00 0	Not Committed	N	Deposits - Bank	Banks	Standard Bank	Fixed	Monthly	6.00					
15 2079428265	7/1/202	0 6/30/2021	12 Months	.00 0	Not Committed	N	Deposits - Bank	Banks	ABSA	Fixed	Monthly	4.00	264 986		-40 264 986	40 000 000	
16 2079428354	7/1/202	0 6/30/2021	12 Months	.00 0	Not Committed	N	Deposits - Bank	Banks	ABSA	Fixed	Monthly	4.00	401 896		-40 401 896	40 000 000	
17 2079428427	7/1/202	0 6/30/2021	12 Months	.00 0	Not Committed	N	Deposits - Bank	Banks	ABSA	Fixed	Monthly	4.00	532 603		-40 531 603	40 000 000	1 000
18 71033651116	7/1/202	0 6/30/2021	12 Months	.00 0	Not Committed	N	Deposits - Bank	Banks	FNB	Variable	Monthly	5.00					
03/788103445																	
19 9/000032	7/1/202	0 6/30/2021	12 Months	.00 0	Not Committed	N	Deposits - Bank	Banks	NEDBANK	Variable	Monthly	5.00					
Figures																	

North West: Ratlou(NW381) - Investment Monitoring for 3rd Quarter ended 31 March 2021

Muni Investment Investment No Ref No	Start Date	Planned End Date	Investment Term Term Number Unit	Commission Commission Paid Recipient	Committed	Capital Guarantee Investment Type	Investment Group	Investment Institution	Type of Interest	Timing of Interest Payment	Interest Rate per Annum	Interest Accrued this Qrt	Balance at Begin of Qrt	Partial/Premature Withdrawal this Qrt	Investment Top Up this Qrt	Balance at End of Qrt
1 62032709993	1/1/202	21 3/31/2021	3 Months	.00 0	Not Committed	Y Deposits - Bank	Banks	FNB	Variable	Monthly	.00					
2 62159138299	1/1/202	21 3/31/2021	3 Months	.00 0	Not Committed	Y Deposits - Bank	Banks	FNB	Variable	Monthly	1.90	1 838	391 761			393 599
3 62600527975	1/1/202	21 3/31/2021	3 Months	.00 0	Not Committed	Y Deposits - Bank	Banks	FNB	Variable	Monthly	2.50	455 729	77 441 796	-5 000 000		72 897 525
4 62600530259	1/1/202	21 3/31/2021	3 Months	00.0	Not Committed	Y Deposits - Bank	Banks	FNB	Variable	Monthly	2.50	7 018	1 136 174			1 143 192

North West: Tswaing(NW382) - Investment Monitoring for 3rd Quarter ended 31 March 2021

Muni			Investment							Timing of	Interest	Interest	Balance	Partial/Premature	Investment	Balance
Investment Investment	Start	Planned	Term Term	Commission Commission		Capital		Investment	Type of	Interest	Rate	Accrued	at Begin	Withdrawal	Top Up	at End
No Ref No	Date	End Date	Number Unit	Paid Recipient	Committed	Guarantee Investment Type	Investment Group	Institution	Interest	Payment	per Annum	this Qrt	of Qrt	this Qrt	this Qrt	of Qrt
0 0	4/1/202	1 6/30/2021	3 Months	.00 0	Self Imposed Committed	Y Deposits - Bank	Other	1	Variable	Monthly	.00					
Figuree																

North West: Kagisano-Molopo(NW397) - Investment Monitoring for 3rd Quarter ended 31 March 2021


Muni Investment Investment No Ref No		Planned	Investment Term Term Number Unit	Commission Commission Paid Recipient		Capital Guarantee Investment Type	Investment Course	Investment	Type of Interest	Timing of Interest Payment	Interest Rate	Interest Accrued this Ort	Balance at Begin of Qrt	Partial/Premature Withdrawal this Ort	Investment Top Up this Qrt	Balance at End of Ort
				Paid Recipient				Institution	Interest	Payment	per Annum	this Qrt	or un	this Qrt	this Qirt	or un
1 62360911202			3 Months	.00 0		N Deposits - Bank		FNB	Variable	Monthly	.05	2 169	292 524			294 693
2 62371561062	1/1/20	21 3/31/2021	3 Months	.00 0	Legally Committed	N Deposits - Bank	Banks	FNB	Variable	Monthly	.05	787	106 168			106 955

North West: Lekwa-Teemane(NW396) - Investment Monitoring for 3rd Quarter ended 31 March 2021

Muni Investment Investment No Ref No	Start Date	Planned End Date	Investment Term Term Number Unit	Commission Commission Paid Recipient	Committed	Capital Guarantee Investment Type	Investment Group	Investment Institution	Type of Interest	Timing of Interest Payment	Interest Rate per Annum	Interest Accrued this Qrt	Balance at Begin of Qrt	Partial/Premature Withdrawal this Qrt	Investment Top Up this Qrt	Balance at End of Qrt
1 4053056975	7/1/20	020 6/30/2021	1 Years	.00 0	Not Committed	Y Deposits - Bank	Banks	ABSA	Variable	Monthly	4.50		2 611			2 611
2 4059244467	7/1/20	020 6/30/2021	1 Years	.00 0	Not Committed	Y Deposits - Bank	Banks	ABSA	Variable	Monthly	4.50	1 601	2 092 251	-11 730 687	24 063 615	14 426 780
3 9064509639	7/1/20	020 6/30/2021	1 Years	.00 0	Not Committed	Y Deposits - Bank	Banks	ABSA	Variable	Monthly	4.50	2	6 032			6 034

North West: City of Matlosana(NW403) - Investment Monitoring for 3rd Quarter ended 31 March 2021

	Muni			Investment							Timing of	Interest	Interest	Balance	Partial/Premature	Investment
Ir	nvestment Investment	Start	Planned	Term Term	Commission Commission		Capital		Investment	Type of	Interest	Rate	Accrued	at Begin	Withdrawal	Top Up
	No Ref No	Date	End Date	Number Unit	Paid Recipient	Committed	Guarantee Investme	nt Type Investment Group	Institution	Interest	Payment	per Annum	this Qrt	of Qrt	this Qrt	this Qrt
	1 4073033854	8/7/20	8 6/30/2021	2 Years	.00 0	Not Committed	Y Deposits -	Bank Banks	ABSA	Fixed	Monthly	1.75		5 603 013		921 248
	2 9056825047	7/1/20	4 6/30/2021	6 Years	.00 0	Not Committed	Y Deposits -	Bank Banks	ABSA	Fixed	Monthly	3.75		4 563 062		8 240 140
	3 4078266177	12/23/20	4 6/30/2021	6 Years	.00 0	Not Committed	Y Deposits -	Bank Banks	ABSA	Fixed	Monthly	3.50		31 748 833		35 848 144
	4 9090072264	7/1/20	4 6/30/2021	6 Years	.00 0	Not Committed	Y Deposits -	Bank Banks	ABSA	Fixed	Monthly	2.95		14 072 146		25 940 129
	5 9074204063	7/1/20	4 6/30/2021	6 Years	.00 0	Not Committed	Y Deposits -	Bank Banks	ABSA	Fixed	Monthly	.27		792 206		4 364 781
	14000574525															
	6 0	12/23/20	4 6/30/2021	6 Years	.00 0	Not Committed	Y Deposits -	Bank Other	Investec	Fixed	Monthly	3.30		6 837 445		55 787
	7 040644725X0	12/1/20	4 12/1/2023	9 Years	.00 0	Not Committed	Y Deposits -	Bank Insurance Companies and Private Pension Fund	s Sanlam	Fixed	Monthly	.00		9 068 846		
	8 040710409X0	8/1/20	4 8/1/2024	9 Years	.00 0	Not Committed	Y Deposits -	Bank Insurance Companies and Private Pension Fund	s Sanlam	Fixed	Monthly	.00		606 047		
	9 37881151374	7/15/20	9 6/30/2021	2 Years	.00 0	Not Committed	Y Deposits -	Bank Banks	NEDBANK	Fixed	Monthly	3.25		5 451 744		144 696 331
	10 71037411669	4/20/20	5 6/30/2021	5 Years	.00 0	Not Committed	Y Deposits -	Bank Banks	FNB	Fixed	Monthly	.00		49 237		
	11 70379020873	11/22/20	5 6/30/2021	5 Years	.00 0	Not Committed	Y Deposits -	Bank Banks	FNB	Fixed	Monthly	.00		14 000		
	12 4086111223	3/13/20	5 6/30/2021	5 Years	.00 0	Not Committed	Y Deposits -	Bank Banks	ABSA	Fixed	Monthly	3.50		1 456 293		11 701
	13 4081494682	7/1/20	5 6/30/2021	5 Years	.00 0	Not Committed	Y Deposits -	Bank Banks	ABSA	Fixed	Monthly	3.40		6 030 584		34 426 360
	14 62879341700	12/10/20	6/30/2021	5 Months	.00 0	Not Committed	Y Deposits -	Bank Banks	FNB	Fixed	Monthly	3.35		71 515 111	-10 502 028	
Fie	1796										,					



North West: J B Marks(NW405) - Investment Monitoring for 3rd Quarter ended 31 March 2021

Muni nvestment Investment No Ref No	Start Date	Planned End Date	Investment Term Term Number Unit	Commission Commission Paid Recipient		Capital Guarante	e Investment Type	Investment Group	Investment Institution	Type of Interest	Timing of Interest Payment	Interest Rate per Annum	Interest Accrued this Qrt	Balance at Begin of Qrt	Partial/Premature Withdrawal this Qrt	Investment Top Up this Qrt	Balance at End of Qrt
11	5/30/20	13 5/30/2022	9 Years	.00 0	Not Committed	N	Deposits - Bank	Banks	Other	Fixed	Monthly	9.34		62 602 080			62 602 080
2 2	1/7/20	20 1/10/2020	3 Days	.00 0	Not Committed	N	Deposits - Bank	Banks	NEDBANK	Fixed	Monthly	6.55	3 358 876	165 183 235			168 542 111
3 3	10/1/20	20 12/30/2020	3 Months	.00 0	Not Committed	N	Deposits - Bank	Banks	ABSA	Fixed	Monthly	4.60	10 615	14 116 314			14 126 929
4 4	10/2/20	20 12/31/2020	3 Months	.00 0	Not Committed	N	Deposits - Bank	Banks	Standard Bank	Fixed	Semi-annually	5.30	168 433	37 989 501			38 157 934
5 5	10/3/20	20 1/1/2021	3 Months	.00 0	Not Committed	N	Deposits - Bank	Banks	ABSA	Fixed	Annually	4.60	3 169	828 533			831 702

North West: Maquassi Hills(NW404) - Investment Monitoring for 3rd Quarter ended 31 March 2021

Muni Investment Investment No Ref No	Start Date	Planned End Date	Investment Term Term Number Unit	Commission Commission Paid Recipient	Committed	Capital Guarantee Investment Type	Investment Group	Investment Institution	Type of Interest	Timing of Interest Payment	Interest Rate per Annum	Interest Accrued this Qrt	Balance at Begin of Qrt	Partial/Premature Withdrawal this Qrt	Investment Top Up this Qrt	Balance at End of Qrt
1 2057750696	7/3/20	18 6/30/2021	2 Years	.00 0	Not Committed	N Deposits - Bank	Banks	ABSA	Fixed	Annually	7.86	27 940	360 000			387 940
2 58743	1/7/201	08 6/30/2021	13 Years	.00 0	Not Committed	N Securities - National Government	Other	OTHER	Variable	Annually	.00		9 366			9 366
3 55145	1/7/201	08 6/30/2021	13 Years	.00 0	Not Committed	N Securities - National Government	Other	OTHER	Variable	Annually	.00		11 405			11 405
4 36368	1/7/201	08 6/30/2021	13 Years	00.	Not Committed	N Securities - National Government	Other	OTHER	Variable	Annually	.00		69 405			69 405

North West: Dr Kenneth Kaunda(DC40) - Investment Monitoring for 3rd Quarter ended 31 March 2021

Muni			Investment							Timing of	Interest	Interest	Balance	Partial/Premature	Investment	Balance
Investment Investment	Start	Planned	Term Term	Commission Commission		Capital		Investment	Type of	Interest	Rate	Accrued	at Begin	Withdrawal	Top Up	at End
No Ref No	Date	End Date	Number Unit	Paid Recipient	Committed	Guarantee Investment Type	Investment Group	Institution	Interest	Payment	per Annum	this Qrt	of Qrt	this Qrt	this Qrt	of Qrt
037881061820																
1 _67	7/27/2020	2/12/2021	7 Months	0 00.	Self Imposed Committe	d Y Deposits - Bank	Banks	NEDBANK	Fixed	Quarterly	4.68	128 082	5 000 000	-5 128 082		
037881061820									-							
2 _68	7/27/2020	1/21/2021	6 Months	.00 0	Self Imposed Committe	d Y Deposits - Bank	Banks	NEDBANK	Fixed	Quarterly	4.11	41 663	10 000 000	-10 041 663		
037881061820	7/27/2020	5/21/2021	10 Months	.00 0	Self Imposed Committe	d Y Deposits - Bank	Banks	NEDBANK	Fixed	Quarterly	4.48		5 000 000			5 000 000
3 _69 038659190-	112112020	5/21/2021	10 Months	.00 0	Sell imposed Committee	d f Deposits - Bank	Danks	INEUDAINK	Fixed	Quarteriy	4.40		5 000 000			5 000 000
4 296	7/27/2020	2/12/2021	7 Months	.00 0	Self Imposed Committe	d Y Deposits - Bank	Banks	Standard Bank	Fixed	Quarterly	4.68	128 082	5 000 000	-5 128 082		
038659190-	112112020	LILLULI	1 Montelo	.00 0	Con imposed Commute	a i Deposito - Dank	Durino	Oldridai di Darin	T MOD	quarterry	4.00	120 002	0 000 000	-0 120 002		
5 297	7/27/2020	3/9/2021	8 Months	.00 0	Self Imposed Committe	d Y Deposits - Bank	Banks	Standard Bank	Fixed	Quarterly	4.74	438 103	15 000 000	-15 438 103		
038659190-																
6 298	7/27/2020	6/30/2021	11 Months	.00 0	Self Imposed Committe	d Y Deposits - Bank	Banks	Standard Bank	Fixed	Quarterly	4.95		30 000 000			30 000 000
038659190-																
7 300	12/15/2020	2/23/2021	2 Months	.00 0	Self Imposed Committe	d Y Deposits - Bank	Banks	Standard Bank	Fixed	Quarterly	4.38	41 952	5 000 000	-5 041 952		
038659190-																
8 301	12/15/2020	7/30/2021	7 Months	.00 0	Self Imposed Committe	d Y Deposits - Bank	Banks	Standard Bank	Fixed	Quarterly	4.76		20 000 000			20 000 000
038659190-																
9 302	12/15/2020		8 Months	0 00.	Self Imposed Committe		Banks	Standard Bank	Fixed	Quarterly	4.80		15 000 000			15 000 000
10 2079549235	12/15/2020		1 Months	.00 0	Self Imposed Committe	d Y Deposits - Bank	Banks	ABSA	Fixed	Quarterly	4.05	16 644	5 000 000	-5 016 644		
11 2079549235	12/15/2020	1/21/2021	1 Months	.00 0	Self Imposed Committe	d Y Deposits - Bank	Banks	ABSA	Fixed	Quarterly	4.06	20 578	5 000 000	-5 020 578		
12 74879876108	12/15/2020	5/21/2021	5 Months	.00 0	Self Imposed Committe	d Y Deposits - Bank	Banks	FNB	Fixed	Quarterly	4.05		5 000 000			5 000 000
13 74879876984	12/15/2020	4/30/2021	4 Months	.00 0	Self Imposed Committe	d Y Deposits - Bank	Banks	FNB	Fixed	Quarterly	4.46		10 000 000			10 000 000

Northern Cape: Joe Morolong(NC451) - Investment Monitoring for 3rd Quarter ended 31 March 2021

Muni Investment Investment No Ref No	Start Date 7/1/2020	Planned End Date	Investment Term Term Number Unit 12 Months	Commission Commission Paid Recipient	Committed Not Committed	Capital Guarante	e Investment Type Deposits - Bank	Investment Group Banks	Investment Institution ABSA	Type of Interest Fixed	Timing of Interest Payment Monthly	Interest Rate per Annum 1.00	Interest Accrued this Qrt 1 161	Balance at Begin of Qrt 366 755	Partial/Premature Withdrawal this Qrt	Investment Top Up this Qrt	Balance at End of Qrt 367 916
2 3	7/1/2020		12 Months	.00.0	Not Committed		Deposits - Bank	Banks	Standard Bank	Fixed	Monthly	1.00	8	5 834			5 842
3 4	7/1/2020		12 Months	.00 0	Not Committed	N	Deposits - Bank	Banks	NEDBANK	Fixed	Monthly	1.00	14	1 773			1 787
4 5	7/1/2020	6/30/2021	12 Months	.00 0	Not Committed	N	Deposits - Bank	Banks	Standard Bank	Fixed	Monthly	1.00	986	307 346			308 332
5 6	7/1/2020	6/30/2021	12 Months	.00 0	Not Committed	N	Deposits - Bank	Banks	Standard Bank	Fixed	Monthly	1.00	1 093	125 056			126 149
67	7/1/2020	6/30/2021	12 Months	.00 0	Not Committed	N	Deposits - Bank	Banks	ABSA	Fixed	Monthly	1.00	121 069	11 113 360			11 234 429
78	7/1/2020	6/30/2021	12 Months	.00 0	Not Committed	N	Deposits - Bank	Banks	ABSA	Fixed	Monthly	1.00	1 444	161 665			163 109
8 10	7/1/2020	6/30/2021	12 Months	.00 I	Not Committed	N	Deposits - Bank	Banks	ABSA	Fixed	Monthly	1.00	254 313	23 344 400			23 598 713
9 11	7/1/2020	6/30/2021	12 Months	.00 0	Not Committed	N	Deposits - Bank	Banks	NEDBANK	Fixed	Monthly	1.00					

Northern Cape: John Taolo Gaetsewe(DC45) - Investment Monitoring for 3rd Quarter ended 31 March 2021

043463353- 2 007 7/10 043463353- 4 017 7/21 048463353- 5 018 7/21 048463353- 6 019 7/21 048463353- 7 020 7/21 048463353-	119/2018 3/31/202 110/2019 7/1/202 121/2020 3/31/202 121/2020 9/21/202 121/2020 9/21/202 121/2020 9/22/202 121/2020 9/22/202 121/2020 10/22/202 121/2020 11/23/202	20 1 Years 21 8 Months 20 2 Months 20 2 Months 20 3 Months	0 00. 0 00. 0 00. 0 00. 0 00.	Legally Committed Y Legally Committed Y Legally Committed Y Legally Committed Y Legally Committed Y Legally Committed Y	Deposits - Bank Deposits - Bank Deposits - Bank Deposits - Bank Deposits - Bank	Banks Banks Banks Banks Banks	Standard Bank Standard Bank Standard Bank Standard Bank	Variable Variable Fixed Fixed	Monthly Monthly Monthly Monthly	6.40 .00 3.75	152 27 490	17 515 3 555 130	-1 800 000		17 667 1 782 620
2 007 7/10 048463353- 3 016 7/21 048463353- 4 017 7/21 048463353- 5 018 7/21 048463353- 6 019 7/21 048463353- 7 020 7/21 048463353-	21/2020 3/31/202 21/2020 9/21/202 21/2020 9/22/202 21/2020 10/22/202	21 8 Months 20 2 Months 20 2 Months 20 3 Months	000. 000. 000.	Legally Committed Y Legally Committed Y Legally Committed Y	Deposits - Bank Deposits - Bank	Banks Banks	Standard Bank	Fixed	Monthly	3.75	27 490	3 555 130	-1 800 000		1 782 620
3 016 7/21/ 048463353- 4 017 7/21/ 048463355- 5 018 7/21/ 048463353- 6 019 7/21/ 048463353- 7 020 7/21/ 048463353-	21/2020 9/21/202 21/2020 9/22/202 21/2020 10/22/202	20 2 Months 20 2 Months 20 3 Months	00. 00.	Legally Committed Y Legally Committed Y	Deposits - Bank	Banks					27 490	3 555 130	-1 800 000		1 782 620
4 017 7/21) 048463353- 5 018 7/21) 048463353- 6 019 7/21) 048463353- 7 020 7/21) 048463353-	21/2020 9/22/202 21/2020 10/22/202	20 2 Months 20 3 Months	.00 0	Legally Committed Y			Standard Bank	Fixed	Monthly						
5 018 7/21) 048463353- 6 019 7/21) 048463353- 7 020 7/21) 048463353-	/21/2020 10/22/202	20 3 Months			Deposits - Bank	Panka			monuny	.00					
6 019 7/21/ 048463353- 7 020 7/21/ 048463353-			.00 0	Legally Committed Y		Danks	Standard Bank	Fixed	Monthly	.00					
7 020 7/21/ 048463353-	21/2020 11/23/202	20 4 Months			Deposits - Bank	Banks	Standard Bank	Fixed	Monthly	.00					
		, montais	00.	Legally Committed Y	Deposits - Bank	Banks	Standard Bank	Fixed	Monthly	.00					
048463353-	8/4/2020 3/31/202	21 7 Months	.00 0	Legally Committed Y	Deposits - Bank	Banks	Standard Bank	Variable	Monthly	3.75	10 623	1 978 669	-1 743 560	1 650 000	1 895 732
	/11/2020 3/31/202	21 7 Months	.00 0	Legally Committed Y	Deposits - Bank	Banks	Standard Bank	Variable	Monthly	3.75	6 975	862 391	-755 517	600 000	713 849
	9/9/2020 3/31/202	21 6 Months	.00 0	Legally Committed Y	Deposits - Bank	Banks	Standard Bank	Variable	Monthly	3.50	2 454	252 720	-22 425	750 000	982 749
	9/9/2020 3/31/202	21 6 Months	.00 0	Legally Committed Y	Deposits - Bank	Banks	Standard Bank	Fixed	Monthly	3.50	5 247	729 576	-282 479		452 344
	/22/2020 3/31/202	21 6 Months	.00 0	Legally Committed Y	Deposits - Bank	Banks	Standard Bank	Fixed	Monthly	3.50	4 635	574 489	-81 751		497 373
	/23/2020 1/21/202	21 4 Months	.00 0	Legally Committed Y	Deposits - Bank	Banks	Standard Bank	Fixed	Monthly	3.86	79 846	6 300 000	-6 379 846		
	/17/2020 3/31/202	21 3 Months	.00 0	Legally Committed Y	Deposits - Bank	Banks	Standard Bank	Fixed	Monthly	3.50	41 313	4 773 400			4 814 713
	/18/2020 2/23/202	21 2 Months	.00 0	Legally Committed Y	Deposits - Bank	Banks	Standard Bank	Fixed	Monthly	4.38	50 594	6 300 000	-6 350 594		
	/18/2020 4/21/202	21 4 Months	.00 0	Legally Committed Y	Deposits - Bank	Banks	Standard Bank	Fixed	Monthly	4.55				6 300 000	6 300 000
	/18/2020 6/28/202	21 6 Months	.00 0	Legally Committed Y	Deposits - Bank	Banks	Standard Bank	Fixed	Monthly	4.72				5 000 000	5 000 000
	26/2021 3/31/202	21 6 Days	.00 0	Legally Committed Y	Deposits - Bank	Banks	Standard Bank	Fixed	Monthly	3.50	2 397			5 000 000	5 002 397
19 3/000059 3/29/	/29/2021 5/21/202		.00 0	Legally Committed Y	Deposits - Bank	Banks	NEDBANK	Fixed	Monthly	4.18	4 329			6 300 000	6 304 329
20 2079752418 3/30/ igures	30/2021 6/23/202	21 2 Months	00.0	Legally Committed Y	Deposits - Bank	Banks	ABSA	Fixed	Monthly	4.32	746			6 300 000	6 300 746

at 2021/05/05

Northern Cape: Kamiesberg(NC064) - Investment Monitoring for 3rd Quarter ended 31 March 2021

Muni			Investment							Timing of	Interest	Interest	Balance	Partial/Premature	Investment	Balance
Investment Investment	Start	Planned	Term Term	Commission Commission		Capital		Investment	Type of	Interest	Rate	Accrued	at Begin	Withdrawal	Top Up	at End
No Ref No	Date	End Date	Number Unit	Paid Recipient	Committed	Guarantee Investment Typ	 Investment Group 	Institution	Interest	Payment	per Annum	this Qrt	of Qrt	this Qrt	this Qrt	of Qrt
1 9228434	7/1/2	020 6/30/2021	12 Months	.00 0	Legally Committe	ed Y Deposits - Bank	Other	06	Fixed	Monthly	6.70					
Elauroo																

Northern Cape: Karoo Hoogland(NC066) - Investment Monitoring for 3rd Quarter ended 31 March 2021

Muni Investment Investment No Ref No	Start Date	Planned End Date	Investment Term Term Number Unit	Commission Commission Paid Recipient	Committed	Capital Guarante	e Investment Type	Investment Group	Investment Institution	Type of Interest	Timing of Interest Payment	Interest Rate per Annum	Interest Accrued this Qrt	Balance at Begin of Qrt	Partial/Premature Withdrawal this Qrt	Investment Top Up this Qrt	Balance at End of Qrt
11	7/1/20	18 12/31/2099	81 Years	.00 0	Not Committed	Y	Deposits - Bank	Banks	Standard Bank	Variable	Monthly	6.60					
2 5	7/1/20	18 12/31/2099	81 Years	.00 0	Not Committed	Y	Deposits - Bank	Banks	Standard Bank	Variable	Monthly	5.50	7 456	851 604	-3 270 694	2 718 000	306 366
36	7/1/20	18 12/31/2099	81 Years	.00 0	Not Committed	Y	Deposits - Bank	Banks	ABSA	Variable	Monthly	7.00	1	1 001			1 002
47	4/1/20	15 12/31/2099	84 Years	.00 0	Not Committed	Y	Deposits - Bank	Banks	Standard Bank	Variable	Monthly	1.75	14 927	1 757 479	-1 700 000	5 000 000	5 072 406
5 10	7/1/20	18 12/31/2099	81 Years	.00 0	Not Committed	Y	Deposits - Bank	Banks	ABSA	Variable	Monthly	6.50	1 221	495 177			496 398

Northern Cape: Kareeberg(NC074) - Investment Monitoring for 3rd Quarter ended 31 March 2021

Muni			Investment							Timing of	Interest	Interest	Balance	Partial/Premature	Investment	Balanc
	Start	Planned	Term Term	Commission Commission		Capital		Investment	Type of	Interest	Rate	Accrued	at Begin	Withdrawal	Top Up	at En
	Date	End Date	Number Unit	Paid Recipient		Suarantee Investment Type	Investment Group	Institution	Interest	Payment	per Annum	this Qrt	of Qrt	this Qrt	this Qrt	of Qr
1 CRR	7/1/2020		12 Months	.00 0	Self Imposed Committed Y		Banks	Standard Bank	Fixed	Monthly	.00	147 910	11 347 812	-147 910		11 347 81
2 Housing fund Job creation	7/1/2020	0 6/30/2021	12 Months	0 00.	Self Imposed Committed Y	f Deposits - Bank	Banks	ABSA	Fixed	Monthly	6.00	578	51 602			52 18
3 de Bult	7/1/2020	0 6/30/2021	12 Months	.00 0	Self Imposed Committed Y	/ Deposits - Bank	Banks	ABSA	Fixed	Monthly	6.00	585	52 210			52 79
4 Land dev	7/1/2020	0 6/30/2021	12 Months	0 00.	Self Imposed Committed Y	Deposits - Bank	Banks	ABSA	Fixed	Monthly	6.00	251	22 418			22 66
5 Land dev VWV	7/1/2020	0 6/30/2021	12 Months	.00 0	Self Imposed Committed Y	Deposits - Bank	Banks	ABSA	Fixed	Monthly	6.00	229	20 450			20 67
6 Land dev VB	7/1/2020	0 6/30/2021	12 Months	.00 0	Self Imposed Committed Y		Banks	ABSA	Fixed	Monthly	6.00	438	39 097			39 53
7 Burg B	7/1/2020	0 6/30/2021	12 Months	.00 0	Self Imposed Committed Y	Deposits - Bank	Banks	Standard Bank	Fixed	Monthly	.00	174	20 944	-174		20 94
8 RBIG	8/1/2020	0 6/30/2021	11 Months	.00 0	Self Imposed Committed Y	Deposits - Bank	Banks	ABSA	Fixed	Monthly	.00	358 462	33 033 036	-1 248 788		32 142 71
9 CMIP Kwagga	7/1/2020	0 6/30/2021	12 Months	.00 0	Self Imposed Committed Y	Deposits - Bank	Banks	ABSA	Fixed	Monthly	6.00	9	817			82
10 MIG San	7/1/2020	0 6/30/2021	12 Months	.00 0	Self Imposed Committed Y	Deposits - Bank	Banks	Standard Bank	Fixed	Monthly	.00	1 957	184 441	-1 957		184 44
11 Electricity	7/1/2020	0 6/30/2021	12 Months	.00 0	Self Imposed Committed Y	O Deposits - Bank	Banks	ABSA	Fixed	Monthly	6.00	527	47 034	-527		47 03
12 Water serv	7/1/2020	0 6/30/2021	12 Months	.00 0	Self Imposed Committed Y	Deposits - Bank	Banks	ABSA	Fixed	Monthly	6.00	49	4 393	-49		4 39
13 CMIP 301	7/1/2020	0 6/30/2021	12 Months	.00 0	Self Imposed Committed Y	O Deposits - Bank	Banks	ABSA	Fixed	Monthly	6.00	54	4 823			4 87
14 Paving	7/1/2020	0 6/30/2021	12 Months	.00 0	Self Imposed Committed Y	/ Deposits - Bank	Banks	ABSA	Fixed	Monthly	6.00	355	31 792			32 14
15 Cvn Lotto	7/1/2020	0 6/30/2021	12 Months	.00 0	Self Imposed Committed Y	O Deposits - Bank	Banks	ABSA	Fixed	Monthly	6.00	27	2 439			2 46
16 VB Lotto	7/1/2020	0 6/30/2021	12 Months	.00 0	Self Imposed Committed Y	O Deposits - Bank	Banks	ABSA	Fixed	Monthly	6.00	482	43 066			43 54
17 FMG	8/1/2020	0 6/30/2021	11 Months	.00 0	Self Imposed Committed Y	f Deposits - Bank	Banks	ABSA	Fixed	Monthly	.00		2 010 017	-558 444		1 451 57
18 oordrag sub Skoonmaak	7/1/2020	0 6/30/2021	12 Months	.00 0	Self Imposed Committed Y	/ Deposits - Bank	Banks	ABSA	Fixed	Monthly	6.00	2 052	182 663			184 71
19 VB	7/1/2020	0 6/30/2021	12 Months	.00 0	Self Imposed Committed Y	Deposits - Bank	Banks	ABSA	Fixed	Monthly	6.00	385	34 392			34 7
20 VAT retention	7/1/2020	0 6/30/2021	12 Months	.00 0	Self Imposed Committed Y	O Deposits - Bank	Banks	ABSA	Fixed	Monthly	6.00	179	15 950			16 12
21 EPWP	8/1/2020	0 6/30/2021	11 Months	.00 0	Self Imposed Committed Y	/ Deposits - Bank	Banks	ABSA	Fixed	Annually	.00		258 000	-150 519	792 000	899 48
22 MIG San Jeugontwikkeli	7/1/2020	0 6/30/2021	12 Months	.00 0	Self Imposed Committed Y	/ Deposits - Bank	Banks	ABSA	Fixed	Monthly	.00	90 925	1 317 846	-175 040	2 918 000	4 151 73
23 ng	7/1/2020	0 6/30/2021	12 Months	.00 0	Self Imposed Committed Y	Deposits - Bank	Banks	ABSA	Fixed	Annually	.00		93 632			93 63
24 verlof	7/1/2020		12 Months	.00 0	Self Imposed Committed Y		Banks	ABSA	Fixed	Annually	.00		2 298 854	-638 066		1 660 78
25 Medies		0 6/30/2021	12 Months	.00 0	Self Imposed Committed Y		Banks	ABSA	Fixed	Annually	.00		2 000 000			2 000 00
26 Retensie	7/1/2020		12 Months	.00 0	Self Imposed Committed Y		Banks	ABSA	Fixed	Monthly	.00	6 122	887 112	-168 981		724 25
27 Alg		0 6/30/2021	12 Months	.00 0	Self Imposed Committed Y		Banks	ABSA	Fixed	Annually	.00		12 200 000			12 200 00
28 General		0 6/30/2021	12 Months	.00 0	Self Imposed Committed Y		Banks	ABSA	Fixed	Monthly	00					
29 Algemeen	7/1/2020		12 Months	.00 0	Self Imposed Committed Y		Banks	ABSA	Fixed	Monthly	.00	47 4 19	5 485 984	-3 042 810	2 700 000	5 190 5
30 INEP	8/1/2020		11 Months	.00 0	Self Imposed Committed Y		Banks	ABSA	Fixed	Monthly	.00		330 000			330.00
31 WSIG	8/1/2020		11 Months	.00 0	Self Imposed Committed Y		Banks	Standard Bank	Variable	Monthly	.00		7 500 000	-691 945	2 500 000	9 308 05
32 RBIG Nedbank			3 Months	.00 0	Self Imposed Committed Y		Banks	ABSA	Variable	Monthly	00				28 776 000	28 776 00

Northern Cape: Renosterberg(NC075) - Investment Monitoring for 3rd Quarter ended 31 March 2021

Muni			Investment							Timing of	Interest	Interest	Balance	Partial/Premature	Investment	Balance
Investment Investment	Start	Planned	Term Term	Commission Commission		Capital		Investment	Type of	Interest	Rate	Accrued	at Begin	Withdrawal	Top Up	at End
No Ref No	Date	End Date	Number Unit	Paid Recipient	Committed	Guarantee Investment Type	Investment Group	Institution	Interest	Payment	per Annum	this Qrt	of Qrt	this Qrt	this Qrt	of Qrt
1 48480371001	1/1/20	21 3/31/2021	1 Months	.00 0	Legally Committee	d Y Deposits - Bank	Banks	Standard Bank	Variable	Monthly	.07	9 558		-5 424 226	5 451 558	36 890
2 48480371002	1/1/20	21 3/31/2021	1 Months	.00 0	Legally Committee	d Y Deposits - Bank	Banks	Standard Bank	Variable	Monthly	.07	20 496		-20 000		496
3 48480371003	1/1/20	21 3/31/2021	1 Months	.00 0	Legally Committee	d Y Deposits - Bank	Banks	Standard Bank	Variable	Monthly	.07			-2 300 000	14 937 000	12 637 000
4 48480371004	1/1/20	21 3/31/2021	1 Months	.00 0	Legally Committee	d Y Deposits - Bank	Banks	Standard Bank	Variable	Monthly	.07					
5 48480371005	1/1/20	21 3/31/2021	1 Months	.00 0	Legally Committee	d Y Deposits - Bank	Banks	Standard Bank	Variable	Monthly	.07	186 750		-153 000	300 000	333 750
6 48480371006	1/1/20	21 3/31/2021	1 Months	.00 0	Legally Committee	d Y Deposits - Bank	Banks	Standard Bank	Variable	Monthly	.07					
7 48480371007	1/1/20	21 3/31/2021	1 Months	.00 0	Legally Committee	d Y Deposits - Bank	Banks	Standard Bank	Variable	Monthly	.07					

Northern Cape: Thembelihle(NC076) - Investment Monitoring for 3rd Quarter ended 31 March 2021

Muni			Investment								Timing of	Interest	Interest	Balance	Partial/Premature	Investment	Balance
Investment Investment	Start	Planned	Term Term	Commission Commission		Capital			Investment	Type of	Interest	Rate	Accrued	at Begin	Withdrawal	Top Up	at End
No Ref No	Date	End Date	Number Unit	Paid Recipient	Committed	Guarante	Investment Type	Investment Group	Institution	Interest	Payment	per Annum	this Qrt	of Qrt	this Qrt	this Qrt	of Qrt
1 048871672	7/1/2	020 7/31/2020	30 Days	.00 0	Not Committed	N	Deposits - Bank	Banks	Standard Bank	Fixed	Monthly	2.65		5 016 203	-8 834 380	7 483 797	3 665 620
Figures																	

Northern Cape: Pixley Ka Seme (NC)(DC7) - Investment Monitoring for 3rd Quarter ended 31 March 2021

	Date	Planned End Date	Investment Term Term Number Unit	Commission Commission Paid Recipient	Committed	Capital Guarantee Investment Type	Investment Group	Investment Institution	Type of Interest	Timing of Interest Payment	Interest Rate per Annum	Interest Accrued this Qrt	Balance at Begin of Qrt	Partial/Premature Withdrawal this Qrt	Investment Top Up this Qrt	Balance at End of Qrt
0488725 1 002 0488725	7/1/2	020 6/30/2021	12 Months	.00 0	Not Committed	N Deposits - Bank	Banks	Standard Bank	Fixed	Monthly	5.50	343 927	10 759 704	-12 941 326	11 764 651	9 926 956
2 003		020 6/30/2021	12 Months	.00 0	Not Committed	N Deposits - Bank	Banks	Standard Bank	Fixed	Monthly	5.50	330 505	11 320	-40 105 875	55 142 000	15 377 950

Northern Cape: !Kai! Garib(NC082) - Investment Monitoring for 3rd Quarter ended 31 March 2021

	Start Date	Planned End Date	Investment Term Term Number Unit	Commission Commission Paid Recipient		Capital Guarantee Inve	estment Type	Investment Group	Investment Institution	Type of Interest	Timing of Interest Payment	Interest Rate per Annum	Interest Accrued this Qrt	Balance at Begin of Qrt	Partial/Premature Withdrawal this Qrt	Investment Top Up this Qrt
1 9117271903	7/1/201		12 Months	0 00.	Not Committed			Banks	ABSA	Fixed	Monthly	6.00	34 576	1 594	-87 213 721	95 850 000
2 62006983094	7/1/201	8 6/30/2019	12 Months	.00 0	Not Committed	N Dep	posits - Bank	Banks	FNB	Fixed	Monthly	6.00		1 676		
3 53355021	7/1/201	8 6/30/2019	12 Months	.00 0	Legally Committed	N Dep	posits - Bank	Banks	Standard Bank	Fixed	Monthly	6.00		318 593		
4 48643270-002	7/1/201	8 6/30/2019	12 Months	.00 0	Legally Committed	N Dep	posits - Bank	Banks	Standard Bank	Fixed	Monthly	6.00	49 829	21 813	-8 000 000	8 000 000
5 48904295-004	7/1/201	8 6/30/2019	12 Months	.00 0	Not Committed	N Dep	posits - Bank	Banks	Standard Bank	Fixed	Monthly	6.00		59 930		
6 11665522	7/1/201	8 6/30/2019	12 Months	.00 0	Not Committed	N Dep	posits - Bank	Insurance Companies and Private Pension Funds	Old Mutual	Fixed	Monthly	6.00		66 978		



Northern Cape: !Kheis(NC084) - Investment Monitoring for 3rd Quarter ended 31 March 2021

Muni Investment Investment No Ref No	Start Date	Planned End Date	Investment Term Term Number Unit	Commission Commission Paid Recipient	Committed	Capital Guarante	e Investment Type	Investment Group	Investment Institution	Type of Interest	Timing of Interest Payment	Interest Rate per Annum	Interest Accrued this Qrt	Balance at Begin of Qrt	Partial/Premature Withdrawal this Qrt	Investment Top Up this Qrt
1 62150559486	1/1/202	1 3/31/2021	3 Months	.00 0	Legally Committed	N	Securities - National Government	Banks	FNB	Variable	Quarterly	5.15	4 268	-30 108 742	31 220 000	59 941
3 62102417567	1/1/202	1 3/31/2021	3 Months	.00 0	Legally Committed	N	Securities - National Government	Banks	FNB	Variable	Quarterly	5.15	355 561	-7 830 438	16 390 000	56 164
4 62304432123	1/1/202	1 3/31/2021	3 Months	.00 0	Not Committed	N	Deposits - Bank	Banks	FNB	Variable	Quarterly	5.15	82		1 000	
5 62304431828	1/1/202	1 3/31/2021	3 Months	.00 0	Legally Committed	N	Deposits - Public Investment Commissioners	Banks	FNB	Variable	Quarterly	5.15	106 715	-51 000		1 266
6 62364746580	1/1/202	1 3/31/2021	3 Months	.00 0	Legally Committed	N	Securities - National Government	Banks	FNB	Variable	Quarterly	5.15	152 206	-335 172	783 722	1 111
7 71129793876	1/1/202	1 3/31/2021	3 Months	.00 0	Self Imposed Committee	N	Deposits - Bank	Banks	FNB	Fixed	Quarterly	5.15	122 561			8 824
8 71197351979	1/1/202	1 3/31/2021	3 Months	.00 0	Self Imposed Committee	N	Deposits - Bank	Banks	FNB	Fixed	Quarterly	5.15				



Northern Cape: Tsantsabane(NC085) - Investment Monitoring for 3rd Quarter ended 31 March 2021

Muni Investment Investment No Ref No 1 2070317223 2 5485291160	Date 1/7/202	Planned End Date 0 6/30/2021	Investment Term Term Number Unit 1 Years 18 Months	Commission Commission Paid Recipient .00 0	Committed Self Imposed Committed Self Imposed Committed		Investment Group Banks Banks	Investment Institution ABSA Standard Bank	Type of Interest Fixed Fixed	Timing of Interest Payment Annually Monthly	Interest Rate per Annum 8.03 2.60	Interest Accrued this Qrt 14 879	Balance at Begin of Qrt 8 260 055 1 611 383	Partial/Premature Withdrawal this Qrt -2 110 257	Investment Top Up this Qrt 6 869 000	Balance at End of Qrt 8 260 055 6 385 005
3 5485291160 4 4845997600 5 7475389016 6 4845997600	4 2/7/202 7 4/7/202	1 6/30/2021 0 7/3/2021	18 Months 5 Months 16 Months 18 Months	0 00. 0 00. 0 00. 0 00.	Self Imposed Committed Self Imposed Committed Self Imposed Committed Self Imposed Committed	Y Deposits - Bank Y Deposits - Bank	Banks Banks Banks Banks	Standard Bank Standard Bank FNB Standard Bank	Fixed Fixed Fixed Fixed	Annually Monthly Monthly Monthly	6.70 5.75 5.75 5.75	1 889 5 351 273 3 860	223 986 50 424 464 949	-10 925 -80 500	1 550 000	214 950 1 555 351 50 697 388 309

Northern Cape: Magareng(NC093) - Investment Monitoring for 3rd Quarter ended 31 March 2021

Muni			Investment							Timing of	Interest	Interest	Balance	Partial/Premature	Investment	Balance
Investment Investment	Start	Planned	Term Term	Commission Commission		Capital		Investment	Type of	Interest	Rate	Accrued	at Begin	Withdrawal	Top Up	at End
No Ref No	Date	End Date	Number Unit	Paid Recipient	Committed	Guarantee Investment Type	Investment Group	Institution	Interest	Payment	per Annum	this Qrt	of Qrt	this Qrt	this Qrt	of Qrt
1 9351945669	1/15/20	21 3/31/2021	2 Months	.00 0	Legally Committe	ed Y Deposits - Bank	Banks	ABSA	Fixed	Monthly	.00	23 500	109 005	-1 000 075	12 061 000	11 193 430
Figures																

Finalised as at 2021/05/05

Northern Cape: Sol Plaatje(NC091) - Investment Monitoring for 3rd Quarter ended 31 March 2021

Muni Investment Investment No Ref No	Start Date	Planned End Date	Investment Term Term Number Unit	Commission Commission Paid Recipient		Capital Guarantee Investment Type	Investment Group	Investment Institution	Type of Interest	Timing of Interest Payment	Interest Rate per Annum	Interest Accrued this Qrt	Balance at Begin of Qrt	Partial/Premature Withdrawal this Qrt	Investment Top Up this Qrt	Balance at End of Qrt
1 20-6295-4443	6/26/202	0 6/28/2021	1 Years	.00 0	Legally Committed	d Deposits - Bank	Banks	ABSA	Fixed	Annually	6.51		7 270 926			7 270 926
2 48466271-078			1 Years	.00 0	Legally Committed			Standard Bank	Fixed	Annually	4.03		20 973 203			20 973 203
3 20-7914-3231	3/29/202	1 6/28/2021	3 Months	.00 0	Legally Committed Y	/ Deposits - Bank	Banks	ABSA	Fixed	Monthly	3.46				105 007	105 007

Northern Cape: Frances Baard(DC9) - Investment Monitoring for 3rd Quarter ended 31 March 2021

Muni			Investment							Timing of	Interest	Interest	Balance	Partial/Premature	Investment	Balance
Investment Investment	Start	Planned	Term Term	Commission Commission		Capital		Investment	Type of	Interest	Rate	Accrued	at Begin	Withdrawal	Top Up	at End
No Ref No	Date	End Date	Number Unit	Paid Recipient		Guarantee Investment Type	Investment Group	Institution	Interest	Payment	per Annum	this Qrt	of Qrt	this Qrt	this Qrt	of Qrt
1 9313877406 7662011402/0	3/1/202	21 3/31/2021	1 Months	0 00.	Not Committed	N Deposits - Bank	Banks	ABSA	Fixed	Monthly	2.95	37 516		-6 788 251	15 751 660	9 000 925
2 00107 048472468-	3/1/202	21 3/31/2021	1 Months	0 00.	Not Committed	N Deposits - Bank	Banks	NEDBANK	Fixed	Monthly	3.35	73 975	9 000 000	-11 073 975	12 000 000	10 000 000
3 138	3/1/202	21 3/31/2021	1 Months	.00 0	Not Committed	N Deposits - Bank	Banks	Standard Bank	Fixed	Monthly	3.75	52 551	2 000 000	-52 551	10 500 000	12 500 000
4 62739184688	3/1/202	21 3/31/2021	1 Months	.00 0	Not Committed	N Deposits - Bank	Banks	FNB	Fixed	Monthly	3.35	73 975	5 000 000	-3 073 975	14 000 000	16 000 000
5 74858904384	11/6/202	3/5/2021	4 Months	.00 0	Not Committed	N Deposits - Bank	Banks	FNB	Fixed	Monthly	3.91	149 437	15 000 000	-149 437		15 000 000
6 2079269332	6/24/202	6/24/2021	1 Years	.00 0	Not Committed	N Deposits - Bank	Banks	ABSA	Fixed	Monthly	6.51		8 300 000			8 300 000
7 2079300023 7662011402/0	11/6/202	20 3/5/2021	4 Months	.00 0	Not Committed		Banks	ABSA	Fixed	Monthly	3.52	62 781	7 000 000	-62 781		7 000 000
8 00151 048472468-	11/13/202	20 3/12/2021	4 Months	0 00.	Not Committed	N Deposits - Bank	Banks	NEDBANK	Fixed	Monthly	3.77	96 058	10 000 000	-96 058		10 000 000
9 153 048472468-	11/10/202	20 3/10/2021	4 Months	0 00.	Not Committed	N Deposits - Bank	Banks	Standard Bank	Fixed	Monthly	3.91	278 664	28 000 000	-28 278 664		
10 154	11/13/202	0 3/12/2021	4 Months	.00 0	Not Committed	N Deposits - Bank	Banks	Standard Bank	Fixed	Monthly	3.91	99 523	10 000 000	-99 523		10 000 000
11 74879142559 7662011402/0	12/9/202	4/8/2021	4 Months	0 00.	Not Committed	N Deposits - Bank	Banks	FNB	Fixed	Monthly	4.43	80 104	10 000 000	-80 104		10 000 000
12 00152 7662011042/0			4 Months	0 00.	Not Committed		Banks	NEDBANK	Fixed	Monthly	4.20	79 397	10 000 000	-79 397		10 000 000
13 00153	12/9/202		4 Months	.00 0	Not Committed	N Deposits - Bank	Banks	NEDBANK	Fixed	Monthly	4.20	79 397	10 000 000	-79 397		10 000 000
14 2079269333	3/17/202	21 7/15/2021	4 Months	.00 00.	Not Committed	N Deposits - Bank	Banks	ABSA	Fixed	Monthly	4.50	57 329		-57 329	15 000 000	15 000 000
15 74891841098 7662011402/0	3/17/202	21 7/15/2021	4 Months	0 00.	Not Committed	N Deposits - Bank	Banks	FNB	Fixed	Monthly	4.43	30 100		-30 100	8 000 000	8 000 000
16 00154 048472468-	3/12/202	21 7/9/2021	4 Months	0 00.	Not Committed	N Deposits - Bank	Banks	NEDBANK	Fixed	Monthly	4.30	36 521		-36 521	10 000 000	10 000 000
17 155 048472468-	3/12/202	21 7/9/2021	4 Months	0 00.	Not Committed	N Deposits - Bank	Banks	Standard Bank	Fixed	Monthly	4.38	37 166		-37 166	10 000 000	10 000 000
18 156	3/17/202	21 7/15/2021	4 Months	.00 0	Not Committed	N Deposits - Bank	Banks	Standard Bank	Fixed	Monthly	4.40	29 903		-29 903	8 000 000	8 000 000

Western Cape: Cape Town(CPT) - Investment Monitoring for 3rd Quarter ended 31 March 2021

Muni nvestment Investment No Ref No	Start Date	Planned End Date	Investment Term Term Number Unit	Commission Commission Paid Recipient		Capital Guarantee Investment Type	Investment Group	Investment Institution	Type of Interest	Timing of Interest Payment	Interest Rate per Annum	Interest Accrued this Qrt	Balance at Begin of Qrt	Partial/Premature Withdrawal this Ort	Investment Top Up this Qrt
1 100501	7/1/2019		3 Years	.00 Not applicable	Legally Committed		Other	Stanlib Asset Managers	Variable	Monthly	4.38	7 506 500	709 482 097	una Qirt	una Que
2 100502	7/1/2019		3 Years	.00 Not applicable	Legally Committed		Other	ABSA Asset Management	Variable	Monthly	4.55	6 015 928	741 433 722		
3 100504	7/1/2019		3 Years	.00 Not applicable	Legally Committed		Other	Futuregrwth Asset Management	Variable	Monthly	4.25	7 417 512	722 956 393		
4 100505	7/1/2019		3 Years	.00 Not applicable	Legally Committed		Other	Prescient Investment Management	Variable	Monthly	4.71	7 297 342	730 180 565		
5 100506	7/1/2019		3 Years	.00 Not applicable	Legally Committed		Other	Sanlam Investment Management	Variable	Monthly	4.96	8 159 708	753 421 336		
6 100507	7/1/2019		3 Years	.00 Not applicable	Legally Committed		Other	Taguanta Asset Management	Variable	Monthly	4.72	8 794 154	745 131 087		
7 100508	7/1/2019		3 Years	.00 Not applicable	Legally Committed		Other	Coronation Asset Management	Variable	Monthly	4.59	6 112 155	564 419 006		
8 100509	7/1/2019		3 Years	.00 Not applicable	Legally Committed		Other	Investec Asset Management	Variable	Monthly	4.94	7 656 380	655 558 716		
9 100510	7/1/2019		3 Years	.00 Not applicable	Legally Committed		Other	Kagiso Asset Management	Variable	Monthly	4.98	8 848 812	741 173 533		
10 100511	7/1/2019		3 Years	.00 Not applicable	Legally Committed		Other	Vunani Asset Management	Variable	Monthly	4.79	4 624 057	556 467 744		
51 9316676360	1/1/202		1 Years	.00 Not applicable	Legally Committed		Other	ABSA MONEY MARKET	Variable	Monthly	4.04	184 194	19 254 884	-10 750 000	
462097 1008															
52 45	1/1/202	3/31/2021	1 Years	.00 Not applicable	Legally Committed	Y Deposits - Bank	Other	INVESTEC CORPORATE MONEY MARKET	Variable	Monthly	4.34	174 497	18 257 805	-7 499 999	
03_78815440															
53 7_000105	1/1/202	3/31/2021	1 Years	.00 Not applicable	Legally Committed	Y Deposits - Bank	Other	NEDBANK	Variable	Monthly	3.40	1	75		
800167964_8															
54 19631 1452 027 90	1/1/202	1 3/31/2021	1 Years	.00 Not applicable	Legally Committed	Y Deposits - Bank	Other	NEDGROUP MONEY MARKET NEDGROUP CORPORATE MONEY	Variable	Monthly	4.18	111 188	10 502 798	-1 000 000	
55 8292731	1/1/202	3/31/2021	1 Years	.00 Not applicable	Legally Committed	Y Deposits - Bank	Other	MARKET	Variable	Monthly	5.32	128 095	17 932 428	-11 000 000	
56 551436367	1/1/202		1 Years	.00 Not applicable	Legally Committed		Other	STANLIB MONEY MARKET	Variable	Monthly	5.48	162 655	18 149 555	-8 250 000	
57 4073731246	1/1/202		1 Years	.00 Not applicable	Legally Committed		Other	ABSA TREASURY	Variable	Monthly	.00	-110	-49	-0150000	159
58 4083941322	1/1/202		1 Years	.00 Not applicable	Legally Committed		Other	ABSA-EAST-MONEY MARKET	Variable	Monthly	.00	-110	-49	-10	135
59 6241084 220			1 Years	.00 Not applicable	Legally Committed		Other	ABSA-EAST-CALL ACCOUNT	Variable	Monthly	3.30	1 543	165 158	-10	
38 024 1064_220	1/1/202	3/31/2021	i rears	.ou Not applicable	Legany Committed	 Deposits - Dank 	Oulei	ADDATEAD FORLE ACCOUNT	vanaute	monuty	3.30	1 543	100 100		

Western Cape: Bergrivier(WC013) - Investment Monitoring for 3rd Quarter ended 31 March 2021

	Date	Planned End Date	Investment Term Term Number Unit	Commission Commission Paid Recipient		Capital Guarantee Investment Type	Investment Group	Investment Institution	Type of Interest	Timing of Interest Payment	Interest Rate per Annum	Interest Accrued this Qrt	Balance at Begin of Qrt	Partial/Premature Withdrawal this Qrt	Investment Top Up this Qrt	Balance at End of Qrt
03/78810043 2 2/000043 03/78810043	1/20/20	21 7/19/2021	6 Months	.00 I	Not Committed	Y Deposits - Bank	Banks	NEDBANK	Fixed	Monthly	4.56	266 104			30 000 000	30 266 104
3 2/000044	3/17/20	21 9/13/2021 21 9/13/2021	6 Months 6 Months	00. 00.	Not Committed Not Committed		Banks Banks	NEDBANK Standard Bank	Fixed Fixed	Monthly Monthly	4.70 4.65	57 945 19 110			30 000 000 10 000 000	30 057 945 10 019 110

Western Cape: Cederberg(WC012) - Investment Monitoring for 3rd Quarter ended 31 March 2021

Muni Investment Investm No Ref No	ent Start Date	Planned End Date	Investment Term Term Number Unit	Commission Commission Paid Recipient		Capital Guarantee Investment Type	Investment Group	Investment Institution	Type of Interest	Timing of Interest Payment	Interest Rate per Annum	Interest Accrued this Qrt	Balance at Begin of Qrt	Partial/Premature Withdrawal this Qrt	Investment Top Up this Qrt	Balance at End of Qrt
088893 1 001		2020 6/30/2021	1 Years	.00 0	Legally Committed	Y Deposits - Bank	Banks	Standard Bank	Fixed	Monthly	3.25	145 931	26 351 596	-17 826 355	5 823 000	14 494 172
Figures																

Western Cape: Saldanha Bay(WC014) - Investment Monitoring for 3rd Quarter ended 31 March 2021

Muni			Investment							Timing of	Interest	Interest	Balance	Partial/Premature	Investment	Balance
Investment Investment	Start	Planned	Term Term	Commission Commission		Capital		Investment	Type of	Interest	Rate	Accrued	at Begin	Withdrawal	Top Up	at End
No Ref No	Date	End Date	Number Unit	Paid Recipient	Committed 0	Guarantee Invest	ment Type Investment Gro	up Institution	Interest	Payment	per Annum	this Qrt	of Qrt	this Qrt	this Qrt	of Qrt
110045894945																
16		1/21/2021	8 Months	.00 n/a	Not Committed Y		its - Bank Banks	Other	Fixed	Monthly	4.66	127 671	51 398 000	-51 525 671		
2 28850323613			8 Months	.00 n/a	Not Committed Y	/ Deposi	its - Bank Banks	Standard Bank	Fixed	Monthly	5.20	56 986	20 624 000	-20 680 986		
3 74857053512 03788153938		2/19/2021	8 Months	.00 n/a	Not Committed Y	/ Depos	its - Bank Banks	FNB	Fixed	Monthly	4.42	118 674	20 462 586	-20 581 260		
4 00314		2/19/2021	8 Months	.00 n/a	Not Committed	/ Depos	its - Bank Banks	NEDBANK	Fixed	Monthly	4.90	131 562	20 512 822	-20 644 384		
5 2079270103	6/24/2020		9 Months	.00 n/a	Not Committed		its - Bank Banks	ABSA	Fixed	Monthly	4.64	391 540	40 971 222	-41 362 762		
6 2079328417		5/19/2021	10 Months	.00 n/a	Not Committed		its - Bank Banks	ABSA	Fixed	Monthly	4.44	437 918	40 768 789			41 206 707
7 2079328467		4/20/2021	9 Months	.00 n/a	Not Committed		its - Bank Banks	ABSA	Fixed	Monthly	4.38	324 000	30 568 800			30 892 800
8 74860715018		4/20/2021	9 Months	.00 n/a	Not Committed		its - Bank Banks	FNB	Fixed	Monthly	4.31	318 822	30 559 710			30 878 532
03788153938		4/20/2021	0 months		Not Committeed	, Doboa	Durk Durks		1 Mod	monuny	4.51	010 OLL	00000710			00 01 0 002
9 00315 110045894945	7/27/2020	5/19/2021	10 Months	.00 n/a	Not Committed	/ Depos	its - Bank Banks	NEDBANK	Fixed	Monthly	4.87	360 247	30 632 433			30 992 680
10 5		4/20/2021	9 Months	.00 n/a	Not Committed	/ Denne	its - Bank Banks	Other	Fixed	Monthly	4.20	103 562	10 181 808			10 285 370
10 0	112112020	4/20/2021	5 Monais		Not Committee	bopos	Dank Danks	Galdi	T INCO	monany	4.20	100 002	10 10 1000			10 200 010
11 28850323613 03788153938		6/21/2021	10 Months	.00 n/a	Not Committed Y	/ Depos	its - Bank Banks	Standard Bank	Fixed	Monthly	4.22	260 445	25 373 305			25 633 750
12 00316 110045894945	8/25/2020	6/21/2021	10 Months	.00 n/a	Not Committed	/ Depos	its - Bank Banks	NEDBANK	Fixed	Monthly	4.05	99 863	10 143 137			10 243 000
13 7		6/21/2021	10 Months	.00 n/a	Not Committed	/ Depos	its - Bank Banks	Other	Fixed	Monthly	3.70	136 849	15 196 151			15 333 000
									- ·							
14 28850323613		7/22/2021	10 Months	.00 n/a	Not Committed		its - Bank Banks	Standard Bank	Fixed	Monthly	4.09	151 200	15 157 920			15 309 120
15 74869258308 03788153938		7/22/2021	10 Months	.00 n/a	Not Committed Y	r Depos	its - Bank Banks	FNB	Fixed	Monthly	3.60	88 767	10 092 712			10 181 479
16 00317 110045894948		7/22/2021	10 Months	.00 n/a	Not Committed	/ Depos	its - Bank Banks	NEDBANK	Fixed	Monthly	3.93	242 260	25 253 027			25 495 287
17 0		7/22/2021	10 Months	.00 n/a	Not Committed Y	/ Depos	its - Bank Banks	Other	Fixed	Monthly	3.49	86 055	10 089 879			10 175 934
18 2079481805	10/27/2020	8/23/2021	10 Months	.00 n/a	Not Committed h	/ Depos	its - Bank Banks	ABSA	Fixed	Monthly	3.86	237 945	25 174 493			25 412 438
19 288503236138		8/23/2021	10 Months	.00 n/a	Not Committed Y	/ Deposi	its - Bank Banks	Standard Bank	Fixed	Monthly	3.98	245 034	25 179 692			25 424 726
20 74873233354		8/23/2021	10 Months	.00 n/a	Not Committed Y	/ Deposi	its - Bank Banks	FNB	Fixed	Monthly	3.52	130 192	15 095 474			15 225 666
037881539380 21 00318		9/23/2021	10 Months	.00 n/a	Not Committed	/ Depos	its - Bank Banks	NEDBANK	Fixed	Monthly	4.10	202 192	20 080 877			20 283 069
22 288503236139 037881539380		9/23/2021	10 Months	.00 n/a	Not Committed Y	/ Depos	its - Bank Banks	Standard Bank	Fixed	Monthly	4.20	103 562	10 041 425			10 144 987
23 00319		10/21/2021	10 Months	.00 n/a	Not Committed Y	/ Depos	its - Bank Banks	NEDBANK	Fixed	Monthly	4.60	226 849	20 017 644			20 244 493
24 288503236140	12/23/2020	10/21/2021	10 Months	.00 n/a	Not Committed	/ Depos	its - Bank Banks	Standard Bank	Fixed	Monthly	4.78	470 959	40 036 630			40 507 589
110045894946 25 3	1/26/2024	11/19/2021	10 Months	.00 n/a	Not Committed	(Dooroo	its - Bank Banks	Other	Fixed	Monthly	4.10	251 616			35 000 000	35 251 616
		11/19/2021						ABSA	Fixed	· · ·	4.10	119 671			15 000 000	15 119 671
26 2079605566			10 Months	.00 n/a	Not Committed Y					Monthly						
27 28850323614		11/19/2021	10 Months	.00 n/a	Not Committed Y		its - Bank Banks	Standard Bank	Fixed	Monthly	4.64	121 986			15 000 000	15 121 986
28 74888898383 03788153938		12/20/2021	10 Months	.00 n/a	Not Committed Y	/ Depos	its - Bank Banks	FNB	Fixed	Monthly	4.33	83 041			20 000 000	20 083 041
29 00320 110045894945	2/25/2021	12/20/2021	10 Months	.00 n/a	Not Committed Y	/ Depos	its - Bank Banks	NEDBANK	Fixed	Monthly	4.80	161 096			35 000 000	35 161 096
30 6		12/20/2021	10 Months	.00 n/a	Not Committed	/ Depos	its - Bank Banks	Other	Fixed	Monthly	4.15	19 897			5 000 000	5 019 897
31 2079712791		1/19/2022	10 Months	.00 n/a	Not Committed		its - Bank Banks	ABSA	Fixed	Monthly	4.92	33 025			35 000 000	35 033 025
32 288503236142	3/25/2021	1/19/2022	10 Months	.00 n/a	Not Committed	/ Donos	its - Bank Banks	Standard Bank	Fixed	Monthly	5.03	19 274			20 000 000	20 019 274
33 74892942861									Fixed		4.59	4 401				5 004 401
037881539380			10 Months	.00 n/a	Not Committed Y		its - Bank Banks	FNB		Monthly					5 000 000	
34 00321 110045894948		1/19/2022	10 Months	.00 n/a	Not Committed Y	/ Depos	its - Bank Banks	NEDBANK	Fixed	Monthly	5.12	9 819			10 000 000	10 009 819
35 4		1/19/2022	10 Months	.00 n/a	Not Committed Y	/ Depos	its - Bank Banks	Other	Fixed	Monthly	4.45	4 267			5 000 000	5 004 267
Figures																

Western Cape: Swartland(WC015) - Investment Monitoring for 3rd Quarter ended 31 March 2021

	Start Date	Planned End Date	Investment Term Term Number Unit	Commission Commission Paid Recipient	Committed	Capital Guarantee Investment Type	Investment Group	Investment Institution	Type of Interest	Timing of Interest Payment	Interest Rate per Annum	Interest Accrued this Qrt	Balance at Begin of Qrt	Partial/Premature Withdrawal this Qrt	Investment Top Up this Qrt	Balance at End of Qrt
101 ABSA R300m STANDARD			12 Months	.00 0	Not Committed		Banks	ABSA	Fixed	Monthly	6.51		300 000 000			300 000 000
102 R220m 103 ABSA R50m	7/1/20		6 Months 6 Months	0 00.	Not Committed		Banks Banks	Standard Bank ABSA	Fixed	Monthly	5.30	5 973 753 1 350 411	220 000 000 50 000 000	-225 973 753		
STANDARD 104 R250m	1/4/20		6 Months	0 00.	Not Committed		Banks	Standard Bank	Fixed	Monthly Monthly	5.30	1 350 411	250 000 000	-51 350 411		250 000 000
NEDBANK 105 R30m	2/8/20	21 6/30/2021	5 Months	.00 0	Not Committed	N Deposits - Bank	Banks	NEDBANK	Fixed	Monthly	4.47		30 000 000			30 000 000

Western Cape: Breede Valley(WC025) - Investment Monitoring for 3rd Quarter ended 31 March 2021

											to the second	to the second	2.1		to a start of the	
Muni Investment Investment	Start	Planned	Investment Term Term	Commission Commission	Cap	ital		Investment	Type of	Timing of Interest	Interest Rate	Interest Accrued	Balance at Begin	Partial/Premature Withdrawal	Investment Top Up	Balance at End
No Ref No		End Date	Number Unit	Paid Recipient		arantee Investment Type	Investment Group	Institution	Interest	Payment	per Annum	this Qrt	of Qrt	this Qrt	this Qrt	of Qrt
369 74864638498	8/26/2020	2/24/2021	6 Months	.00 0	Not Committed N	Deposits - Bank	Banks	FNB	Fixed	Monthly	3.96	29 293	5 069 436	-5 098 729		
288460898- 370 060	8/26/2020	2/26/2021	6 Months	.00 0	Not Committed N	Deposits - Bank	Banks	Standard Bank	Fixed	Monthly	4.10	31 452	5 071 890	-5 103 342		
03/788153157	,															
371 6/283 372 2079382320		2/26/2021 3/26/2021	6 Months 7 Months	00. 00.	Not Committed N Not Committed N	Deposits - Bank Deposits - Bank	Banks Banks	NEDBANK ABSA	Fixed Fixed	Monthly Monthly	3.90 4.00	29 918 46 027	5 068 384 5 070 137	-5 098 301 -5 116 164		1
288460898-	6/20/2020	3/20/2021	7 Months	.00 8	Not Committee N	Deposits - Bank	Danks	ADDA	Pixed	Monuniy	4.00	40 U27	5 0/0 13/	-5116164		
373 061	8/26/2020		7 Months	.00 0	Not Committed N	Deposits - Bank	Banks	Standard Bank	Fixed	Monthly	4.13	49 161	5 072 329	-5 121 490		
374 2079483483 288460898-	10/28/2020	1/26/2021	3 Months	.00 0	Not Committed N	Deposits - Bank	Banks	ABSA	Fixed	Monthly	3.78	12 945	5 033 658	-5 046 603		
375 062	10/28/2020	1/29/2021	3 Months	.00 0	Not Committed N	Deposits - Bank	Banks	Standard Bank	Fixed	Monthly	3.90	14 425	5 034 726	-5 049 151		
03/788153157																
376 6/284 288460898-	10/28/2020	2/26/2021	4 Months	.00.0	Not Committed N	Deposits - Bank	Banks	NEDBANK	Fixed	Monthly	3.76	28 844	5 033 479	-5 062 323		
377 063	10/28/2020	3/1/2021	4 Months	.00 0	Not Committed N	Deposits - Bank	Banks	Standard Bank	Fixed	Monthly	3.93	31 723	5 034 949	-5 066 671		1
378 2079483637		3/29/2021	5 Months	.00 0	Not Committed N	Deposits - Bank	Banks	ABSA	Fixed	Monthly	3.73	44 453	5 033 212	-5 077 666		-1
03/788153157 379 6/285		3/29/2021	5 Months	.00 0	Not Committed N	Deposits - Bank	Banks	NEDBANK	Fixed	Monthly	3.79	45 169	5 033 747	-5 078 915		1
380 74873662967		3/29/2021	5 Months	.00 0	Not Committed N	Deposits - Bank	Banks	FNB	Fixed	Monthly	3.75	44 692	5 033 390	-5 078 082		
288460898-																
381 064 03/788153157		3/29/2021	5 Months	.00 0	Not Committed N	Deposits - Bank	Banks	Standard Bank	Fixed	Monthly	3.93	46 777	5 034 949	-5 081 726		
382 6/286		3/26/2021	4 Months	.00 0	Not Committed N	Deposits - Bank	Banks	NEDBANK	Fixed	Monthly	3.90	44 877	5 019 233	-5 064 110		
383 74877492211		4/26/2021	5 Months	.00 0	Not Committed N	Deposits - Bank	Banks	FNB	Fixed	Monthly	3.93	48 452	5 019 381			5 067 833
288460898- 384 065	11/26/2020	4/28/2021	5 Months	.00 0	Not Committed N	Deposits - Bank	Banks	Standard Bank	Fixed	Monthly	4.05	99 863	10 039 945			10 139 808
384 065 03/788153157		4/20/2021	5 Monus	.00 0	Not Committee N	Deposits - Dank	Dafiks	Standard Dank	rixed	Monuniy	4.00	88.002	10 039 945			10 129 008
385 6/287		5/26/2021	6 Months	.00 0	Not Committed N	Deposits - Bank	Banks	NEDBANK	Fixed	Monthly	3.97	48 945	5 019 578			5 068 523
386 JB10494786		5/27/2021	6 Months	.00 0	Not Committed N	Deposits - Bank	Other	Other	Fixed	Monthly	3.60	44 384	5 017 753			5 062 137
387 2079524441 288460898-	11/26/2020	6/28/2021	7 Months	.00 0	Not Committed N	Deposits - Bank	Banks	ABSA	Fixed	Monthly	3.85	47 466	5 018 986			5 066 452
388 066	11/26/2020	6/28/2021	7 Months	.00 0	Not Committed N	Deposits - Bank	Banks	Standard Bank	Fixed	Monthly	4.10	50 548	5 020 219			5 070 767
389 74880054785		1/18/2021	1 Months	.00 0	Not Committed N	Deposits - Bank	Banks	FNB	Fixed	Monthly	3.85	17 932	10 015 822	-10 033 753		1
03/788153157 390 6/288		4/19/2021	4 Months	.00 0	Not Committed N	Deposits - Bank	Banks	NEDBANK	Fixed	Monthly	4.30	53 014	5 008 836			5 061 850
288460898-	12/11/2020	4/18/2021	4 MOTOIS	.00 5	Not Committee N	Deposits - Dalik	Dariks	NEDDANK	Fixed	Monany	4.50	33 0 14	3 000 030			3 001 030
391 067		4/19/2021	4 Months	.00 0	Not Committed N	Deposits - Bank	Banks	Standard Bank	Fixed	Monthly	4.55	56 096	5 009 349			5 065 445
03/788153157 392 6/289		5/17/2021	5 Months	.00 0	Not Committed N	Deposits - Bank	Banks	NEDBANK	Fixed	Monthly	4.40	54 247	5 009 041			5 063 288
288460898-																
393 068		5/17/2021	5 Months	.00 0	Not Committed N	Deposits - Bank	Banks	Standard Bank	Fixed	Monthly	4.63	57 021	5 009 503			5 066 524
03/788153157 394 6/290		6/17/2021	6 Months	.00 0	Not Committed N	Deposits - Bank	Banks	NEDBANK	Fixed	Monthly	4.45	54 863	5 009 144			5 064 007
288460898-			-							,						
395 069		6/17/2021	6 Months	.00 0	Not Committed N	Deposits - Bank	Banks	Standard Bank	Fixed	Monthly	4.70	57 945	5 009 658			5 067 603
03/788153157 396 6/291		7/19/2021	7 Months	.00 0	Not Committed N	Deposits - Bank	Banks	NEDBANK	Fixed	Monthly	4.50	55 479	5 009 247			5 064 726
288460898-																
397 070 03/788153157		7/19/2021	7 Months	.00 0	Not Committed N	Deposits - Bank	Banks	Standard Bank	Fixed	Monthly	4.75	58 562	5 009 760			5 068 322
398 6/292		7/26/2021	6 Months	.00 0	Not Committed N	Deposits - Bank	Banks	NEDBANK	Fixed	Monthly	4.55	40 514			5 000 000	5 040 514
399 2079605435	1/26/2021		7 Months	.00 0	Not Committed N	Deposits - Bank	Banks	ABSA	Fixed	Monthly	4.35	38 733			5 000 000	5 038 733
288460898-	4/00/0004	0/00/0004	7.14	00.1	Not Committeed N	Decesite Deck	Dealer	Otra david Davis	Find		4.50	40.004			5 000 000	5 040 004
400 071 03/788153157	1/26/2021	8/26/2021	7 Months	.00.0	Not Committed N	Deposits - Bank	Banks	Standard Bank	Fixed	Monthly	4.53	40 291			5 000 000	5 040 291
401 6/293	1/26/2021		8 Months	.00 0	Not Committed N	Deposits - Bank	Banks	NEDBANK	Fixed	Monthly	4.65	41 404			5 000 000	5 041 404
402 2079654997	2/23/2021	9/23/2021	7 Months	.00 0	Not Committed N	Deposits - Bank	Banks	ABSA	Fixed	Monthly	4.48	22 707			5 000 000	5 022 707
03/788153157 403 6/294	2/23/2021	9/23/2021	7 Months	.00 0	Not Committed N	Deposits - Bank	Banks	NEDBANK	Fixed	Monthly	4.65	23 568			5 000 000	5 023 568
03/788153157	,															
404 6/295	2/23/2021		8 Months	.00 0	Not Committed N	Deposits - Bank	Banks	NEDBANK	Fixed	Monthly	4.70	23 822			5 000 000	5 023 822
405 2079710278	3/24/2021		6 Months 7 Months	00.0 00.0	Not Committed N	Deposits - Bank	Banks Banks	ABSA ABSA	Fixed	Monthly	4.59	5 030 5 074			5 000 000	5 005 030 5 005 074
406 2079710317	3/24/2021		7 Months		Not Committed N	Deposits - Bank			Fixed	Monthly	4.63				5 000 000	
407 74892725639 03/788153157		10/25/2021	7 Months	.00 0	Not Committed N	Deposits - Bank	Banks	FNB	Fixed	Monthly	4.40	4 822			5 000 000	5 004 822
408 6/296		11/24/2021	8 Months	.00 0	Not Committed N	Deposits - Bank	Banks	NEDBANK	Fixed	Monthly	4.90	5 370			5 000 000	5 005 370
288460898- 409 072	3/24/2024	11/24/2021	8 Months	.00 0	Not Committed N	Deposits - Bank	Banks	Standard Bank	Fixed	Monthly	4.88	5 342			5 000 000	5 005 342
Figures	3/24/2021	1/24/2021	o monais	.00 0	Not Committee N	Deposits - Dallik	Julino .	Gialiudiu Dalik	Fixed	Monany	4.00	0.042			3 000 000	0 000 342

Western Cape: Drakenstein(WC023) - Investment Monitoring for 3rd Quarter ended 31 March 2021

Muni			Investment							Timing of	Interest	Interest	Balance	Partial/Premature	Investment	Balance
Investment Investmen		Planned	Term Term	Commission Commission		Capital		Investment	Type of	Interest	Rate	Accrued	at Begin	Withdrawal	Top Up	at End
No Ref No	Date	End Date	Number Unit	Paid Recipient		Guarantee Investment Type	Investment Group	Institution	Interest	Payment	per Annum	this Qrt	of Qrt	this Qrt	this Qrt	of Qrt
1 92-9096-79			3 Months	.00 00.	Legally Committed	N Deposits - Bank	Banks	ABSA	Variable	Monthly	.00		1 110			1 110
2 92-9214-99			3 Months	.00 00.	Legally Committed	N Deposits - Bank	Banks	ABSA	Variable	Monthly	.00		1 104			1 104
3 92-9216-28	71 1/1/20	21 3/31/2021	3 Months	.00 00.	Legally Committed	N Deposits - Bank	Banks	ABSA	Variable	Monthly	.00		1 110			1 110
4 92-9735-75	32 1/1/20	21 3/31/2021	3 Months	.00 0	Legally Committed	N Deposits - Bank	Banks	ABSA	Variable	Monthly	.00		1 106			1 106
5 92-9739-36	31 1/1/20	21 3/31/2021	3 Months	.00 0	Legally Committed	N Deposits - Bank	Banks	ABSA	Variable	Monthly	.00		1 062			1 062
6 93-5338-83	92 1/1/20	21 3/31/2021	3 Months	.00 0	Legally Committed	N Deposits - Bank	Banks	ABSA	Variable	Monthly	.04	159 601	15 285 159			15 444 760
7 93-5591-46	34 1/1/20	21 3/31/2021	3 Months	.00 0	Legally Committed	N Deposits - Bank	Banks	ABSA	Variable	Monthly	.04	263 394	25 225 537			25 488 931
8 93-5612-62	10 1/1/20	21 3/31/2021	3 Months	.00 0	Legally Committed	N Deposits - Bank	Banks	ABSA	Variable	Monthly	.04	160 827	15 402 541			15 563 368
9 110-0061-1	166 1/1/20	21 3/31/2021	3 Months	.00 00.	Legally Committed	N Deposits - Bank	Banks	Other	Variable	Monthly	.04	312 997	15 197 539	-20 000 000	40 000 000	35 510 536
10 110-0019-2		21 3/31/2021	3 Months	.00 00.	Legally Committed	N Deposits - Bank	Banks	Other	Variable	Monthly	.05					
1400-0201	1/1/2	21 3/31/2021	3 Months	.00 0	Legally Committed	N Deposits - Bank	Banks	Other	Variable	Monthly	.03		54			56
11 451 078758300	1/1/2	3/31/2021	3 Months	.00 0	Legally Committed	N Deposits - Bank	Danks	Other	variable	Monaniy	.03	2	54			00
12 054	1/1/2	21 3/31/2021	3 Months	.00 0	Legally Committed	N Deposits - Bank	Banks	Standard Bank	Variable	Monthly	.04	66 966	10 090 020	-10 156 986		
13 E-170	1/1/2		1 Years	.00 0	Legally Committed			ESCOM	Fixed	Semi-annually	14	2 520	87 635	-2 520		87 635
037881536		0/00/2021	1 Todats		Logany Committee		Galdi	Looom	T MOD	ochin-annoany		2 020	0,000	-2 525		07 000
14 000200	1/1/2	21 3/31/2021	3 Months	.00 0	Legally Committed	N Deposits - Bank	Banks	NEDBANK	Variable	Monthly	.04					
037881536	373-				5,1					· · · ·						
15 000201	1/1/20	21 3/31/2021	3 Months	.00 0	Legally Committed	N Deposits - Bank	Banks	NEDBANK	Variable	Monthly	.04					
037881536																
16 000202	3/18/20	21 4/19/2021	1 Months	.00 00.	Legally Committed	N Deposits - Bank	Banks	NEDBANK	Variable	Monthly	.04	15 918			10 000 000	10 015 918
037881536																
17 000203	3/18/20	21 5/18/2021	2 Months	.00 00.	Legally Committed	N Deposits - Bank	Banks	NEDBANK	Variable	Monthly	.04	16 110			10 000 000	10 016 110
037881536	3/18/2	21 6/17/2021	3 Months	.00 0	Legally Committed	N Deposits - Bank	Banks	NEDBANK	Variable	Monthly	.04	32 986			20 000 000	20 032 986
18 000204	3/16/2	0/1//2021	3 Montris	.00 0	Legany Committed	IN DOPUSIES - DATIK	Daliks	NEDDAINK	variable	wonany	.04	32 900			20 000 000	20 032 900

Western Cape: Stellenbosch(WC024) - Investment Monitoring for 3rd Quarter ended 31 March 2021

	Muni			Investment							Timing of	Interest	Interest	Balance	Partial/Premature	Investment	Balance
	Investment Investment	Start	Planned	Term Term	Commission Commission		Capital		Investment	Type of	Interest	Rate	Accrued	at Begin	Withdrawal	Top Up	at End
	No Ref No	Date	End Date	Number Unit	Paid Recipient	Committed	Guarantee Investm	ent Type Investment Group	Institution	Interest	Payment	per Annum	this Qrt	of Qrt	this Qrt	this Qrt	of Qrt
	1 A2592	4/25/202	0 10/12/2020	6 Months	.00 0	Self Imposed Comm	itted Y Deposits	- Bank Banks	ABSA	Variable	Monthly	6.70					
	2 A942	4/15/202	0 10/12/2020	6 Months	.00 0	Self Imposed Comm	itted Y Deposits	- Bank Banks	ABSA	Fixed	Monthly	6.69					
	3 N008	6/15/202	0 7/10/2020	25 Days	.00 0	Self Imposed Comm	itted Y Deposits	- Bank Banks	NEDBANK	Variable	Monthly	3.75					
	4 N019	2/27/202	0 10/27/2020	8 Months	.00 0	Self Imposed Comm	itted Y Deposits	- Bank Banks	NEDBANK	Fixed	Monthly	7.65					
	5 S025	7/12/202	0 7/12/2021	1 Years	.00 0	Self Imposed Comm	itted Y Deposits	- Bank Banks	Standard Bank	Variable	Monthly	6.75					
	6 S030	2/27/202	0 11/27/2020	9 Months	.00 0	Self Imposed Comm	itted Y Deposits	- Bank Banks	Standard Bank	Fixed	Monthly	7.60					
	7 A689	10/16/202	0 3/15/2021	5 Months	.00 0	Self Imposed Comm	itted Y Deposits	- Bank Banks	ABSA	Variable	Monthly	3.72	1 383 328	152 882 076	-50 000 000		104 265 404
	8 F8964	11/27/202	0 11/27/2021	1 Years	.00 0	Self Imposed Comm	itted Y Deposits	- Bank Banks	FNB	Fixed	Monthly	4.24	1 515 945	145 589 534			147 105 479
	9 N020	2/9/202	1 8/10/2021	6 Months	.00 0	Self Imposed Comm	itted Y Deposits	- Bank Banks	NEDBANK	Fixed	Monthly	4.64	453 830			70 000 000	70 453 830
F	igures																

Western Cape: Cape Winelands DM(DC2) - Investment Monitoring for 3rd Quarter ended 31 March 2021

restern oape. oap	e mileanus bii(bo	z) - investment mor	ittoring for sid quarter ended s											
Muni		Investment						Timing of	Interest	Interest	Balance	Partial/Premature	Investment	Balance
No Ref No	Start Planned Date End Date	Term Term Number Unit	Commission Commission Paid Recipient		pital arantee Investment Type Investment Group	Investment Institution	Type of Interest	Interest Payment	Rate per Annum	Accrued this Ort	at Begin of Ort	Withdrawal this Ort	Top Up this Ort	at End of Qrt
28 1101	3/5/2020 1/13/2021		.00 1	Not Committed Y	Listed Corporate Bonds Banks	Other	Fixed	Annually	7.30	392 000	10 000 000	-10 392 000	una Qit	or an
29 N121	3/5/2020 1/21/2021		00.0	Not Committed Y	Listed Corporate Bonds Banks	NEDBANK	Fixed	Annually	7.60	424 767	10 000 000	-10 424 767		
30 S117	3/12/2020 1/21/2021	10 Months	.00 0	Not Committed Y	Listed Corporate Bonds Banks	Standard Bank	Fixed	Annually	7.48	626 671	15 000 000	-15 626 671		
31 1102	3/18/2020 1/21/2021	10 Months	.00 0	Not Committed Y	Listed Corporate Bonds Banks	Other	Fixed	Annually	6.80	456 066	12 000 000	-12 456 066		
32 1105	5/21/2020 1/21/2021		00.	Not Committed Y	Listed Corporate Bonds Banks	Other	Fixed	Annually	4.65	259 890	10 000 000	-10 259 890		
33 A109	3/18/2020 2/8/2021	11 Months	.00 0	Not Committed Y	Listed Corporate Bonds Banks	ABSA	Fixed	Annually	7.02	512 364	12 000 000	-12 512 364		
34 F96	4/7/2020 2/8/2021		.00.0	Not Committed Y	Listed Corporate Bonds Banks	FNB	Fixed	Annually	6.28	381 962	10 000 000	-10 381 962		
35 F98	4/24/2020 2/8/2021		.00 1	Not Committed Y	Listed Corporate Bonds Banks	FNB	Fixed	Annually	5.22	476 236	15 000 000	-15 476 236		
36 N122	3/18/2020 2/23/2021		00.	Not Committed Y	Listed Corporate Bonds Banks	NEDBANK	Fixed	Annually	7.35	572 696	12 000 000	-12 572 696		
37 S118 38 A110	3/18/2020 2/23/2021 3/24/2020 2/23/2021		00. 00.	Not Committed Y Not Committed Y	Listed Corporate Bonds Banks Listed Corporate Bonds Banks	Standard Bank ABSA	Fixed	Annually Annually	7.25 6.45	564 904 418 808	12 000 000 10 000 000	-12 564 904 -10 418 808		
39 1103	4/7/2020 2/23/2021		.001	Not Committed Y	Listed Corporate Bonds Banks	Other	Fixed	Annually	6.45	506 466	12 000 000	-12 506 466		
40 A112	5/21/2020 2/23/2021		00.0	Not Committed Y	Listed Corporate Bonds Banks	ABSA	Fixed	Annually	5.00	486 986	15 000 000	-15 486 986		
41 1104	4/7/2020 3/4/2021		.00 0	Not Committed Y	Listed Corporate Bonds Banks	Other	Fixed	Annually	6.55	662 178	15 000 000	-15 662 178		
42 S119	4/24/2020 3/4/2021	10 Months	.00 0	Not Committed Y	Listed Corporate Bonds Banks	Standard Bank	Fixed	Annually	5.90	596 466	15 000 000	-15 596 466		
43 S120	4/29/2020 3/4/2021	10 Months	.00 1	Not Committed Y	Listed Corporate Bonds Banks	Standard Bank	Fixed	Annually	5.85	709 693	18 000 000	-18 709 693		
44 A113	6/10/2020 3/4/2021	9 Months	.00 0	Not Committed Y	Listed Corporate Bonds Banks	ABSA	Fixed	Annually	4.69	537 358	17 000 000	-17 537 358		
45 F99	5/7/2020 3/19/2021	10 Months	00.	Not Committed Y	Listed Corporate Bonds Banks	FNB	Fixed	Annually	5.13	550 245	15 000 000	-15 550 245		
46 1106	5/21/2020 3/19/2021		00.	Not Committed Y	Listed Corporate Bonds Banks	Other	Fixed	Annually	4.75	509 486	15 000 000	-15 509 486		
47 N123	6/10/2020 3/19/2021		.00.0	Not Committed Y	Listed Corporate Bonds Banks	NEDBANK	Fixed	Annually	5.08	617 533	17 000 000	-17 617 533		
48 A111	5/7/2020 4/7/2021		.00.0	Not Committed Y	Listed Corporate Bonds Banks	ABSA	Fixed	Annually	5.51	613 081	15 000 000			15 613 081
49 F100	5/7/2020 4/7/2021		.00 0	Not Committed Y	Listed Corporate Bonds Banks	FNB	Fixed	Annually	5.19	584 408	15 000 000			15 584 408
50 S121	5/21/2020 4/7/2021		00. 00.	Not Committed Y	Listed Corporate Bonds Banks	Standard Bank	Fixed	Annually	5.38	605 240	15 000 000			15 605 240
51 N124 52 S122	6/10/2020 4/7/2021 6/10/2020 4/21/2021		00.	Not Committed Y Not Committed Y	Listed Corporate Bonds Banks Listed Corporate Bonds Banks	NEDBANK Standard Bank	Fixed	Annually Annually	5.13 5.16	693 182 697 642	18 000 000 18 000 000			18 693 182 18 697 642
52 5122 53 A114	6/25/2020 4/21/2021		00.	Not Committed Y	Listed Corporate Bonds Banks	ABSA	Fixed	Annually	4.68	526 981	15 000 000			15 526 981
54 N125	6/25/2020 5/6/2021		00.0	Not Committed Y	Listed Corporate Bonds Banks	NEDBANK	Fixed	Annually	5.05	568 644	15 000 000			15 568 644
56 A115	7/10/2020 2/8/2021		00 1	Not Committed Y	Listed Corporate Bonds Banks	ARSA	Fixed	Annually	4.36	636 082	25 000 000	-25 636 082		10 000 044
57 F101	7/9/2020 3/19/2021		.00 0	Not Committed Y	Listed Corporate Bonds Banks	FNB	Fixed	Annually	4.38	759 000	25 000 000	-25 759 000		
58 N126	7/9/2020 4/21/2021	9 Months	.00 0	Not Committed Y	Listed Corporate Bonds Banks	NEDBANK	Fixed	Annually	4.95	901 849	25 000 000			25 901 849
59 S123	7/9/2020 5/6/2021	10 Months	.00 0	Not Committed Y	Listed Corporate Bonds Banks	Standard Bank	Fixed	Annually	5.00	910 959	25 000 000			25 910 959
60 N127	7/27/2020 5/21/2021	10 Months	.00 0	Not Committed Y	Listed Corporate Bonds Banks	NEDBANK	Fixed	Annually	4.85	395 441	12 000 000			12 395 441
61 F102	8/6/2020 5/21/2021	10 Months	.00 0	Not Committed Y	Listed Corporate Bonds Banks	FNB	Fixed	Annually	4.00	260 822	10 000 000			10 260 822
62 A116	8/6/2020 6/7/2021		00.	Not Committed Y	Listed Corporate Bonds Banks	ABSA	Fixed	Annually	4.20	273 863	10 000 000			10 273 863
63 1108	8/24/2020 6/7/2021		00.	Not Committed Y	Listed Corporate Bonds Banks	Other	Fixed	Annually	3.65	330 000	15 000 000			15 330 000
64 N128	8/6/2020 6/23/2021		.00 I	Not Committed Y	Listed Corporate Bonds Banks	NEDBANK	Fixed	Annually	4.57	297 989	10 000 000			10 297 989
65 N129	9/3/2020 6/23/2021		.00 0	Not Committed Y	Listed Corporate Bonds Banks	NEDBANK	Fixed	Annually	4.05	233 014	10 000 000			10 233 014
66 S124	9/3/2020 7/21/2021		00.	Not Committed Y	Listed Corporate Bonds Banks	Standard Bank	Fixed	Annually	4.25	293 425	12 000 000			12 293 425
67 S125 68 F103	9/21/2020 7/21/2021 10/8/2020 5/21/2021		00. 00.	Not Committed Y Not Committed Y	Listed Corporate Bonds Banks Listed Corporate Bonds Banks	Standard Bank ENB	Fixed	Annually	4.10 3.59	215 671 172 123	10 000 000			10 215 671 10 172 123
68 F103 69 N130	10/8/2020 5/21/2021 10/8/2020 6/23/2021		00.	Not Committed Y	Listed Corporate Bonds Banks Listed Corporate Bonds Banks	NEDBANK	Fixed	Annually Annually	3.59	1/2 123 241 836	13 000 000			10 1/2 123
70 S126	10/8/2020 7/21/2021		00.0	Not Committed Y	Listed Corporate Bonds Banks	Standard Bank	Fixed	Annually	4.06	292 202	15 000 000			15 292 202
71 S127	10/23/2020 8/4/2021		00.0	Not Committed Y	Listed Corporate Bonds Banks	Standard Bank	Fixed	Annually	3.96	173 721	10 000 000			10 173 721
72 S128	10/23/2020 8/23/2021		.00 0	Not Committed Y	Listed Corporate Bonds Banks	Standard Bank	Fixed	Annually	3.98	174 247	10 000 000			10 174 247
73 N131	11/5/2020 8/4/2021	9 Months	.00 0	Not Committed Y	Listed Corporate Bonds Banks	NEDBANK	Fixed	Annually	3.84	154 652	10 000 000			10 154 652
74 S129	11/5/2020 8/23/2021		.00 0	Not Committed Y	Listed Corporate Bonds Banks	Standard Bank	Fixed	Annually	3.99	256 980	16 000 000			16 256 980
75 A117	11/24/2020 8/23/2021		00.	Not Committed Y	Listed Corporate Bonds Banks	ABSA	Fixed	Annually	3.92	137 468	10 000 000			10 137 468
76 1109	11/24/2020 9/7/2021		00.0	Not Committed Y	Listed Corporate Bonds Banks	Other	Fixed	Annually	3.65	192 000	15 000 000			15 192 000
77 N132	11/24/2020 9/20/2021		.00 I	Not Committed Y	Listed Corporate Bonds Banks	NEDBANK	Fixed	Annually	4.01	210 937	15 000 000			15 210 937
78 N133	11/27/2020 10/5/2021		.00 0	Not Committed Y	Listed Corporate Bonds Banks	NEDBANK	Fixed	Annually	4.15	184 760	13 000 000			13 184 760
79 1110	12/9/2020 9/7/2021		00.	Not Committed Y	Listed Corporate Bonds Banks	Other	Fixed	Annually	4.05	150 460	12 000 000			12 150 460
80 F104	12/9/2020 9/20/2021		00.	Not Committed Y	Listed Corporate Bonds Banks	FNB ARSA	Fixed	Annually	4.32	160 491	12 000 000			12 160 491
81 A118 82 N134	12/9/2020 10/5/2021 12/9/2020 10/21/2021		00. 00.	Not Committed Y Not Committed Y	Listed Corporate Bonds Banks Listed Corporate Bonds Banks	NEDBANK	Fixed	Annually Annually	4.39 4.64	163 092 172 379	12 000 000 12 000 000			12 163 092 12 172 379
83 S130	12/9/2020 10/21/2021		00.	Not Committed Y	Listed Corporate Bonds Banks	Standard Bank	Fixed	Annually	4.88	172 379	12 000 000			12 172 379
84 F105	1/22/2021 6/7/2021		1 00.	Not Committed Y	Listed Corporate Bonds Banks	FNB	Fixed	Annually	4.86	97 545	12 000 000		12 000 000	12 097 545
85 111	1/22/2021 8/4/2021		.00 0	Not Committed Y	Listed Corporate Bonds Banks	Other	Fixed	Annually	4.00	90 740			12 000 000	12 090 740
86 1112	1/22/2021 9/7/2021		00.0	Not Committed Y	Listed Corporate Bonds Banks	Other	Fixed	Annually	4.05	91 874			12 000 000	12 091 874
87 F108	3/18/2021 9/20/2021		00.	Not Committed Y	Listed Corporate Bonds Banks	FNB	Fixed	Annually	4.52	19 071			11 000 000	11 019 071
88 F109	3/19/2021 10/5/2021		.00 0	Not Committed Y	Listed Corporate Bonds Banks	FNB	Fixed	Annually	4.29	22 919			15 000 000	15 022 919
89 F106	2/9/2021 10/21/2021	8 Months	.00 1	Not Committed Y	Listed Corporate Bonds Banks	FNB	Fixed	Annually	4.19	87 818			15 000 000	15 087 818
90 F107	2/24/2021 10/21/2021		.00 0	Not Committed Y	Listed Corporate Bonds Banks	FNB	Fixed	Annually	4.22	62 433			15 000 000	15 062 433
91 1113	2/9/2021 11/8/2021		00.	Not Committed Y	Listed Corporate Bonds Banks	Other	Fixed	Annually	4.15	86 979			15 000 000	15 086 979
92 1114	3/5/2021 11/8/2021		00.0	Not Committed Y	Listed Corporate Bonds Banks	Other	Fixed	Annually	4.25	47 158			15 000 000	15 047 158
93 A119	2/9/2021 11/22/2021		.00 0	Not Committed Y	Listed Corporate Bonds Banks	ABSA	Fixed	Annually	4.52	94 734			15 000 000	15 094 734
94 A120	2/24/2021 11/22/2021		.00.0	Not Committed Y	Listed Corporate Bonds Banks	ABSA	Fixed	Annually	4.54	67 167			15 000 000	15 067 167
95 1115	3/5/2021 11/22/2021		00.	Not Committed Y	Listed Corporate Bonds Banks	Other	Fixed	Annually	4.30	47 712			15 000 000	15 047 712
96 1116	3/18/2021 11/22/2021		.00.1	Not Committed Y	Listed Corporate Bonds Banks	Other	Fixed	Annually	4.35	18 353			11 000 000	11 018 353
97 F110 98 N135	3/19/2021 11/22/2021 2/9/2021 12/10/2021		00. 00.	Not Committed Y Not Committed Y	Listed Corporate Bonds Banks Listed Corporate Bonds Banks	FNB NEDBANK	Fixed	Annually Annually	4.39 4.73	23 453 99 136			15 000 000 15 000 000	15 023 453 15 099 136
98 N135 99 A121	2/9/2021 12/10/2021 2/24/2021 12/10/2021		00.	Not Committee Y Not Committee Y	Listed Corporate Bonds Banks Listed Corporate Bonds Banks	ABSA	Fixed	Annually Annually	4.73	99 136 76 961			17 000 000	15 099 136
99 A121 100 S131	2/24/2021 12/10/2021 2/26/2021 1/6/2022		00.	Not Committed Y	Listed Corporate Bonds Banks Listed Corporate Bonds Banks	ABSA Standard Bank	Fixed	Annually Annually	4.59	67 767			17 000 000	15 067 767
100 S131	3/5/2021 1/6/2022		00.	Not Committed Y	Listed Corporate Bonds Banks	ABSA	Fixed	Annually	4.65	51 596			15 000 000	15 051 596
102 A123	3/18/2021 1/6/2022		00.0	Not Committed Y	Listed Corporate Bonds Banks	ABSA	Fixed	Annually	4.00	20 210			11 000 000	11 020 210
103 N136	3/5/2021 1/21/2022		1 00.	Not Committed Y	Listed Corporate Bonds Banks	NEDBANK	Fixed	Annually	4.97	62 499			17 000 000	17 062 499
104 S132	3/12/2021 1/21/2022		00.0	Not Committed Y	Listed Corporate Bonds Banks	Standard Bank	Fixed	Annually	5.01	49 443			18 000 000	18 049 443
105 S133	3/18/2021 1/21/2022	10 Months	.00 1	Not Committed Y	Listed Corporate Bonds Banks	Standard Bank	Fixed	Annually	4.95	20 885			11 000 000	11 020 885
106 N137	3/18/2021 2/8/2022		.00 0	Not Committed Y	Listed Corporate Bonds Banks	NEDBANK	Fixed	Annually	5.08	21 433			11 000 000	11 021 433
107 A124	3/19/2021 2/8/2022	11 Months	00.0	Not Committed Y	Listed Corporate Bonds Banks	ABSA	Fixed	Annually	4.95	26 445			15 000 000	15 026 445
aures														

Western Cape: Cape Agulhas(WC033) - Investment Monitoring for 3rd Quarter ended 31 March 2021

Muni			Investment							Timing of	Interest	Interest	Balance	Partial/Premature	Investment	Balance
Investment Investment	Start	Planned	Term Term	Commission Commission		Capital		Investment	Type of	Interest	Rate	Accrued	at Begin	Withdrawal	Top Up	at End
No Ref No	Date	End Date	Number Unit	Paid Recipient	Committed	Guarantee Investment Type	Investment Group	Institution	Interest	Payment	per Annum	this Qrt	of Qrt	this Qrt	this Qrt	of Qrt
1 ABSA	7/1/20	20 5/31/2021	11 Months	.00 0	Self Imposed Committee	d Y Deposits - Bank	Banks	Other	Fixed	Monthly	6.35		1 254 000			1 254 000
2 ABSA	7/1/20	20 6/11/2021	11 Months	.00 0	Self Imposed Committee	d Y Deposits - Bank	Banks	Other	Fixed	Monthly	6.52		2 535 000			2 535 000

Western Cape: Overstrand(WC032) - Investment Monitoring for 3rd Quarter ended 31 March 2021

Muni Investment Investment No Ref No	Start Date	Planned End Date	Investment Term Term Number Unit	Commission Commission Paid Recipient	Committed	Capital	a Investment Type	Investment Group	Investment Institution	Type of Interest	Timing of Interest Payment	Interest Rate per Annum	Interest Accrued this Ort	Balance at Begin of Qrt	Partial/Premature Withdrawal this Qrt
1 15934476	9/2/2010		15 Years	.00 0	Legally Committed		Guaranteed Endowment Policies (sinking)			Variable	Monthly	.00	tillo quit	17 619 748	-439 570
2 21196964	9/1/201		14 Years	.00 0	Legally Committed					Variable	Monthly	.00		31 234 238	-804 827
3 MP3853776	10/1/201	7/1/2026	15 Years	.00 0	Legally Committed	Y	Guaranteed Endowment Policies (sinking)	Other	Other	Variable	Monthly	.00	312 279	3 598 527	
4 9331734880	8/30/2017	3/31/2021	4 Years	.00 0	Not Committed	Y	Deposits - Bank	Banks	ABSA	Variable	Monthly	3.30	76 829	10 241 461	-76 829
5 2079314583	7/20/2020	1/18/2021	6 Months	00.	Not Committed	Y	Deposits - Bank	Banks	ABSA	Fixed	Monthly	5.30	2 642 739	100 000 000	-102 642 739
6 2079219751	7/27/2020	1/27/2021	5 Months	.00 0	Not Committed	Y	Deposits - Bank	Banks	ABSA	Fixed	Monthly	5.05	2 545 753	100 000 000	-102 545 753
7 2079279937	8/3/2020	2/3/2021	6 Months	00.	Not Committed	Y	Deposits - Bank	Banks	ABSA	Fixed	Monthly	5.05	2 545 753	100 000 000	-102 545 753
8 259	10/27/2020	4/26/2021	6 Months	00.	Not Committed	Y	Deposits - Bank	Banks	NEDBANK	Fixed	Monthly	3.97		100 000 000	
9 207948114	10/27/2020	2/27/2021	4 Months	00.	Not Committed	Y	Deposits - Bank	Banks	ABSA	Fixed	Monthly	4.04	1 339 287	100 000 000	-101 339 287
10 74884037927	1/25/202	5/25/2021	4 Months	.00 0	Not Committed	Y	Deposits - Bank	Banks	FNB	Fixed	Monthly	4.51			
11 74884457414	1/27/202	6/28/2021	5 Months	.00 0	Not Committed	Y	Deposits - Bank	Banks	FNB	Fixed	Monthly	4.54			
12 2079279937	2/3/202	5/4/2021	3 Months	.00 0	Not Committed	Y	Deposits - Bank	Banks	ABSA	Fixed	Monthly	4.42			
13 2079481114	2/25/202	4/26/2021	2 Months	.00 0	Not Committed	Y	Deposits - Bank	Banks	ABSA	Fixed	Monthly	4.38			
igures															


Investment Top Up this Qrt	Balance at End of Qr
375 000 780 000 90 000	17 555 176 31 209 41 4 000 806 10 241 46
	100 000 000
100 000 000 100 000 000 100 000 000 100 000 0	100 000 000 100 000 000 100 000 000 100 000 0

Western Cape: Swellendam(WC034) - Investment Monitoring for 3rd Quarter ended 31 March 2021

Muni nvestment Investment No Ref No	Start Date	Planned End Date	Investment Term Term Number Unit	Commission Commission Paid Recipient		Capital Guarantee	Investment Type	Investment Group	Investment Institution	Type of Interest	Timing of Interest Payment	Interest Rate per Annum	Interest Accrued this Qrt	Balance at Begin of Qrt	Partial/Premature Withdrawal this Qrt	Investment Top Up this Qrt	Balance at End of Qrt
1 288807995	7/29/202		29 Days	00.	Not Committed	Y	Deposits - Bank	Banks	Standard Bank	Fixed	Monthly	4.38					
2 37881000058	2/2/202		2 Months	00.	Not Committed	Y	Deposits - Bank	Banks	NEDBANK	Fixed	Monthly	4.10	78 181			12 000 000	12 078 181
3 37881000058	12/3/202		2 Months	.00 0	Not Committed	Y	Deposits - Bank	Banks	NEDBANK	Fixed	Monthly	3.90	41 031	12 037 183	-12 078 214		
4 37881000058	9/30/202		1 Months	.00 0	Not Committed	Y	Deposits - Bank	Banks	NEDBANK	Fixed	Monthly	3.70					
5 37881000058	11/2/202	0 12/3/2020	1 Months	00.	Not Committed	Y	Deposits - Bank	Banks	NEDBANK	Fixed	Monthly	3.73					
6 288807995	12/3/202		2 Months	00.	Not Committed	Y	Deposits - Bank	Banks	Standard Bank	Fixed	Monthly	4.25	85 233	12 000 000	-12 085 233		
7 288807995	2/2/202	1 4/6/2021	2 Months	00.	Not Committed	Y	Deposits - Bank	Banks	Standard Bank	Fixed	Monthly	4.10	78 230			12 000 000	12 078 230
8 288807995	11/2/202	0 12/3/2020	1 Months	00.	Not Committed	Y	Deposits - Bank	Banks	Standard Bank	Fixed	Monthly	3.93					
9 37881000058	12/17/201	9 1/17/2020	1 Months	.00 0	Not Committed	Y	Deposits - Bank	Banks	NEDBANK	Fixed	Monthly	7.20					
10 288807995	11/15/201	9 12/17/2019	1 Months	.00 0	Not Committed	Y	Deposits - Bank	Banks	Standard Bank	Fixed	Monthly	7.33					
11 288807995	9/12/201	9 6/29/2020	10 Months	.00 0	Not Committed	Y	Deposits - Bank	Banks	Standard Bank	Fixed	Monthly	6.35					
12 288807995	5/22/202	0 6/23/2020	1 Months	.00 0	Not Committed	Y	Deposits - Bank	Banks	Standard Bank	Fixed	Monthly	4.73					
13 288807995	4/20/202	0 5/22/2020	1 Months	.00 0	Not Committed	Y	Deposits - Bank	Banks	Standard Bank	Fixed	Monthly	5.10					
14 288807995	3/18/202	0 4/20/2020	1 Months	00.	Not Committed	Y	Deposits - Bank	Banks	Standard Bank	Fixed	Monthly	6.68					
15 37881000058	5/8/201	8 6/7/2018	29 Days	.00 0	Not Committed	Y	Deposits - Bank	Banks	NEDBANK	Fixed	Monthly	.00					
16 11004603024	7/31/202	0 8/31/2020	1 Months	.00 0	Not Committed	Y	Deposits - Bank	Banks	Other	Fixed	Monthly	3.85					
17 11004603024	8/31/202	0 9/30/2020	1 Months	.00 0	Not Committed	Y	Deposits - Bank	Banks	Other	Fixed	Monthly	3.45					
18 11004603024	9/30/202	0 10/30/2020	1 Months	.00 0	Not Committed	Y	Deposits - Bank	Banks	Other	Fixed	Monthly	3.35					
19 11004603024	3/18/201	9 4/20/2020	1 Years	.00 0	Not Committed	Y	Deposits - Bank	Banks	Other	Fixed	Monthly	6.52					
20 2078540280	6/18/202	0 12/18/2020	6 Months	.00 0	Not Committed	Y	Deposits - Bank	Banks	ABSA	Fixed	Monthly	5.15					
21 2078540280	12/18/202	0 6/18/2021	6 Months	.00 0	Not Committed	Y	Deposits - Bank	Banks	ABSA	Fixed	Monthly	3.88	6 696	701 042			707 738
22 2079491060	2/8/202	1 4/12/2021	2 Months	.00 0	Not Committed	Y	Deposits - Bank	Banks	ABSA	Fixed	Monthly	4.09	69 922			12 000 000	12 069 922
23 2079541253	12/9/202	0 2/8/2021	2 Months	.00 0	Not Committed	Y	Deposits - Bank	Banks	ABSA	Fixed	Monthly	4.11	51 347	12 031 078	-12 082 425		

Western Cape: Theewaterskloof(WC031) - Investment Monitoring for 3rd Quarter ended 31 March 2021

Muni			Investment								Timing of	Interest	Interest	Balance	Partial/Premature	Investment
	Start	Planned	Term Term	Commission Commission		Capital			Investment	Type of	Interest	Rate	Accrued	at Begin	Withdrawal	Top Up
No Ref No	Date	End Date	Number Unit	Paid Recipient	Committed	Guarantee Invest	tment Type	Investment Group	Institution	Interest	Payment	per Annum	this Qrt	of Qrt	this Qrt	this Qrt
1 93 0013 5651	7/1/201	9 6/30/2020	12 Months	.00 I	Not Committed	Y Depos	its - Bank	Banks	ABSA	Variable	Monthly	7.00	97 145	12 884 939		
2 93 0013 5415	7/1/201	9 6/30/2020	12 Months	.00 [Not Committed	Y Depos	its - Bank	Banks	ABSA	Variable	Monthly	7.00	201 477	26 291 159		
3 90 9522 5460	7/1/201	9 6/30/2020	12 Months	.00 0	Not Committed	Y Depos	its - Bank	Banks	ABSA	Variable	Annually	6.70	43 519	7 659 224		
4 088907139005	9/1/201	4 9/1/2019	5 Years	.00 0	Not Committed	Y Depos	its - Bank	Banks	Standard Bank	Fixed	Monthly	10.22				
5 0	1/9/201	7 6/30/2019	2 Years	.00 0	Not Committed	Y Depos	its - Bank	Insurance Companies and Private Pension Funds	Sanlam	Variable	Monthly	.00		241 045		
088 907 139 6 011 378817153160		19 12/11/2019	3 Months	ü 00.	Not Committed	Y Depos	its - Bank	Banks	Standard Bank	Fixed	Monthly	7.55				
7 00000 378817153160		19 12/11/2019	3 Months	.00 0	Not Committed	Y Depos	its - Bank	Banks	NEDBANK	Fixed	Monthly	7.55				
8 00000	10/4/201	9 10/4/2024	5 Years	.00 0	Not Committed	Y Depos	its - Bank	Banks	NEDBANK	Fixed	Annually	9.75	240 411	11 215 411		
9 2079426522 088907139-	9/22/202	20 12/22/2020	3 Months	00.	Not Committed	Y Depos	its - Bank	Banks	ABSA	Fixed	Monthly	3.93				
10 012	9/22/202	3/22/2021	6 Months	.00 [Not Committed	Y Depos	its - Bank	Banks	Standard Bank	Fixed	Semi-annually	4.00	997 260	50 000 000	-50 997 260	
11 2079685594 088907139-	3/4/202	21 6/4/2021	3 Months	00.	Not Committed	Y Depos	its - Bank	Banks	ABSA	Fixed	Semi-annually	4.38				50 000 000
12 013	3/29/202	6/29/2021	3 Months	.00 I	Not Committed	Y Depos	its - Bank	Banks	Standard Bank	Fixed	Semi-annually	4.45				50 000 000



Western Cape: Overberg(DC3) - Investment Monitoring for 3rd Quarter ended 31 March 2021

Investment In		Start Date	Planned End Date	Investment Term Term Number Unit	Commission Commission Paid Recipient	Committed	Capital Guarantee Inves	estment Type	Investment Group	Investment Institution	Type of Interest	Timing of Interest Payment	Interest Rate per Annum	Interest Accrued this Qrt	Balance at Begin of Qrt	Partial/Premature Withdrawal this Qrt	Investment Top Up this Qrt	Balance at End of Qrt
1 90	287551045	8/23/201	3 6/30/2023	10 Years	.00 0	Not Committed	N Depor	osits - Bank	Banks	ABSA	Variable	Monthly	2.95	5 837	800 485			806 322
2 9	287550641	9/5/201	3 6/30/2023	10 Years	.00 0	Not Committed	N Depo	osits - Bank	Banks	ABSA	Variable	Monthly	3.30	10 439	1 431 209		119 842	1 561 490
3 3	37881714042	9/25/201	8 6/30/2023	5 Years	.00 0	Not Committed	N Depo	osits - Bank	Banks	NEDBANK	Variable	Monthly	3.40	43 906	1 630 658	-20 600 000	40 500 000	21 574 564
4 9	3358892970	7/9/202	0 6/30/2023	3 Years	00.0	Not Committed	N Depor	osits - Bank	Banks	ABSA	Variable	Monthly	4.60	482 671	50 262 572	-25 000 000	10 000 000	35 745 243

Western Cape: George(WC044) - Investment Monitoring for 3rd Quarter ended 31 March 2021

Muni			Investment								Timing of	Interest	Interest	Balance	Partial/Premature	Investment
Investment Investment	Start	Planned	Term Term	Commission Commission		Capital			Investment	Type of	Interest	Rate	Accrued	at Begin	Withdrawal	Top Up
No Ref No	Date	End Date	Number Unit	Paid Recipient	Committed	Guarantee	Investment Type	Investment Group	Institution	Interest	Payment	per Annum	this Qrt	of Qrt	this Qrt	this Qrt
1.1	6/29/2016	6 7/29/2016	1 Months	.00 0	Not Committed	N	Deposits - Bank	Other	NEDBANK	Fixed	Annually	7.56				
2 2	6/29/2016	6 7/29/2016	1 Months	.00 0	Not Committed	N	Deposits - Bank	Banks	Standard Bank	Fixed	Annually	7.60				
3 3	8/5/2016		1 Months	.00 0	Not Committed	N	Deposits - Bank	Other	NEDBANK	Fixed	Annually	7.64				
4 4	8/5/2016		2 Months	.00 0	Not Committed	N	Deposits - Bank	Other	NEDBANK	Fixed	Annually	7.74				
5 5		6 11/15/2016	1 Months	.00 0	Not Committed	N	Deposits - Bank	Other	NEDBANK	Fixed	Annually	7.74				
6 6		6 1/15/2017	2 Months	.00 0	Not Committed		Deposits - Bank	Other	NEDBANK	Fixed	Annually	8.20				
77	3/10/2017		1 Months	.00 0	Not Committed		Deposits - Bank	Banks	Standard Bank	Fixed	Annually	7.78				
8 8		7 5/10/2017	2 Months	.00 0	Not Committed		Deposits - Bank	Banks	Standard Bank	Fixed	Annually	7.90				
99	5/19/2017		1 Months	.00 0	Not Committed		Deposits - Bank	Other	NEDBANK	Fixed	Annually	7.76				
10 10	5/19/2017		2 Months	.00 0	Not Committed		Deposits - Bank	Other	NEDBANK	Fixed	Annually	7.89				
11 11		7 9/19/2017	2 Months	.00 0	Not Committed		Deposits - Bank	Other	NEDBANK	Fixed	Annually	7.44				
12 12		7 8/19/2017	1 Months	.00 0	Not Committed		Deposits - Bank	Banks	ABSA	Fixed	Annually	7.15				
13 13		7 11/28/2017	2 Months	.00 0	Not Committed		Deposits - Bank	Banks	Standard Bank	Fixed	Annually	7.63				
14 14		7 1/22/2018	2 Months	.00 0	Not Committed		Deposits - Bank	Insurance Companies and Private Pension Funds	Old Mutual	Fixed	Annually	7.90				
15 15	1/5/2018		2 Months	.00 0	Not Committed		Deposits - Bank	Other	NEDBANK	Fixed	Annually	7.70				
16 16	2/6/2018		2 Months	.00 0	Not Committed		Deposits - Bank	Banks	Standard Bank	Fixed	Annually	7.73				
17 17		8 5/27/2018	3 Months	.00 0	Not Committed		Deposits - Bank	Banks	NEDBANK	Fixed	Annually	7.80				
18 18		8 4/18/2018	1 Months	.00 0	Not Committed		Deposits - Bank	Banks	Standard Bank	Fixed	Annually	7.57				
19 19		B 6/11/2018	2 Months	00. 00.	Not Committed		Deposits - Bank	Banks	NEDBANK	Fixed	Annually	7.47 7.37				
20 20		8 5/22/2018	1 Months		Not Committed		Deposits - Bank	Banks	NEDBANK	Fixed	Annually					
21 21		8 5/29/2018 8 7/28/2018	1 Months 2 Months	00.0 00.0	Not Committed Not Committed		Deposits - Bank Deposits - Bank	Banks Banks	Standard Bank Standard Bank	Fixed Fixed	Annually	7.35 7.45				
22 22 23 23		B 8/13/2018	2 Months	.00 0	Not Committed		Deposits - Bank	Banks	Standard Bank	Fixed	Annually Annually	7.53				
23 23 23		B 10/15/2018	1 Months	.00 0	Not Committed		Deposits - Bank	Banks	ABSA	Fixed	Annually	7.55				
25 25		B 11/12/2018	2 Months	.00 0	Not Committed		Deposits - Bank	Banks	NEDBANK	Fixed	Annually	7.70				
26 26		9 3/20/2020	6 Months	.00 0	Not Committed		Deposits - Bank	Banks	NEDBANK	Fixed	Annually	8.00				
27 27		9 3/20/2020	6 Months	.00 0	Not Committed		Deposits - Bank	Banks	NEDBANK	Fixed	Annually	8.00				
28 28		9 12/20/2019	3 Months	.00 0	Not Committed		Deposits - Bank	Banks	NEDBANK	Fixed	Annually	7.55				
29 29		9 3/20/2020	6 Months	.00 0	Not Committed		Deposits - Bank	Banks	NEDBANK	Fixed	Annually	8.00				
30 30	3/26/2020		6 Months	0.00	Not Committed		Deposits - Bank	Banks	NEDBANK	Fixed	Annually	6.68				
31 31	3/26/2020		6 Months	00.0	Not Committed		Deposits - Bank	Banks	NEDBANK	Fixed	Annually	6.68				
32 32		9/26/2020	6 Months	.00 0	Not Committed	N	Deposits - Bank	Banks	NEDBANK	Fixed	Annually	6.68				
33 33	3/26/2020	0 6/26/2020	3 Months	.00 0	Not Committed	N	Deposits - Bank	Banks	Standard Bank	Fixed	Annually	6.33				
34 34	3/26/2020	0 6/26/2020	3 Months	.00 0	Not Committed	N	Deposits - Bank	Banks	Standard Bank	Fixed	Annually	6.33				
35 35	3/26/2020	0 6/26/2020	3 Months	.00 0	Not Committed	N	Deposits - Bank	Banks	Standard Bank	Fixed	Annually	6.33				
36 36		0 5/26/2020	2 Months	.00 0	Not Committed	N	Deposits - Bank	Banks	Standard Bank	Fixed	Annually	6.25				
37 37	3/26/2020	0 5/26/2020	2 Months	.00 0	Not Committed	N	Deposits - Bank	Banks	Standard Bank	Fixed	Annually	6.25				
38 38	9/10/2020	0 12/11/2020	3 Months	.00 0	Not Committed	N	Deposits - Bank	Banks	FNB	Fixed	Annually	4.11			-300 000 000	300 000 000
39 39	9/10/2020	0 11/11/2020	2 Months	.00 0	Not Committed	N	Deposits - Bank	Banks	FNB	Fixed	Annually	4.09			-200 000 000	200 000 000
40 40	3/31/202		6 Months	.00 0	Not Committed	N	Deposits - Bank	Banks	NEDBANK	Fixed	Annually	4.97				100 000 000
41 41	3/31/202	1 6/30/2021	3 Months	.00 0	Not Committed	N	Deposits - Bank	Banks	Standard Bank	Fixed	Annually	4.45				200 000 000



Western Cape: Hessequa(WC042) - Investment Monitoring for 3rd Quarter ended 31 March 2021

	Muni Investment	Start	Planned	Investment Term Term	Commission Commission		Capital		Investment	Type of	Timing of Interest	Interest Rate	Interest Accrued	Balance at Begin	Partial/Premature Withdrawal	Investment Top Up	Balance at End
	900002730100		End Date	Number Unit	Paid Recipient		Guarantee Investment Type	Investment Group	Institution	Interest	Payment	per Annum	this Qrt	of Qrt	this Qrt	this Qrt	of Qrt
	0 90032899	7/14/2014 12/5/2017		5 Years 7 Months	0 00.	Not Committed Not Committed		Banks Other	INVESTEC	Variable Fixed	Monthly Monthly	8.36	97 021	1 784 682	-84 000 000	92 260 000	10 141 703
3	90033092	12/11/2017	7/11/2018	7 Months	.00 0	Not Committed	Y Deposits - Bank	Other	INVESTEC	Fixed	Monthly	8.40					
	90033398/9	1/16/2018	7/16/2018	6 Months	0 00.	Not Committed		Other	INVESTEC	Fixed	Monthly	8.11					
	90033524/5 90033525/6	1/25/2018 1/25/2018		6 Months 7 Months	0 00.	Not Committed Not Committed		Banks Banks	NEDBANK	Fixed	Monthly Monthly	8.05 8.08					
	90033525/6	1/25/2018		8 Months	0 00.	Not Committed		Banks	NEDBANK	Fixed	Monthly	8.11					
	90033868/9	2/8/2018		6 Months	.00 0	Not Committed		Other	INVESTEC	Fixed	Monthly	8.05					
	90034013/4		10/22/2018	8 Months	0 00.	Not Committed		Other	INVESTEC	Fixed	Monthly	8.09					
	90034015/6 90034469/70	2/21/2018		7 Months 8 Months	0 00.	Not Committed Not Committed		Banks Other	NEDBANK INVESTEC	Fixed	Monthly Monthly	8.03 8.00					
	90034469/70 90034471/2		10/22/2018	7 Months	0 00.	Not Committed		Banks	NEDBANK	Fixed	Monthly	7.98					
	90034539/40		12/28/2018	9 Months	.00 0	Not Committed		Banks	NEDBANK	Fixed	Monthly	7.96					
	90034541/2	3/26/2018	1/25/2019	10 Months	0 00.	Not Committed		Banks	NEDBANK	Fixed	Monthly	8.07					
	9003453/4		11/23/2018	8 Months	0 00.	Not Committed		Banks	Standard Bank	Fixed	Monthly	7.90					
	90034545/6 9003470/1	3/26/2018 4/9/2018	12/14/2018 1/9/2019	9 Months 9 Months	0 00.	Not Committed Not Committed		Banks Banks	Standard Bank NEDBANK	Fixed Fixed	Monthly Monthly	7.92 7.93					
18	90034702/3	4/9/2018	2/8/2019	10 Months	.00 00.	Not Committed		Banks	NEDBANK	Fixed	Monthly	8.05					
	90034894/5	4/24/2018		10 Months	0 00.	Not Committed		Banks	NEDBANK	Fixed	Monthly	8.03					
	90035058/9 90035507/8	5/8/2018 5/30/2018	3/8/2019 7/2/2018	10 Months 1 Months	0 00.	Not Committed Not Committed		Banks Banks	Standard Bank Standard Bank	Fixed Fixed	Monthly Monthly	8.00 7.17					
	90035671/2	6/8/2018		2 Months	0 00.	Not Committed		Other	INVESTEC	Fixed	Monthly	7.32					
	90035857/8		11/19/2018	5 Months	0 00.	Not Committed		Banks	Standard Bank	Fixed	Monthly	7.83					
	9003620	7/13/2018		4 Months	0 00.	Not Committed		Other	INVESTEC	Fixed	Monthly	7.71					
	90036261/2 90036447/8		12/13/2018 3/20/2019	5 Months 8 Months	0 00.	Not Committed Not Committed		Other Other	INVESTEC	Fixed	Monthly Monthly	7.81 8.11					
	90036447/8 90036449	7/20/2018	3/20/2019	5 Months	0 00.	Not Committed		Banks	Standard Bank	Fixed	Monthly	8.11 7.75					
	90036720		1/17/2019	5 Months	0 00.	Not Committed		Banks	Standard Bank	Fixed	Monthly	7.88					
	90036719	8/17/2018		6 Months	0 00.	Not Committed		Other	INVESTEC	Fixed	Monthly	8.06					
	9003721/2/3 90037275/6	9/26/2018 9/26/2018		7 Months 6 Months	0 00.	Not Committed Not Committed		Other Banks	INVESTEC NEDBANK	Fixed	Monthly Monthly	8.16 8.18					
	90037275/6 90037481	9/26/2018		6 Months	.00 0	Not Committed		Banks	NEDBANK	Fixed	Monthly	8.18					
33	90037482	10/5/2018		7 Months	.00 00.	Not Committed		Banks	NEDBANK	Fixed	Monthly	8.18					
	90037483	10/5/2018	6/5/2019	8 Months	0 00.	Not Committed		Banks	NEDBANK	Fixed	Monthly	8.28					
	90037484/5 90037822	10/8/2018 10/25/2018		8 Months 7 Months	0 00.	Not Committed Not Committed		Banks Banks	NEDBANK	Fixed	Monthly Monthly	8.28					
	90037822	10/25/2018	6/25/2019	8 Months	0 00.	Not Committed		Banks	NEDBANK	Fixed	Monthly	8.33					
	90037824	10/25/2018		9 Months	.00 00.	Not Committed		Banks	NEDBANK	Fixed	Monthly	8.43					
	90038061	11/9/2018	4/9/2019	5 Months	0 00.	Not Committed		Other	INVESTEC	Fixed	Monthly	8.00					
	90038062 90038271/2/3/	11/9/2018	5/9/2019	6 Months	0 00.	Not Committed	Y Deposits - Bank	Banks	NEDBANK	Fixed	Monthly	8.28					
41	4		12/14/2018	16 Days	.00 0	Not Committed	Y Deposits - Bank	Banks	Standard Bank	Fixed	Monthly	7.30					
	90038516/517/ 518	12/7/2018	5/7/2019	5 Months	.00 0	Not Committed	Y Deposits - Bank	Other	INVESTEC	Fixed	Monthly	8.11					
	90038519	12/7/2018		4 Months	.00 0	Not Committed		Banks	NEDBANK	Fixed	Monthly	8.02					
44	90038798	12/20/2018	5/20/2019	5 Months	.00 0	Not Committed	Y Deposits - Bank	Other	INVESTEC	Fixed	Monthly	8.11					
45	90038799/800/	12/20/2018	6/20/2019	6 Months	.00 0	Not Committed	Y Deposits - Bank	Other	INVESTEC	Fixed	Monthly	8.19					
	90038851/52	1/10/2019		5 Months	.00 0	Not Committed		Other	INVESTEC	Fixed	Monthly	8.11					
	90038853/54	1/10/2019		6 Months	0 00.	Not Committed		Other	INVESTEC	Fixed	Monthly	8.18					
	90038855/56 90038857	1/10/2019		7 Months 8 Months	.00 0	Not Committed Not Committed		Banks Banks	NEDBANK	Fixed	Monthly Monthly	8.28					
	90038857 90039101/02	1/10/2019	9/10/2019 7/29/2019	6 Months	.00 0	Not Committed		Banks	NEDBANK	Fixed	Monthly	8.36					
	90039103	1/8/2019		2 Months	0 00.	Not Committed		Banks	Standard Bank	Fixed	Monthly	7.45					
	90039294/96	2/13/2019		12 Days	0 00.	Not Committed		Banks	Standard Bank	Fixed	Monthly	7.30					
	90039547/48 90039549	2/22/2019		5 Months 6 Months	.00 0	Not Committed Not Committed		Banks Banks	NEDBANK	Fixed	Monthly	8.16 8.31					
	90039549 90039632/33		8/28/2019	6 Months	0 00.	Not Committed		Banks	NEDBANK	Fixed	Monthly	8.28					
56	90039629	2/28/2019		7 Months	0 00.	Not Committed		Other	INVESTEC	Fixed	Monthly	8.23					
57	90039762/63/6 4	3/8/2019	3/20/2019	12 Davs	.00 0	Not Committed	Y Deposits - Bank	Banks	Standard Bank	Fixed	Monthly	7.30					
	4 90039954	3/25/2019		5 Months	0 00.	Not Committed		Other	INVESTEC	Fixed	Monthly	8.11					
	90039952/53	3/25/2019		6 Months	0 00.	Not Committed		Banks	FNB	Fixed	Monthly	8.09					
	90039955/56 90039957/58	3/25/2019 3/25/2019	10/25/2019 11/25/2019	7 Months 8 Months	0 00.	Not Committed Not Committed		Other Other	INVESTEC INVESTEC	Fixed	Monthly Monthly	8.11 8.18					
	90039957/58 90039960/61		4/27/2019	1 Months	0 00.	Not Committed		Banks	Standard Bank	Fixed	Monthly	7.45					
	90040169/70	4/5/2019		5 Months	.00 0	Not Committed		Banks	NEDBANK	Fixed	Monthly	8.16					
	90040308/09	4/12/2019		6 Months	.00 0	Not Committed		Banks	NEDBANK	Fixed	Monthly	8.32					
	90040310 90040511/12	4/12/2019 5/2/2019	11/12/2019 10/2/2019	7 Months 5 Months	0 00.	Not Committed Not Committed		Banks Other	NEDBANK INVESTEC	Fixed	Monthly Monthly	8.36 8.00					
	90040513/14	5/2/2019	11/4/2019	6 Months	.00 0	Not Committed		Other	INVESTEC	Fixed	Monthly	8.13					
	90040634	5/10/2019		8 Months	.00 0	Not Committed		Banks	ABSA	Fixed	Monthly	8.11					
	90040635/36		11/11/2019	6 Months	.00 0	Not Committed		Other	INVESTEC	Fixed	Monthly	8.11					
	90040637 90040761		12/10/2019 11/21/2019	7 Months 6 Months	0 00.	Not Committed Not Committed		Banks Banks	NEDBANK FNB	Fixed Fixed	Monthly Monthly	8.33 8.07					
	90040761		12/19/2019	7 Months	0 00.	Not Committed		Banks	NEDBANK	Fixed	Monthly	8.31					
73	90041437/39	6/24/2019	12/13/2019	6 Months	.00 0	Not Committed	Y Deposits - Bank	Banks	Standard Bank	Fixed	Monthly	7.86					
	90041549/50 90041551/54	6/28/2019	1/28/2020	7 Months 8 Months	.00 0	Not Committed		Banks Banks	NEDBANK	Fixed	Monthly	8.06					
	90041551/54 90041555/56		2/28/2020 7/17/2019	8 Months 19 Days	0 00.	Not Committed Not Committed		Banks Banks	NEDBANK Standard Bank	Fixed	Monthly Monthly	8.08 7.53					
	90041557/58		11/28/2019	5 Months	0 00.	Not Committed		Banks	Standard Bank	Fixed	Monthly	8.13					
	90041602-03	7/10/2019		8 Months	0 00.	Not Committed		Other	INVESTEC	Fixed	Monthly	7.76					
	90041604-05		2/10/2020	7 Months	0 00.	Not Committed		Banks	NEDBANK	Fixed	Monthly	8.05					
80	90041839-40	7/22/2019	1/22/2020	6 Months	0 00.	Not Committed	Y Deposits - Bank	Banks	FNB	Fixed	Monthly	7.74					

81 90041841-42	7/22/2019		7 Months	.00 0	Not Committed Y	Deposits - Bank	Banks	NEDBANK	Fixed	Monthly	7.96					
82 90042109-10	8/8/2019	1/8/2020	5 Months	.00 0	Not Committed Y	Deposits - Bank	Banks	NEDBANK	Fixed	Monthly	7.75					
83 90042111-12	8/8/2019	12/9/2019	4 Months	.00 0	Not Committed Y	Deposits - Bank	Banks	Standard Bank	Fixed	Monthly	7.65					
84 90042248	8/16/2019	3/16/2020	7 Months	.00 0	Not Committed Y	Deposits - Bank	Banks	NEDBANK	Fixed	Monthly	7.96					
85 900442379-80	8/23/2019	3/20/2020	7 Months	.00 0	Not Committed Y	Deposits - Bank	Banks	NEDBANK	Fixed	Monthly	7.90					
86 90042451-52	8/29/2019	3/30/2020	7 Months	.00 0	Not Committed Y	Deposits - Bank	Banks	NEDBANK	Fixed	Monthly	7.91					
87 90042554-55	9/9/2019	4/10/2020	7 Months	.00 0	Not Committed Y	Deposits - Bank	Banks	NEDBANK	Fixed	Monthly	7.88					
88 90042627	9/16/2019	4/16/2020	7 Months	.00 0	Not Committed Y	Deposits - Bank	Banks	NEDBANK	Fixed	Monthly	7.88					
89 90042804	9/20/2019	4/20/2020	7 Months	.00 0	Not Committed Y	Deposits - Bank	Banks	NEDBANK	Fixed	Monthly	7.91					
90 90042856	9/26/2019	4/28/2020	7 Months	.00 0	Not Committed Y	Deposits - Bank	Banks	ABSA	Fixed	Monthly	7.60					
90042925-																
91 90042926	10/2/2019	5/4/2020	7 Months	.00 0	Not Committed Y	Deposits - Bank	Banks	ABSA	Fixed	Monthly	7.61					
92 90043105 93 90043189		5/14/2020	7 Months 7 Months	0 00.	Not Committed Y Not Committed Y	Deposits - Bank Deposits - Bank	Banks Banks	NEDBANK	Fixed	Monthly	7.83					
93 90043189 94 90043210	10/17/2019	5/18/2020	7 Months 7 Months	.00 0	Not Committed Y Not Committed Y	Deposits - Bank Deposits - Bank	Banks	ABSA	Fixed	Monthly	7.55					
95 90043210 95 90043366-67	11/5/2019	5/5/2020	6 Months	.00 0	Not Committed Y	Deposits - Bank	Banks	FNB	Fixed	Monthly	7.55					
90043766-	11/3/2018	3/3/2020	0 Montais	.00 0	Not Committee	Deposits - Darik	Daliks	FND	FIXED	Monany	7.76					
96 90043769	11/26/2019	6/26/2020	7 Months	.00 0	Not Committed Y	Deposits - Bank	Banks	ABSA	Fixed	Monthly	7.63					
97 90043511-12	11/12/2019	6/12/2020	7 Months	.00 0	Not Committed Y	Deposits - Bank	Banks	ABSA	Fixed	Monthly	7.60					
90043967-																
98 90043968 90043974-	12/5/2019	7/6/2020	7 Months	.00 0	Not Committed Y	Deposits - Bank	Banks	Standard Bank	Fixed	Monthly	7.65					
99 90043976	12/9/2019	7/9/2020	7 Months	.00 0	Not Committed Y	Deposits - Bank	Banks	ABSA	Fixed	Monthly	7.65					
90044437-																
100 90044438	1/8/2020	8/21/2020	6 Months	.00 0	Not Committed Y	Deposits - Bank	Banks	NEDBANK	Fixed	Monthly	7.85					
90044327-									_							
101 90044328 90044329-	1/8/2020	7/8/2020	6 Months	0 00.	Not Committed Y	Deposits - Bank	Other	INVESTEC	Fixed	Monthly	7.62					
102 90044330	1/21/2020	7/8/2020	7 Months	.00 0	Not Committed Y	Deposits - Bank	Banks	NEDBANK	Fixed	Monthly	7.70					
90044651-																
103 90044653	1/31/2020	8/31/2020	7 Months	.00 0	Not Committed Y	Deposits - Bank	Banks	ABSA	Fixed	Monthly	7.40					
90044737-									_							
104 90044738 105 90044739	2/12/2020 2/12/2020	6/12/2020 7/6/2020	4 Months 5 Months	0 00.	Not Committed Y Not Committed Y	Deposits - Bank Deposits - Bank	Banks Banks	Standard Bank Standard Bank	Fixed	Monthly Monthly	7.48					
106 90044740	2/12/2020	8/12/2020	6 Months	.00 0	Not Committed Y	Deposits - Bank	Banks	Standard Bank	Fixed	Monthly	7.65					
107 90045086-87	3/3/2020	8/12/2020	5 Months	.00 0	Not Committed Y	Deposits - Bank	Banks	NEDBANK	Fixed	Monthly	7.45		.00	.00	.00	.00
108 90045088-89	3/3/2020	8/12/2020	5 Months	.00 0	Not Committed Y	Deposits - Bank	Banks	NEDBANK	Fixed	Monthly	7.40		.00		.00	.00
109 90045090-91	3/3/2020	8/12/2020	5 Months	.00 0	Not Committed Y	Deposits - Bank	Banks	NEDBANK	Fixed	Monthly	7.55		.00	.00	.00	.00
110 90045092-93		8/12/2020	5 Months	.00 0	Not Committed Y	Deposits - Bank	Banks	NEDBANK	Fixed	Monthly	7.60		.00	.00	.00	.00
111 90045315		8/12/2020	5 Months	.00 0	Not Committed Y	Deposits - Bank	Banks	NEDBANK	Fixed	Monthly	7.21		.00	.00	.00	.00
112 90045316	3/17/2020	8/12/2020	5 Months	.00 0	Not Committed Y	Deposits - Bank	Banks	NEDBANK	Fixed	Monthly	7.23		.00	.00	.00	.00
113 90045317	3/17/2020	8/12/2020	5.00 Months	.00 0	Not Committed Y	Deposits - Bank	Banks	NEDBANK	Fixed	Monthly	7.26	.00	.00	.00	.00	.00
114 90045400-01	3/20/2020	8/12/2020	5.00 Months	.00 0	Not Committed Y	Deposits - Bank	Banks	Standard Bank	Fixed	Monthly	6.53	.00	.00	.00	.00	.00
115 90045399		8/12/2020	5.00 Months	.00 0	Not Committed Y	Deposits - Bank	Banks	Standard Bank	Fixed	Monthly	6.55	.00	.00	.00	.00	.00
116 90045773-76	5/5/2020	6/20/2020	2.00 Months	.00 0	Not Committed Y	Deposits - Bank	Banks	FNB	Fixed	Monthly	5.10	.00	.00	.00	.00	.00
117 90045875-76		9/17/2020	4.00 Months	.00 0	Not Committed Y	Deposits - Bank	Banks	Standard Bank	Fixed	Monthly	5.25	.00	.00	.00	.00	.00
118 90045877-78		10/21/2020	5.00 Months	.00 0	Not Committed Y	Deposits - Bank	Banks	Standard Bank	Fixed	Monthly	5.30	.00	.00	.00	.00	.00
119 90045996-97		11/21/2020	6.00 Months	.00 0	Not Committed Y	Deposits - Bank	Banks	NEDBANK	Fixed	Monthly	5.23	.00	.00	.00	.00	.00
120 90045998-99		12/22/2020	7.00 Months	.00 0	Not Committed Y	Deposits - Bank	Banks	NEDBANK	Fixed	Monthly	5.23	.00	.00	.00	.00	.00
121 90046095-96		12/18/2020	7.00 Months	.00 0	Not Committed Y	Deposits - Bank	Banks	Standard Bank	Fixed	Monthly	5.10	.00	.00	.00	.00	.00
122 90046091-94 123 90046679-80	5/29/2020 6/30/2020	11/23/2020 11/2/2020	6.00 Months 4.00 Months	0 00.	Not Committed Y Not Committed Y	Deposits - Bank Deposits - Bank	Banks Banks	Standard Bank NEDBANK	Fixed Fixed	Monthly Monthly	5.08 4.65	.00. .00	.00. .00	.00	.00 .00	.00 .00
123 900466/9-80	6/30/2020	11/2/2020	4.00 Months 5.00 Months	.000	Not Committee Y	Deposits - Bank Deposits - Bank	Banks	NEUBANK Standard Bank	Fixed	Monthly	4.65	.00	.00	.00	.00	.00
125 90046685-86	7/8/2020	10/8/2020	3.00 Months	.00 0	Not Committed Y	Deposits - Bank	Banks	Standard Bank	Fixed	Monthly	4.65	.00	.00	.00	.00	.00
126 90046687-88	7/8/2020	12/8/2020	5.00 Months	.00 0	Not Committed Y	Deposits - Bank	Banks	Standard Bank	Fixed	Monthly	4.75	.00	.00	.00	.00	.00
127 90046689	7/8/2020	1/8/2021	6.00 Months	.00 0	Not Committed Y	Deposits - Bank	Banks	Standard Bank	Fixed	Monthly	4.78	120 356.00	5 000 000.00	-5 120 356.00	.00	.00
128 90046904-05	7/17/2020	1/18/2021	6.00 Months	.00 0	Not Committed Y	Deposits - Bank	Banks	Standard Bank	Fixed	Monthly	4.75	240 753.00	10 000 000.00	-10 240 753.00	.00	.00
129 90047115-16	7/30/2020	2/1/2021	6.00 Months	.00 0	Not Committed Y	Deposits - Bank	Banks	Standard Bank	Fixed	Monthly	4.60	235 701.00	10 000 000.00	-10 235 701.00	.00	.00
130 90047202-03	8/14/2020	1/14/2021	5.00 Months	.00 0	Not Committed Y	Deposits - Bank	Banks	NEDBANK	Fixed	Monthly	4.08	171 025.00	10 000 000.00	-10 171 025.00	.00	.00
131 90047204-05	8/14/2020	2/16/2021	6.00 Months	.00 0	Not Committed Y	Deposits - Bank	Banks	NEDBANK	Fixed	Monthly	4.10	208 932.00	10 000 000.00	-10 208 932.00	.00	.00
132 90047333	8/21/2020	2/20/2021	6.00 Months	.00 0	Not Committed Y	Deposits - Bank	Banks	Standard Bank	Fixed	Monthly	4.10	103 904.00	5 000 000.00	-5 103 904.00	.00	.00
133 90047332	8/21/2020	1/21/2021	5.00 Months	.00 0	Not Committed Y	Deposits - Bank	Banks	FNB	Fixed	Monthly	4.02	84 255.00	5 000 000.00	-5 084 255.00	.00	.00
134 90047466	9/3/2020	2/3/2021	5.00 Months	.00 0	Not Committed Y	Deposits - Bank	Banks	FNB	Fixed	Monthly	4.04	84 674.00	5 000 000.00	-5 084 674.00	.00	.00
135 90047467-68	9/3/2020	3/3/2021	6.00 Months	.00 0	Not Committed Y	Deposits - Bank	Banks	FNB	Fixed	Monthly	4.06	201 332.00	10 000 000.00	-10 201 332.00	.00	.00
136 90047618-23		3/16/2021	6.00 Months	.00 0	Not Committed Y	Deposits - Bank	Banks	FNB	Fixed	Monthly	3.91	581 679.00	30 000 000.00	-30 581 679.00	.00	.00
137 90047624-27		6/17/2021	9.00 Months 7.00 Months	0 00.	Not Committed Y Not Committed Y	Deposits - Bank	Banks	Standard Bank	Fixed	Monthly	4.05	.00	20 000 000.00	.00	.00	20 000 000.00
138 90047697-98 139 90047699-01	9/22/2020 9/22/2020	4/22/2021 5/20/2021	7.00 Months 8.00 Months	0 00.	Not Committed Y Not Committed Y	Deposits - Bank Deposits - Bank	Banks Banks	FNB Standard Bank	Fixed	Monthly Monthly	3.86 4.05	.00	10 000 000.00	.00	.00 .00	10 000 000.00
139 90047699-01 140 90047796-97		5/20/2021 4/28/2021	8.00 Months 7.00 Months	.00 0	Not Committed Y	Deposits - Bank Deposits - Bank	Banks	Standard Bank FNB	Fixed	Monthly	4.05	.00	15 000 000.00	.00	.00	15 000 000.00
141 90047798-99	9/29/2020	5/28/2021	8.00 Months	.00 0	Not Committed Y	Deposits - Bank	Banks	Standard Bank	Fixed	Monthly	4.05	.00	10 000 000.00	.00	.00	10 000 000.00
142 90047903-04	10/9/2020	4/8/2021	6.00 Months	.00 0	Not Committed Y	Deposits - Bank	Banks	Standard Bank	Fixed	Monthly	3.98	.00	10 000 000.00	.00	.00	10 000 000.00
143 90048153	10/23/2020	5/24/2021	7.00 Months	.00 0	Not Committed Y	Deposits - Bank	Banks	Standard Bank	Fixed	Monthly	3.95	.00	5 000 000.00	.00	.00	5 000 000.00
144 90048154-55	10/23/2020	6/23/2021	8.00 Months	.00 0	Not Committed Y	Deposits - Bank	Banks	Standard Bank	Fixed	Monthly	3.95	.00	10 000 000.00	.00	.00	10 000 000.00
145 90048330-33	11/9/2020	6/9/2021	7.00 Months	.00 0	Not Committed Y	Deposits - Bank	Banks	NEDBANK	Fixed	Monthly	3.81	.00	20 000 000.00	.00	.00	20 000 000.00
146 90048330-33	11/9/2020	7/9/2021	8.00 Months	.00 0	Not Committed Y	Deposits - Bank	Banks	NEDBANK	Fixed	Monthly	3.81	.00	10 000 000.00	.00	.00	10 000 000.00
147 90048730-31	11/27/2020	7/27/2021	8.00 Months	.00 0	Not Committed Y	Deposits - Bank	Banks	NEDBANK	Fixed	Monthly	4.01	.00	10 000 000.00	.00	.00	10 000 000.00
148 90048732-33	11/27/2020	8/27/2021	9.00 Months	.00 0	Not Committed Y	Deposits - Bank	Banks	Standard Bank	Fixed	Monthly	4.15	.00	10 000 000.00	.00	.00	10 000 000.00
149 90048734-35	11/27/2020	9/27/2021	10.00 Months	.00 0	Not Committed Y	Deposits - Bank	Banks	Standard Bank	Fixed	Monthly	4.20	.00	10 000 000.00	.00	.00	10 000 000.00
150 90048917-18	12/4/2020	7/4/2021	7.00 Months	.00 0	Not Committed Y	Deposits - Bank	Banks	NEDBANK	Fixed	Monthly	4.33	.00	10 000 000.00	.00	.00	10 000 000.00
151 90048919	12/4/2020	8/4/2021	8.00 Months	.00 0	Not Committed Y	Deposits - Bank	Banks	Standard Bank	Fixed	Monthly	4.70	.00	5 000 000.00	.00	.00	5 000 000.00
152 90049054-55	11/27/2020	8/11/2021	8.00 Months	.00 0	Not Committed Y	Deposits - Bank	Banks	Standard Bank	Fixed	Monthly	4.72	.00	10 000 000.00	.00	.00	10 000 000.00
153 90049166-67	12/23/2020	8/23/2021	8.00 Months	.00 0	Not Committed Y	Deposits - Bank	Banks	NEDBANK	Fixed	Monthly	4.55	.00	10 000 000.00	.00	.00	10 000 000.00
154 90049168-69	12/23/2020	9/23/2021	9.00 Months	.00 0	Not Committed Y	Deposits - Bank	Banks	NEDBANK	Fixed	Monthly	4.60	.00	10 000 000.00	.00	.00	10 000 000.00
155 90049170-71 156 90049172-73		10/22/2021	10.00 Months 11.00 Months	.00 0	Not Committed Y Not Committed Y	Deposits - Bank Deposits - Bank	Banks Banks	Standard Bank Standard Bank	Fixed Fixed	Monthly	4.78	.00 .00	10 000 000.00	.00	.00	10 000 000.00
156 90049172-73 157 90049309-10		11/23/2021 9/15/2021	11.00 Months 8.00 Months	0 00.	Not Committed Y Not Committed Y	Deposits - Bank Deposits - Bank	Banks Banks	Standard Bank Standard Bank	Fixed	Monthly Monthly	4.80	.00	10 000 000.00	.00	.00 10 000 000.00	10 000 000.00
157 90049309-10 158 90049517-18		9/15/2021	9.00 Months	.00 0	Not Committed Y	Deposits - Bank Deposits - Bank	Banks	NEDBANK	Fixed	Monthly	4.67	.00	.00	.00	10 000 000.00	10 000 000.00
159 90049517-18		11/26/2021	10.00 Months	.00 0	Not Committed Y	Deposits - Bank	Banks	NEDBANK	Fixed	Monthly	4.67	.00	.00	.00	10 000 000.00	10 000 000.00
160 90049814		10/4/2021	8.00 Months	.00 0	Not Committed Y	Deposits - Bank	Banks	Standard Bank	Fixed	Monthly	4.60	.00	.00	.00	5 000 000.00	5 000 000.00
161 90049973		11/11/2021	9.00 Months	.00 0	Not Committed Y	Deposits - Bank	Banks	Standard Bank	Fixed	Monthly	4.65	.00	.00	.00	5 000 000.00	5 000 000.00

	162 90050182	2/26/2021 1	10/1/2021	7.00 Months	.00 0	Not Committed Y	Deposits - Bank	Banks	ABSA	Fixed	Monthly	4.68	.00	.00	.00	5 000 000.00	5 000 000.00
	163 90050183-84	2/26/2021 11	1/24/2021	9.00 Months	.00 0	Not Committed Y	Deposits - Bank	Banks	ABSA	Fixed	Monthly	4.80	.00	.00	.00	10 000 000.00	10 000 000.00
	164 90050185	2/26/2021 12	2/15/2021	10.00 Months	.00 0	Not Committed Y	Deposits - Bank	Banks	ABSA	Fixed	Monthly	4.85	.00	.00	.00	5 000 000.00	5 000 000.00
	165 90050444-45	3/12/2021 11	1/12/2021	8.00 Months	.00 0	Not Committed Y	Deposits - Bank	Banks	NEDBANK	Fixed	Monthly	4.83	.00	.00	.00	10 000 000.00	10 000 000.00
	166 90050626-27	3/26/2021 1	1/26/2022	10.00 Months	.00 0	Not Committed Y	Deposits - Bank	Banks	NEDBANK	Fixed	Monthly	5.12	.00	.00	.00	10 000 000.00	10 000 000.00
	167 90050028	3/26/2021 2	2/25/2022	11.00 Months	.00 0	Not Committed Y	Deposits - Bank	Banks	NEDBANK	Fixed	Monthly	5.21	.00	.00	.00	5 000 000.00	5 000 000.00
	168 90050629-30	3/26/2021 12	2/15/2021	9.00 Months	.00 0	Not Committed Y	Deposits - Bank	Banks	Standard Bank	Fixed	Monthly	4.97	.00	.00	.00	10 000 000.00	10 000 000.00
	169 90050645	3/30/2021 1	1/28/2022	10.00 Months	.00 0	Not Committed Y	Deposits - Bank	Banks	NEDBANK	Fixed	Monthly	5.04	.00	.00	.00	5 000 000.00	5 000 000.00
	170 90050646-47	3/30/2021 2	2/25/2022	11.00 Months	.00 0	Not Committed Y	Deposits - Bank	Banks	NEDBANK	Fixed	Monthly	5.13	.00	.00	.00	10 000 000.00	10 000 000.00
	igures																
Fi	inalised as																
at																	
20	021/05/05																

Western Cape: Knysna(WC048) - Investment Monitoring for 3rd Quarter ended 31 March 2021

Muni Investment Investment	Start	Planned	Investment Term Term	Commission Commission		Capital			Investment	Type of	Timing of Interest	Interest Rate	Interest Accrued	Balance at Begin	Partial/Premature Withdrawal	Investment Top Up	Balance at End
No Ref No	Date	End Date	Number Unit	Paid Recipient	Committed		Investment Type	Investment Group	Institution	Interest	Payment	per Annum	this Qrt	of Qrt	this Qrt	this Qrt	of Qrt
1 4096329674	6/30/202	0 7/1/2020	1 Days	.00 0	Not Committed	Y	Deposits - Bank	Banks	ABSA	Variable	Monthly	3.30	2 071	128 003	-163		129 911
2 9073297009	6/30/202		1 Months	0 00.	Not Committed		Deposits - Bank	Banks	ABSA	Fixed	Monthly	2.50		2 856			2 856
3 9358768030	7/2/202	0 7/3/2020	1 Days	0 00.	Legally Committed	Y	Deposits - Bank	Banks	ABSA	Variable	Monthly	4.20	38 080	3 646 958	-32		3 685 006
4 9359187403	7/1/202		1 Days	0 00.	Legally Committed	Y	Deposits - Bank	Banks	ABSA	Variable	Monthly	4.20	106 444	10 194 190	-32		10 300 602
5 21941500	5/1/201	7 5/2/2017	1 Days	0 00.	Legally Committed	Y	Deposits - Bank	Banks	Other	Variable	Monthly	3.50	81 417	10 992 946	-7 000 000		4 074 363
6 21941501	6/30/200	8 7/1/2008	1 Days	.00 0	Legally Committed	Y	Deposits - Bank	Banks	Other	Variable	Monthly	3.40	5	581			586
7 21941503 37881531940	3/17/202 5	1 3/18/2021	1 Days	0 00.	Not Committed	Y	Deposits - Bank	Banks	Other	Variable	Monthly	3.40	9 637			7 000 000	7 009 637
8 4 37881068957	8/5/201 1	2 8/6/2012	1 Days	0 00.	Legally Committed	Y	Deposits - Bank	Banks	NEDBANK	Variable	Monthly	3.40	96 172	12 769 251	-8 000 000		4 865 423
9 1 37881158212			1 Days	0 00.	Legally Committed		Deposits - Bank	Banks	NEDBANK	Variable	Monthly	3.40	556	66 000			66 556
10 1 37881078170			1 Days	0 00.	Legally Committed		Deposits - Bank	Banks	NEDBANK	Variable	Monthly	3.40	8 716	1 036 766			1 045 482
11 0 37881165855	7/5/202	0 7/6/2020	1 Days	.00 0	Legally Committed	Y	Deposits - Bank	Banks	NEDBANK	Variable	Monthly	3.40	26 073	3 101 279			3 127 352
12 1	3/17/202		1 Days	0 00.	Not Committed		Deposits - Bank	Banks	NEDBANK	Variable	Monthly	3.40	11 178			8 000 000	8 011 178
13 28856742002			1 Days	0 00.	Legally Committed	Y	Deposits - Bank	Banks	Standard Bank	Variable	Monthly	3.50	26 842	3 101 364			3 128 206
14 28856742002			1 Days	0 00.	Legally Committed		Deposits - Bank	Banks	Standard Bank	Variable	Monthly	3.50	11 940	1 379 546			1 391 486
15 28856742002			1 Days	0 00.	Legally Committed	Y	Deposits - Bank	Banks	Standard Bank	Variable	Monthly	3.50	3 226	372 695			375 921
16 28856742002	8 10/16/202	0 10/17/2020	1 Days	.00 0	Legally Committed	Y	Deposits - Bank	Banks	Standard Bank	Variable	Monthly	3.50	11 331	1 309 245			1 320 576

Western Cape: Mossel Bay(WC043) - Investment Monitoring for 3rd Quarter ended 31 March 2021

Muni			Investment								Timing of	Interest	Interest	Balance	Partial/Premature	Investment	Balance
Investment Investment	Start	Planned	Term Term	Commission Commission		Capital			Investment	Type of	Interest	Rate	Accrued	at Begin	Withdrawal	Top Up	at End
No Ref No	Date	End Date	Number Unit	Paid Recipient	Committed	Guarant	ee Investment Type	Investment Group	Institution	Interest	Payment	per Annum	this Qrt	of Qrt	this Qrt	this Qrt	of Qrt
03/788100580																	
1 7/000202		0 2/15/2021	9 Months	.00 None	Not Committed	Y	Deposits - Bank	Banks	NEDBANK	Fixed	Annually	5.58	206 384	31 068 608	-31 274 992		
03/788100580 2 7/000203		0 2/24/2021							NEDBANK	- ·		5.60	248 371	31 071 672	-31 320 043		
2 7/000203 03/788100580		0 2/24/2021	9 Months	.00 None	Not Committed	Y	Deposits - Bank	Banks	NEUBANK	Fixed	Annually	5.60	248 3/1	31 0/1 6/2	-31 320 043		
3 7/000204		0 1/14/2021	7 Months	.00 None	Not Committed	×	Deposits - Bank	Banks	NEDBANK	Fixed	Annually	5.37	19 126	10 332 499	-10 351 625		
03/788100580		0 1/14/2021	7 1001010		Not Committee		Deposito - Darix	Dumb	THE DEPARTY	1 1400	Pariduny	0.01	10 120	10 002 400	-10 001 020		
4 7/000205		0 1/21/2021	7 Months	.00 None	Not Committed	Y	Deposits - Bank	Banks	NEDBANK	Fixed	Annually	5.00	82 192	30 842 466	-30 924 658		
088728862-																	
5 088	6/22/202	0 3/11/2021	8 Months	.00 None	Not Committed	Y	Deposits - Bank	Banks	Standard Bank	Fixed	Annually	4.95	187 151	20 523 479	-20 710 630		
088728862-																	
6 089		0 3/24/2021	9 Months	.00 None	Not Committed	Y	Deposits - Bank	Banks	Standard Bank	Fixed	Annually	4.95	222 411	20 523 479	-20 745 890		
03/788100580																	
7 7/000206		0 4/15/2021	9 Months	.00 None	Not Committed	Y	Deposits - Bank	Banks	NEDBANK	Fixed	Annually	4.85	239 227	20 475 797			20 715 024
03/788100580										- ·							
8 7/000207		0 4/22/2021	9 Months	.00 None	Not Committed		Deposits - Bank	Banks	NEDBANK	Fixed	Annually	4.90	604 110	51 174 658			51 778 768
9 x1		0 7/21/2025	5 Years	.00 None	Not Committed		Deposits - Bank	Banks	Other	Fixed	Annually	3.72	3 881 218	15 000 000		7 500 000	26 381 218
10 20-7936-2057		0 5/13/2021	8 Months	.00 None	Not Committed	Y	Deposits - Bank	Banks	ABSA	Fixed	Annually	3.95	292 192	30 444 781			30 736 973
03/788100580 11 7/000208		0 5/24/2021	9 Months	.00 None	Not Committed	~	Deposits - Bank	Banks	NEDBANK	Fixed	Annually	4.01	395 803	40 602 500			40 998 303
088728862-	0/17/202	0 5/24/2021	9 Months	.uu None	Not Committed	T I	Deposits - bank	Dariks	NEUDANK	Fixed	Annually	4.01	390 003	40 602 500			40 996 303
12 092	8/26/202	0 6/10/2021	9 Months	.00 None	Not Committed	×	Deposits - Bank	Banks	Standard Bank	Fixed	Annually	4.43	163 664	15 232 767			15 396 431
088728862-	0.20.202																
13 093	9/3/202	0 6/10/2021	9 Months	.00 None	Not Committed	Y	Deposits - Bank	Banks	Standard Bank	Fixed	Annually	4.23	260 445	25 347 260			25 607 705
14 20-7940-1275	9/9/202	0 9/9/2025	5 Years	.00 None	Not Committed	Y	Deposits - Bank	Banks	ABSA	Fixed	Annually	7.00	3 019 301	77 174 000			80 193 301
088728862-																	
15 094	9/17/202	0 6/23/2021	9 Months	.00 None	Not Committed	Y	Deposits - Bank	Banks	Standard Bank	Fixed	Annually	4.06	200 254	20 235 863			20 436 117
088728862-																	
16 095		0 7/15/2021	9 Months	.00 None	Not Committed	Y	Deposits - Bank	Banks	Standard Bank	Fixed	Annually	4.02	198 384	20 171 933			20 370 317
03/788100580																	
17 7/000210		0 7/21/2021	7 Months	.00 None	Not Committed		Deposits - Bank	Banks	NEDBANK	Fixed	Annually	3.92	193 512	20 083 855			20 277 367
18 20-7957-2119		1 8/19/2021	7 Months	.00 None	Not Committed	Y	Deposits - Bank	Banks	ABSA	Fixed	Annually	4.35	506 507	50 000 000			50 506 507
03/788100580 19 7/000212		1 7/21/2021	6 Months	.00 None	Not Committed	~	Deposits - Bank	Banks	NEDBANK	Fixed	Annually	4.46	185 523			20 000 000	20 185 523
03/788100580		1 1/21/2021	0 Montais	.do None	Not Committee		Deposits - Dalik	Daliks	NEDDANK	FIABU	Putridaliy	4.40	103 323			20 000 000	20 105 525
20 7/000213		1 9/10/2021	7 Months	.00 None	Not Committed	×	Deposits - Bank	Banks	NEDBANK	Fixed	Annually	4.50	280 908			30 000 000	30 280 908
21 2079642544		1 11/24/2021	9 Months	.00 None	Not Committed		Deposits - Bank	Banks	ABSA	Fixed	Annually	4.00	115 003			20 000 000	20 115 003
22 2079642536		1 9/23/2021	7 Months	.00 None	Not Committed		Deposits - Bank	Banks	ABSA	Fixed	Annually	4.74	57 140			10 000 000	10 057 140
23 2079642528		1 10/14/2021	7 Months	.00 None	Not Committed		Deposits - Bank	Banks	ABSA	Fixed	Annually	4.74	114 279			20 000 000	20 114 279
24 2079642560		1 10/22/2021	8 Months	.00 None	Not Committed		Deposits - Bank	Banks	ABSA	Fixed	Annually	4.74	114 279			20 000 000	20 114 279
24 2079642560		10/22/2021	o Montris	.ov None	Not Committed		Depusits - Dank	Daliko	ADGA	Fixed	Annually	4.74	114 279			20 000 000	20 114 279
25 7/000215		1 11/10/2021	7 Months	.00 None	Not Committed	Y	Deposits - Bank	Banks	NEDBANK	Fixed	Annually	4.77	44 424			20 000 000	20 044 424
03/788100580											,						
26 7/000216		1 12/17/2021	8 Months	.00 None	Not Committed	Y	Deposits - Bank	Banks	NEDBANK	Fixed	Annually	4.82	68 697			40 000 000	40 068 697
Figures																	
Finalized as																	

Western Cape: Oudtshoorn(WC045) - Investment Monitoring for 3rd Quarter ended 31 March 2021

Muni Investment Investment	Start	Planned	Investment Term Term	Commission Commission		Capital			Investment	Type of	Timing of Interest	Interest	Interest Accrued	Balance at Begin	Partial/Premature Withdrawal	Investment Top Up	Balance at End
No Ref No 03/788101934		End Date	Number Unit	Paid Recipient	Committed	Guarante	e Investment Type	Investment Group	Institution	Interest	Payment	per Annum	this Qrt	of Qrt	this Qrt	this Qrt	of Qrt
1 4/29 1400-171058-	7/1/2016	7/2/2016	1 Days	.00 0	Not Committed	N	Deposits - Bank	Banks	NEDBANK	Fixed	Monthly	4.20	938	111 554			112 492
3 501 1400-171058-	4/12/2018	4/13/2018	1 Days	.00 0	Not Committed	Ν	Deposits - Bank	Banks	Standard Bank	Fixed	Monthly	6.45	65 549	7 913 604			7 979 153
5 500 03/788100114	1/22/2019	1/23/2019	1 Days	.00 0	Not Committed	N	Deposits - Bank	Banks	Standard Bank	Fixed	Monthly	6.45	118 725	14 333 559			14 452 284
20 3/129 03/788100114	11/25/2019	11/26/2019	1 Days	.00 0	Not Committed	N	Deposits - Bank	Banks	NEDBANK	Fixed	Monthly	3.50					
43 3/131 03/788100114	5/8/2020	5/9/2020	1 Days	.00 0	Not Committed	N	Deposits - Bank	Banks	NEDBANK	Variable	Monthly	3.50	24 339	2 895 076			2 919 415
44 3/130 03/788100114	4/5/2020	4/6/2020	1 Days	.00 0	Not Committed	Ν	Deposits - Bank	Banks	NEDBANK	Fixed	Monthly	3.50	87 132	10 364 200			10 451 332
59 3/250 03/788100114	6/8/2020	6/9/2020	1 Days	.00 0	Not Committed	Ν	Deposits - Bank	Banks	NEDBANK	Variable	Monthly	3.75	61 664	7 334 840			7 396 504
60 3/251 03/788100114	6/8/2020	6/9/2020	1 Days	.00 0	Not Committed	N	Deposits - Bank	Banks	NEDBANK	Variable	Monthly	3.75	24 325	2 893 420			2 917 745
61 3/252 03/788100114	6/8/2020	6/9/2020	1 Days	.00 0	Not Committed	N	Deposits - Bank	Banks	NEDBANK	Variable	Monthly	3.75	6 613	786 557			793 170
62 3/253 03/788100114	1/21/2021	1/22/2021	1 Days	.00 0	Not Committed	Ν	Deposits - Bank	Banks	NEDBANK	Variable	Monthly	4.25				15 000 000	15 000 000
65 3/137 03/788100114	5/25/2020	5/26/2020	1 Days	.00 0	Not Committed	N	Deposits - Bank	Banks	NEDBANK	Variable	Monthly	3.50	105 095	12 500 913			12 606 008
66 3/175 03/788100114	5/25/2020	5/26/2020	1 Days	.00 0	Not Committed	N	Deposits - Bank	Banks	NEDBANK	Variable	Monthly	3.50	40 855	4 859 608			4 900 463
67 3/176 288835379-	6/2/2020	6/3/2020	1 Days	.00 0	Not Committed	N	Deposits - Bank	Banks	NEDBANK	Variable	Monthly	3.50					
71 005 288835379-	4/20/2020	4/21/2020	1 Days	.00 0	Not Committed	N	Deposits - Bank	Banks	Standard Bank	Variable	Monthly	4.20	45 166	5 218 568			5 263 734
72 008 288835379-	5/5/2020	5/6/2020	1 Days	.00 0	Not Committed	N	Deposits - Bank	Banks	Standard Bank	Variable	Monthly	4.20	24 220	2 798 371			2 822 591
73 010 288835379-	5/5/2020	5/6/2020	1 Days	.00 0	Not Committed	N	Deposits - Bank	Banks	Standard Bank	Variable	Monthly	4.20	90 188	10 420 525			10 510 713
74 015 288835379-	7/23/2020	7/24/2020	1 Days	.00 0	Not Committed	N	Deposits - Bank	Banks	Standard Bank	Variable	Monthly	3.75	144 350	16 678 449			16 822 799
75 040 288835379-	12/2/2020	12/3/2020	1 Days	.00 0	Not Committed	N	Deposits - Bank	Banks	Standard Bank	Variable	Monthly	3.90	63 842	7 327 796	-7 391 638		
76 040 288835379-	1/3/2021	1/4/2021	1 Days	.00 0	Not Committed	N	Deposits - Bank	Banks	Standard Bank	Variable	Monthly	3.90				7 391 638	7 391 638
77 019 Figures	3/30/2020	3/31/2020	1 Days	.00 0	Not Committed	N	Deposits - Bank	Banks	Standard Bank	Variable	Monthly	5.20	19 378	2 238 897			2 258 275

Western Cape: Garden Route(DC4) - Investment Monitoring for 3rd Quarter ended 31 March 2021

h	Muni vestment Investment No Ref No	Start Date	Planned End Date	Investment Term Term Number Unit	Commission Commission Paid Recipient		Capital Guarantee Investment Type	Investment Group	Investment Institution	Type of Interest	Timing of Interest Payment	Interest Rate per Annum	Interest Accrued this Qrt	Balance at Begin of Qrt	Partial/Premature Withdrawal this Qrt	Investment Top Up this Qrt	Balance at End of Qrt
	1 Standard Bank	k 7/3/202	6/29/2021	12 Months	.00 0	Not Committed	Y Deposits - Bank	Banks	Standard Bank	Fixed	Semi-annually	5.00	1 236 301	25 000 000			26 236 301
	2 ABSA	7/3/202		12 Months	.00 0	Not Committed	Y Deposits - Bank	Banks	ABSA	Fixed	Semi-annually	4.70	1 162 123	25 000 000			26 162 123
	3 Nedbank	7/3/202		12 Months	00.	Not Committed	Y Deposits - Bank	Banks	NEDBANK	Fixed	Semi-annually	5.02	1 241 247	25 000 000			26 241 247
	4 ABSA		5/20/2021	3 Months	00.0	Not Committed	Y Deposits - Bank	Banks	ABSA	Fixed	Annually	4.16	63 027	7 000 000			7 063 027
											,						
	5 Standard Bank	k 3/2/202	5/20/2021	3 Months	.00 0	Not Committed	Y Deposits - Bank	Banks	Standard Bank	Fixed	Annually	4.15	62 875	7 000 000			7 062 875
	6 Nedbank	3/2/202	5/20/2021	3 Months	.00 0	Not Committed	Y Deposits - Bank	Banks	NEDBANK	Fixed	Annually	4.11	62 315	7 000 000			7 062 315
	7 ABSA	3/2/202	4/21/2021	2 Months	.00 0	Not Committed	Y Deposits - Bank	Banks	ABSA	Fixed	Quarterly	4.08	44 712	8 000 000			8 044 712
	8 Standard Bank			2 Months	00.	Not Committed		Banks	Standard Bank	Fixed	Quarterly	4.08	44 658	8 000 000			8 044 658
	9 Nedbank	3/2/202	4/21/2021	2 Months	00.	Not Committed	Y Deposits - Bank	Banks	NEDBANK	Fixed	Quarterly	4.03	44 208	8 000 000			8 044 208
	10 Standard Bank	k 3/11/202	4/22/2021	1 Months	.00 0	Not Committed	Y Deposits - Bank	Banks	Standard Bank	Fixed	Monthly	4.10	47 178	10 000 000			10 047 178
	11 ABSA	3/11/202		1 Months	.00 0	Not Committed	Y Deposits - Bank	Banks	ABSA	Fixed	Monthly	4.09	47 063	10 000 000			10 047 063
	12 Nedbank	3/11/202		1 Months	00.0			Banks	NEDBANK			4.09	46 304				10 047 083
	12 Nedbark	3/11/202	4/22/2021	1 Montens	1 00.	Not Committed	Y Deposits - Bank	Danks	NEUDANN	Fixed	Monthly	4.02	40 304	10 000 000			10 046 304
	13 Standard Bank	k 3/17/202	4/22/2021	1 Months	.00 0	Not Committed	Y Deposits - Bank	Banks	Standard Bank	Fixed	Monthly	4.10	40 438	10 000 000			10 040 438
	14 Nedbank	3/17/202		1 Months	00.0	Not Committed	Y Deposits - Bank	Banks	NEDBANK	Fixed	Monthly	4.03	39 758	10 000 000			10 039 758
	15 ABSA	3/17/202		1 Months	.00 0	Not Committed	Y Deposits - Bank	Banks	ABSA	Fixed	Monthly	4.00	39 452	10 000 000			10 039 452
Ek	ures	0/11/202		1 montais	.00 1	Not Committed	- Deposito - Dank	Dumb	76007	1000	monany	4.00	00 402	10 000 000			10 000 402

Figures Finalised as

at 2021/05/05

2021/05/05

Western Cape: Beaufort West(WC053) - Investment Monitoring for 3rd Quarter ended 31 March 2021

	Planned End Date	Investment Term Term Number Unit	Commission Commission Paid Recipient	Capital Committed Guarant	ee Investment Type	Investment Group	Investment	Type of Interest	Timing of Interest Payment	Interest Rate per Annum	Interest Accrued this Qrt	Balance at Begin of Qrt	Partial/Premature Withdrawal this Qrt	Investment Top Up this Qrt	Balance at End of Qrt
1400-190519- 1 500 1/1/2021		3 Months	.00 0	Legally Committed Y	Deposits - Bank	Banks	Other	Variable	Monthly	3.25	321	39 874		uno der	40 195
2 91-1894-9981 1/1/2021		3 Months	0 00.	Legally Committed Y	Deposits - Bank	Banks	ABSA	Variable	Monthly	2.75	304	56 022			56 326
3 91-2706-6069 1/1/2021		3 Months	.00 0	Legally Committed Y	Deposits - Bank	Banks	ABSA	Variable	Monthly	2.75	4	3 090			3 094
4 91-1227-1607 1/1/2021		3 Months 3 Months	.00 0	Legally Committed Y	Deposits - Bank	Banks Banks	ABSA	Variable	Monthly Monthly	2.75 2.75	2 2 228	1 674 391 903			1 676 394 131
5 91-0577-8303 1/1/2021 6 91-0019-9073 1/1/2021		3 Months 3 Months	0 00.	Legally Committed Y Legally Committed Y	Deposits - Bank Deposits - Bank	Banks	ABSA	Variable Variable	Monthly	2.75	2 228	391 903			394 131 31 287
7 93-1184-0160 1/1/2021	3/31/2021	3 Months	.00 0	Legally Committed Y	Deposits - Bank	Banks	ABSA	Variable	Monthly	2.75	144	26 584			26 728
03/788110200 8 4/000002 1/1/2021 03/788110503	3/31/2021	3 Months	.00 0	Legally Committed Y	Deposits - Bank	Banks	NEDBANK	Variable	Monthly	3.40		8 665			8 665
9 8/000003 1/1/2021 03/788110233	3/31/2021	3 Months	.00 00.	Legally Committed Y	Deposits - Bank	Banks	NEDBANK	Variable	Monthly	3.40	44	8 067			8 111
10 0/000002 1/1/2021 03/788110556	3/31/2021	3 Months	.00 0	Legally Committed Y	Deposits - Bank	Banks	NEDBANK	Variable	Monthly	3.40	35	6 377			6 412
11 9/000001 1/1/2021 03/788111317	3/31/2021	3 Months	.00 0	Legally Committed Y	Deposits - Bank	Banks	NEDBANK	Variable	Monthly	3.40	42	7 597			7 639
	3/31/2021	3 Months	.00 00.	Legally Committed Y	Deposits - Bank	Banks	NEDBANK	Variable	Monthly	3.40	28	4 998			5 026
	3/31/2021	3 Months	.00 00.	Legally Committed Y	Deposits - Bank	Banks	NEDBANK	Variable	Monthly	3.40	14	2 561			2 575
	3/31/2021	3 Months	.00 00.	Legally Committed Y	Deposits - Bank	Banks	NEDBANK	Variable	Monthly	3.40	13	2 481			2 494
	3/31/2021	3 Months	.00 0	Legally Committed Y	Deposits - Bank	Banks	NEDBANK	Variable	Monthly	3.40	41	7 364			7 405
	3/31/2021	3 Months	.00 0	Legally Committed Y	Deposits - Bank	Banks	NEDBANK	Variable	Monthly	3.40	7	1 379			1 386
17 2/000001 1/1/2021 03/788113074	3/31/2021	3 Months	.00 0	Legally Committed Y	Deposits - Bank	Banks	NEDBANK	Variable	Monthly	3.40	59	10 648			10 707
	3/31/2021	3 Months	.00 0	Legally Committed Y	Deposits - Bank	Banks	NEDBANK	Variable	Monthly	3.40		2			2
	3/31/2021	3 Months	.00 00.	Legally Committed Y	Deposits - Bank	Banks	NEDBANK	Variable	Monthly	3.40	15	2 622			2 637
	3/31/2021	3 Months	.00 0	Legally Committed Y	Deposits - Bank	Banks	NEDBANK	Variable	Monthly	3.40	56	10 239			10 295
	3/31/2021	3 Months	.00 00.	Legally Committed Y	Deposits - Bank	Banks	NEDBANK	Variable	Monthly	3.40	20	3 681			3 701
	3/31/2021	3 Months	.00 00.	Legally Committed Y	Deposits - Bank	Banks	NEDBANK	Variable	Monthly	3.40	14	2 412			2 426
	3/31/2021	3 Months	.00 00.	Legally Committed Y	Deposits - Bank	Banks	NEDBANK	Variable	Monthly	3.40	42	7 662			7 704
	3/31/2021	3 Months	.00 00.	Legally Committed Y	Deposits - Bank	Banks	NEDBANK	Variable	Monthly	3.40	42	7 657			7 699
	3/31/2021	3 Months	.00 00.	Legally Committed Y	Deposits - Bank	Banks	NEDBANK	Variable	Monthly	3.40	8	1 743			1 751
	3/31/2021	3 Months	.00 0	Legally Committed Y	Deposits - Bank	Banks	NEDBANK	Variable	Monthly	3.40	45	8 142			8 187
27 8/000001 1/1/2021 03/788114022	3/31/2021	3 Months	.00 00.	Legally Committed Y	Deposits - Bank	Banks	NEDBANK	Variable	Monthly	3.40	58	10 555			10 613
28 4/000001 1/1/2021 03/788114261	3/31/2021	3 Months	.00 00.	Legally Committed Y	Deposits - Bank	Banks	NEDBANK	Variable	Monthly	3.40	52	9 479			9 531
	3/31/2021	3 Months	.00 00.	Legally Committed Y	Deposits - Bank	Banks	NEDBANK	Variable	Monthly	3.40	43	7 740			7 783
30 1/000001 1/1/2021 03/788114688	3/31/2021	3 Months	0 00.	Legally Committed Y	Deposits - Bank	Banks	NEDBANK	Variable	Monthly	3.40	12	2 267			2 279
	3/31/2021	3 Months	.00 0	Legally Committed Y	Deposits - Bank	Banks	NEDBANK	Variable	Monthly	3.40	43	7 809			7 852
	3/31/2021	3 Months	.00 00.	Legally Committed Y	Deposits - Bank	Banks	Standard Bank	Variable	Monthly	3.50		7 571			7 571
	3/31/2021	3 Months	0 00.	Legally Committed Y	Deposits - Bank	Banks	Standard Bank	Variable	Monthly	3.50		15			15
34 034 1/1/2021 088694984-	3/31/2021	3 Months	.00 0	Legally Committed Y	Deposits - Bank	Banks	Standard Bank	Variable	Monthly	3.50	13	9 426			9 439
35 036 1/1/2021 088694984-	3/31/2021	3 Months	.00 0	Legally Committed Y	Deposits - Bank	Banks	Standard Bank	Variable	Monthly	3.50	12	8 604			8 616
	3/31/2021	3 Months	.00 0	Legally Committed Y	Deposits - Bank	Banks	Standard Bank	Variable	Monthly	3.50		413			413
	3/31/2021	3 Months	.00 0	Legally Committed Y	Deposits - Bank	Banks	Standard Bank	Variable	Monthly	3.50		8			8
	3/31/2021	3 Months	.00 0	Legally Committed Y	Deposits - Bank	Banks	Standard Bank	Variable	Monthly	3.50	3	2 204			2 207
	3/31/2021	3 Months	.00 0	Legally Committed Y	Deposits - Bank	Banks	Standard Bank	Variable	Monthly	3.50	11	7 886			7 897
	3/31/2021	3 Months	.00 0	Legally Committed Y	Deposits - Bank	Banks	Standard Bank	Variable	Monthly	3.50	36	26 620			26 656
	3/31/2021	3 Months	.00 0	Legally Committed Y	Deposits - Bank	Banks	Standard Bank	Variable	Monthly	3.50	25 132	2 722 102		8 903 000	11 650 234